






IN CHINESE MAINLAND









# CONTENTS



#### FORWARD-LOOKING STATEMENTS

This report may contain, in addition to historical information, forward-looking statements. These forward-looking statements are based on SMIC's current assumptions, expectations, beliefs, plans, objectives and projections about future events or performance. SMIC uses words including but not limited to "believe", "anticipate", "intend", "estimate", "expect", "project", "target", "going forward", "continue", "ought to", "may", "seek", "should", "plan", "could", "vision", "goal", "aim", "aspire", "objective", "schedule", "outlook" and other similar expressions to identify forward looking statements. These forward-looking statements are estimates made by SMIC's senior management based on their best judgment and involve significant risks, both known and unknown, uncertainties and other factors that may cause SMIC's actual performance, financial condition or results of operations to be materially different from those suggested by the forward-looking statements including, among others, risks associated with cyclicality and market conditions in the semiconductor industry, intense competition in the semiconductor industry, timely wafer acceptance by SMIC's customers, timely introduction of new technologies, SMIC's ability to ramp new products into volume, supply and demand for semiconductor foundry services, shortages in equipment, parts, raw materials, software and service supports, orders or judgments from pending litigation, common intellectual property litigation in the semiconductor industry, macro-economic conditions, fluctuations in currency exchange rates and the risk of geopolitics.

**BEING** 

# TRUSTWORTHY RELIABLE

FOR OUR CUSTOMERS



#### **SECTION 1 • DEFINITIONS**

In this report, unless the context requires otherwise, the following expressions shall have meanings as follows:

Definitions of common terms

the Company, Company or SMIC	for	Semiconductor Manufacturing International Corporation
the Group or We	for	the Company and its subsidiaries
SMIC Shanghai	for	Semiconductor Manufacturing International (Shanghai) Corporation
SMIC Beijing	for	Semiconductor Manufacturing International (Beijing) Corporation
SMIC Tianjin	for	Semiconductor Manufacturing International (Tianjin) Corporation
SMIC Shenzhen	for	Semiconductor Manufacturing International (Shenzhen) Corporation
SMNC	for	Semiconductor Manufacturing North China (Beijing) Corporation
SMSC	for	Semiconductor Manufacturing South China Corporation
SMBC	for	Semiconductor Manufacturing Beijing Corporation
SMOC	for	Semiconductor Manufacturing Oriental Corporation
SMTC	for	Semiconductor Manufacturing Tianjin-Xiqing Corporation
CICT	for	China Information and Communication Technology Group Co., Ltd.
Datang Holdings	for	Datang Telecom Technology & Industry Holdings Co., Ltd.
Datang HK	for	Datang Holdings (Hongkong) Investment Company Limited
China IC Fund	for	China Integrated Circuit Industry Investment Fund Co., Ltd.
China IC Fund II	for	China Integrated Circuit Industry Investment Fund (Phase II) Co., Ltd.
Xinxin HK	for	Xinxin (Hongkong) Capital Co., Ltd.
2024 AGM	for	the Company's annual general meeting held on June 28, 2024
Board	for	the board of directors of the Company
Director(s)	for	the director(s) of the Company
CSRC	for	China Securities Regulatory Commission
HKSE or Hong Kong Stock Exchange	for	The Stock Exchange of Hong Kong Limited
SSE	for	The Shanghai Stock Exchange
SSE STAR Market	for	Shanghai Stock Exchange Science and Technology Innovation Board
Hong Kong Listing Rules	for	the Rules Governing the Listing of Securities on The Stock Exchange of Hong Kong Limited, as amended from time to time
SSE STAR Market Listing Rules	for	the Rules Governing the Listing of Securities on the SSE STAR Market, as amended from time to time
IFRS(s)	for	the International Financial Reporting Standard(s) as issued by the International Accounting Standards Board
CAS(s)	for	the China Accounting Standard(s) for Business Enterprises as issued by the PRC Ministry of Finance
Ordinary Share(s)	for	the ordinary share(s) of US\$0.004 each in the share capital of the Company
A Share(s)	for	the Ordinary Share(s) issued by the Company on the SSE STAR Market
Hong Kong Share(s)	for	the Ordinary Share(s) issued by the Company on the Hong Kong Stock Exchange
Reporting period, this period or this year	for	period from January 1, 2024 to December 31, 2024
Corresponding period, previous period or last year	l for	period from January 1, 2023 to December 31, 2023

All references in this report to silicon wafer quantities are to standard logic 8-inch equivalent wafers, unless otherwise specified. The number of standard logic 8-inch equivalent wafers is equal to the number of standard logic 12-inch wafers multiplied by 2.25.

The financial information in this report has been prepared in accordance with the provisions under the IFRSs.

# SHAREHOLDERS



#### **SECTION 2 • LETTER TO SHAREHOLDERS**

Dear shareholders and investors,

The year 2024 was a pivotal year for SMIC to achieve new breakthroughs in driving high-quality development and overcoming challenges. Confronted with the severe and complex international geopolitical environment, macroeconomic situation and profoundly changing industry landscape, the Company has actively undertaken the original mission of "strengthening, refining and scaling up the Company to compete globally as a key player in the industry". Guided by the development blueprint of "one SMIC, global operations", the Company has scientifically planned the development path and deeply advanced the reform and innovation. The Company's efforts have yielded steady progress and enhanced quality for various work. The full year revenue increased by 27% year-over-year to \$8.03 billion, hit a record high. Gross margin was 18%, and capacity utilization rate was 85.6%. By the end of 2024, the Company's total assets were \$49.2 billion, and the monthly capacity reached 948 thousand standard logic 8-inch equivalent wafers. The achievements the Company have made would not have been possible without the care, support, and assistance from our shareholders, investors, and the community. Here, on behalf of the Company's board of directors and management, I would like to extend our most heartfelt gratitude and sincerest respect to all the friends who have cared for and supported the development of SMIC over the years.

Adhering to innovation-driven strategies, the Company continuously enhances the core competitive capabilities. The Company has always aimed to improve the core competitive capabilities through benchmarking the world-class enterprises. As a result, multiple operational indicators reached record highs, utilization rate achieved an industry-leading level, process and platform development steadily expanded, technology iteration and product upgrade solidly advanced. The rapid involvement capabilities for various end applications significantly improved, and customer satisfaction as well as the market influence continued to grow. Adhering to open collaboration, the Company continuously expands the industry chain eco-system. Anchored "customercentricity and value creation for customer" in the starting point and ultimate objective, the Company has deepened strategic partnerships with industry leaders in consumer electronics, automotive, IoT, industrial control, Al, and other sectors, while strengthening industry-academia-research collaboration with top-tier universities and research institutes globally. Along with conducting more forward-looking R&D projects, the Company has achieved significant strides in process innovation and platform development, and accelerated the establishments of SMIC-featured industry chain, eco-system chain, and innovation chain. Adhering to a people-centric approach, the Company comprehensively advances the green and sustainable development. Guided by our mission of "creating value for customers, delivering returns to shareholders, providing a platform for employees and contributing to society", the Company has forged a community of shared benefits, a community of career aspirations and a community of shared future among the Company, employees and society. The Company has actively fulfilled the responsibilities in emission and carbon reduction, and constructed green factories. Through sustained initiatives like the "SMIC Liver Transplant Program for Children" and other philanthropic projects, the Company has cultivated a corporate culture with humanistic warmth.

The year 2025 signifies a transformative year for the Company as it comprehensively deepens reforms and drives high-quality development. Confronted with both challenges and opportunities, the Company will adhere to the overarching principle of seeking progress while maintaining stability, ground itself in the new development stage, implement the new development philosophy, and integrate into the new development paradigm. The Company will further balance development and security, scientifically plan development strategy, cultivate and advance new quality productive forces, and collaborate with broad base of customers and partners to contribute "SMIC Power" to the innovative development of the global integrated circuit industry!

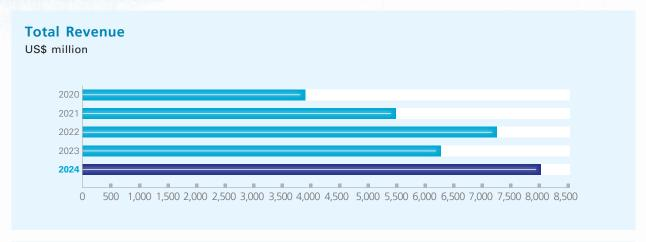
Chairman

Shanghai, PRC March 27, 2025

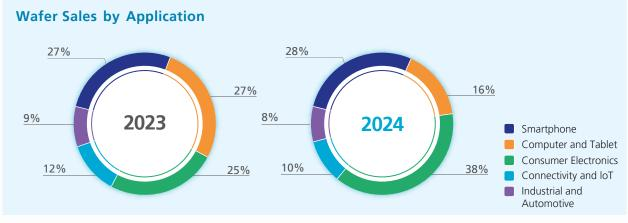
# STRIVING FOR RETURNS

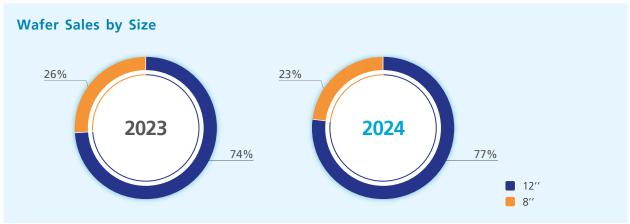
FOR OUR SHAREHOLDERS











#### BASIC CORPORATE INFORMATION I.

Name of the Company in Chinese 中芯國際集成電路製造有限公司

Chinese abbreviation

Name of the Company in English Semiconductor Manufacturing International Corporation

**SMIC** English abbreviation

Legal representative of the Company<sup>(Note)</sup> Liu Xunfeng

Authorized Representatives under Hong Kong

Listing Rules

Board Secretary/Company Secretary Guo Guangli

Cricket Square, Hutchins Drive, P.O. Box 2681, Grand Cayman, Registered address of the Company

KY1-1111 Cayman Islands

Liu Xunfeng, Guo Guangli

Office address of the Company 18 Zhangjiang Road, Pudong New Area, Shanghai, PRC

201203

Place of business in Hong Kong 29th Floor, Exchange Square One, 8 Connaught Place, Central,

Hong Kong

Postal code of the office address of the

Company

Website address https://www.smics.com/

E-mail ir@smics.com

Computershare Hong Kong Investor Services Limited, 17M Floor, Hopewell Centre, 183 Queen's Road East, Wan Chai, Hong Kong Hong Kong Share registrar

Shanghai Branch of China Securities Depository and Clearing Corporation Limited ("China Clearing") Custodian of A Shares

Note: The Company is registered in the Cayman Islands, which does not have the concept of a legal representative, and the Chairman of the Company is Liu Xunfeng.

#### CONTACT PERSONS AND CONTACT METHODS Ш.

	Board Secretary (Domestic Representative for Information Disclosure)	Securities Affairs Representative
Name Contact address	Guo Guangli 18 Zhangjiang Road, Pudong New	Wen Jiehan
Contact address	Area, Shanghai, PRC	18 Zhangjiang Road, Pudong New Area, Shanghai, PRC
Telephone E-mail	021-20812800 ir@smics.com	021-20812800 ir@smics.com
L-IIIaii	ii 🛎 siiii cs. coiii	II @ SITIICS.COTTI

#### III. INFORMATION DISCLOSURE AND PLACE AVAILABLE FOR INSPECTION

Names and websites of the media selected by the Company for information disclosure

Shanghai Securities News (www.cnstock.com), China Securities Journal (www.cs.com.cn), Securities Times (www.stcn.com) and Securities Daily (www.zqrb.cn)

Website of the Shanghai Stock Exchange for publishing the annual report of the Company

https://www.sse.com.cn

Website of the Hong Kong Stock Exchange for publishing the annual report of the Company

https://www.hkexnews.hk

Place available for inspection of the annual report of the Company

Board Affairs Office, 18 Zhangjiang Road, Pudong New Area, Shanghai, PRC

#### IV. INFORMATION ON THE COMPANY'S SHARES

Class of shares	Stock exchange and board on which shares are listed	Stock abbreviation	Stock code
A Shares	SSE STAR Market	中芯國際	688981
Hong Kong Shares	Main Board of the Hong Kong Stock Exchange	SMIC	00981

#### V. OTHER RELEVANT INFORMATION

Auditor engaged by the Company (domestic)

Office address

Office address

Name

Office address

Name of signing accountants

Auditor engaged by the Company (overseas)

Auditor engaged by the Company (overseas)

Auditor engaged by the Company (overseas)

Name

Office address

Name

Ernst & Young Tower, Oriental Plaza, 1 East Chang An Avenue, Dongcheng District, Beijing, China

Meng Dong, Gu Fan

Ernst & Young Certificated Public Accountant and Registered Public Interest Entity Auditor

Office address

27/F, One Taikoo Place, 979 King's Road, Quarry Bay, Hong Kong

Name of signing accountant

Ng Cheung

# VI. PRINCIPAL ACCOUNTING DATA AND FINANCIAL INDICATORS FOR THE LAST THREE YEARS

#### (I) PRINCIPAL ACCOUNTING DATA

in USD'000

#### Year ended December 31,

	2024	2023	2024 as compared with 2023 (%)	2022
Revenue	8,029,921	6,321,560	27.0	7,273,284
Profit for the year attributable to owners of the Company Profit for the year attributable to owners of the	492,748	902,526	-45.4	1,817,942
Profit for the year attributable to owners of the Company, net of non-recurring profit or loss Net cash generated from operating activities Earnings before interest, tax, depreciation and amortisation ("EBITDA")	368,930 3,175,555	465,963 3,358,294	-20.8 -5.4	1,525,696 5,347,916
amortisation ("EBITDA")	4,379,732	4,064,164	7.8	4,611,048

#### As of December 31,

	2024	2023	2024 as compared with 2023 (%)	2022
Equity attributable to owners of the Company Total assets	20,613,809	20,116,102	2.5	19,149,976
	49,161,248	47,787,312	2.9	43,807,784

#### (II) PRINCIPAL FINANCIAL INDICATORS

#### Year ended December 31,

	2024	2023	2024 as compared with 2023 (%)	2022
Gross margin	18.0%	19.3%	Decreased by 1.3	38.0%
Net margin	9.1%	17.8%	percentage points Decreased by 8.7 percentage points	30.2%
EBITDA margin	54.5%	64.3%	Decreased by 9.8 percentage points	63.4%
Basic earnings per share Diluted earnings per share Basic earnings per share, net of non-recurring profit or loss	\$0.06 \$0.06 \$0.05	\$0.11 \$0.11 \$0.06	-45.5 -45.5 -45.5 -16.7	\$0.23 \$0.23 \$0.19
Weighted average return on equity <sup>(1)</sup>	2.4%	4.6%	Decreased by 2.2 percentage points	10.0%
Weighted average return on equity, net of non-recurring profit or loss <sup>(2)</sup>	1.8%	2.4%	Decreased by 0.6 percentage point	8.4%
Percentage of research and development ("R&D") costs to revenue	9.5%	11.2%	Decreased by 1.7 percentage points	10.1%

#### Notes:

- (1) Weighted average return on equity = profit for the year attributable to owners of the Company/weighted average equity attributable to owners of the Company
- (2) Weighted average return on equity, net of non-recurring profit or loss = profit for the year attributable to owners of the Company, net of non-recurring profit or loss/weighted average equity attributable to owners of the Company

Profit for the year attributable to owners of the Company, basic earnings per share, diluted earnings per share for this year decreased, primarily due to the decrease of investment income and financial income.

# VII. DISCREPANCIES IN ACCOUNTING DATA BETWEEN DIFFERENT ACCOUNTING STANDARDS

### (I) DISCREPANCIES IN PROFIT AND EQUITY ATTRIBUTABLE TO OWNERS OF THE COMPANY IN THE FINANCIAL REPORT DISCLOSED UNDER IFRS AND UNDER CASS

Profit attributable to

in USD'000

Equity attributable to

	owners of the Company				
	Year ended 12/31/24	Year ended 12/31/23	12/31/24	12/31/23	
Prepared in accordance with CASs Adjustments to items and amounts prepared in accordance with IFRSs: Equity interest in associates being passively diluted and the reversal of passive dilution due to the disposal of	517,851	685,559	20,613,809	20,116,102	
equity interests in associates <sup>(Note)</sup> Prepared in accordance with IFRSs	(25,103) 492,748	216,967 902,526	20,613,809	20,116,102	

Note: Under the CASs, the impact arising from passive dilution of investments in associates and joint ventures shall adjust the carrying amount of the long-term investment, and be recognised in capital reserve. When the equity method accounting for the remaining equity is terminated, all of this capital reserve shall be transferred to the profit or loss in the current period. Under the IFRSs, the impact arising from passive dilution of investments in associates and joint ventures shall adjust the carrying amount of the long-term investment, and be recognised in profit or loss in the current period.

#### VIII. PRINCIPAL FINANCIAL DATA FOR THE YEAR OF 2024 BY QUARTER

in USD'000

	First Quarter (From January to March)	Second Quarter (From April to June)	Third Quarter (From July to September)	Fourth Quarter (From October to December)
Revenue	1,750,176	1,901,276	2,171,188	2,207,281
Profit attributable to owners of the Company Profit attributable to owners of the Company, net of non-	71,792	164,569	148,800	107,587
recurring profit or loss	87,662	93,678	127,678	59,912
Net cash generated from operating activities	470,022	19,275	1,236,416	1,449,842

#### IX. NON-RECURRING PROFIT OR LOSS ITEMS AND AMOUNTS

in USD'000

#### Year ended December 31,

	2024	2023	2022
Gain/(loss) on disposal of property, plant and equipment and assets classified as held-for-sale Government funding	18,414 187,686	(177) 236,425	45,774 188,610
Net gain arising from items measured at fair value through profit or loss ("FVPL")  One-off adjustments to the profit or loss under the requirements	2,090	51,265	12,257
of tax, accounting and other laws and regulations Other non-recurring profit or loss items	136,405	270,998	9,524 92,355
Effects on income tax Impact on non-controlling interests (after tax)	344,595 (150,261) (70,516)	558,511 (54,162) (67,786)	348,520 (8,696) (47,578)
Total	123,818	436,563	292,246

in USD'000

#### Year ended December 31,

Other non-recurring profit or loss items	2024
Share of net gain arising from items measured at FVPL of associates and a joint venture and gain on disposal of an associate Equity interest in associates being passively diluted Others	132,634 4,698 (927)

#### X. EBITDA

in USD'000

#### Year ended December 31,

	2024	2023
Profit for the year Finance costs Depreciation and amortisation Income tax expense	729,993 297,111 3,223,063 129,565	1,124,935 209,424 2,667,291 62,514
EBITDA EBITDA margin	4,379,732 54.5%	4,064,164 64.3%

#### Notes:

- (1) EBITDA margin is calculated by dividing EBITDA by revenue.
- (2) EBITDA and EBITDA margin are non-IFRS measurement items and may not be comparable to similar measurement items reported by other companies.
- (3) EBITDA and EBITDA margin exclude the effects of different capital structures, depreciation policies, and tax burdens, providing readers with information on the Company's core profitability and cash flow status.

The increase in EBITDA was mainly due to the increase in wafer shipment and the product mix change during this year. The decrease of EBITDA margin was mainly due to EBITDA growth rate for this year lower than revenue growth rate.

#### XI. ITEMS MEASURED AT FAIR VALUE

in USD'000

#### As of December 31,

	2024	2023	Change in the reporting period	Impact on profit for the reporting period
Investments in equity securities Structural deposits and	138,086	197,830	(59,744)	(7,537)
monetary funds Derivative financial	561,544	498,768	62,776	9,627
instruments – net liabilities	(69,387)	(69,804)	417	_
Total	630,243	626,794	3,449	2,090

#### XII. BUSINESS PERFORMANCE HIGHLIGHTS FOR THE PREVIOUS FIVE YEARS

#### (I) PROFIT OR LOSS DATA

in USD'000

Voor	hahna	December	21
rear	enaea	December	. S. I.

	2024	2023	2022	2021	2020
Revenue	8,029,921	6,321,560	7,273,284	5,443,112	3,906,975
Cost of sales	(6,581,953)	(5,103,816)	(4,511,636)	(3,767,342)	(2,986,062)
Gross profit Research and development expenses Selling and marketing expenses General and administration expenses Impairment losses on financial assets, net Other operating income	1,447,968	1,217,744	2,761,648	1,675,770	920,913
	(765,279)	(707,275)	(733,096)	(638,842)	(677,413)
	(39,847)	(36,162)	(33,834)	(27,642)	(29,466)
	(580,041)	(482,262)	(493,730)	(275,703)	(266,376)
	(107)	1,255	(605)	997	(199)
	411,206	364,447	335,296	657,982	364,487
Profit from operations Interest income Finance costs Foreign exchange gain Other gains, net Share of profit of associates and a joint venture	473,900 546,061 (297,111) 11,261 96,837 28,610	357,747 736,591 (209,424) 11,155 262,591 28,789	1,835,679 349,135 (125,582) 6,586 26,763	1,392,562 223,035 (110,143) 1,407 80,785	311,946 170,794 (73,234) 89,818 50,741
Profit before tax	859,558	1,187,449	2,214,105	1,840,324	737,408
Income tax expense	(129,565)	(62,514)	(16,023)	(65,166)	(68,310)
Profit for the year	729,993	1,124,935	2,198,082	1,775,158	669,098
Profit/(loss) for the year attributable to:	492,748	902,526	1,817,942	1,701,803	715,550
Owners of the Company	237,245	222,409	380,140	73,355	(46,452)
Non-controlling interests	729,993	1,124,935	2,198,082	1,775,158	669,098

#### Year ended December 31,

	2024	2023	2022	2021	2020
<b>Earnings per share</b> Basic Diluted Shares issued and outstanding (share)	\$0.06 \$0.06 7,976,149,966	\$0.11 \$0.11 7,946,555,760	\$0.23 \$0.23 7,912,664,696	\$0.22 \$0.21 7,903,856,555	\$0.11 \$0.11 7,703,507,527
<b>Financial ratio</b> Gross margin Net margin	18.0% 9.1%	19.3% 17.8%	38.0% 30.2%	30.8% 32.6%	23.6% 17.1%
Operating data Wafers shipped (in piece)	8,020,798	5,866,683	7,098,458	6,747,190	5,698,624

#### (II) MAJOR FINANCIAL POSITION DATA

in USD'000

#### As of December 31,

	2024	2023	2022	2021	2020
Total assets	49,161,248	47,787,312	43,807,784	36,110,941	31,320,575
Property, plant and equipment Financial assets at amortised cost	28,092,037 7.954.060	23,944,961 9,840,224	18,855,532 10,676,151	14,260,783 7,564,091	12,138,021 4,445,238
Cash and cash equivalents	6,364,189	6,215,058	6,932,587	8,581,746	9,826,537
Total liabilities	17,291,590 10.964.459	16,941,696	14,846,363	10,672,798	9,638,837
Borrowings Trade and other payables	3.280.365	9,550,931 3,727,922	7,986,522 3.217.001	5,726,987 1.830.415	5,290,833 1,648,556
Total equity	31,869,658	30,845,616	28,961,421	25,438,143	21,681,738
Non-controlling interests	11,255,849	10,729,514	9,811,445	8,288,479	6,507,144

#### (III) MAJOR CASH FLOW DATA

in USD'000

Vaar	andad	Docombor	21
Year	enaea	December	31.

	2024	2023	2022	2021	2020
Net cash generated from operating activities Profit for the year Depreciation and amortisation Net cash used in investing activities Acquisition of property, plant and	3,175,555 729,993 3,223,063 (4,518,437)	3,358,294 1,124,935 2,667,291 (6,207,572)	5,347,916 2,198,082 2,271,361 (10,391,505)	3,011,895 1,775,158 1,869,302 (6,655,435)	1,660,410 669,098 1,312,694 (7,071,383)
equipment	(7,664,215)	(7,630,407)	(6,172,106)	(4,120,275)	(5,274,686)
Net cash generated from financing activities	1,608,336	2,466,338	3,614,290	2,357,325	12,704,215
Net increase/(decrease) in cash and cash equivalents	265,454	(382,940)	(1,429,299)	(1,286,215)	7,293,242

#### I. DISCUSSION AND ANALYSIS ON BUSINESS

In 2024, the overall semiconductor market showed a recovery trend. Smartphones, personal computers and consumer electronics products are stabilizing and gradually rebounding, while demand in emerging markets like smart wearables and IoT devices continues to expand, serving as key drivers of growth for the semiconductor industry. In the medium to long term, the overall industry maintains its cyclicality and growth despite supply-demand imbalance in the short term. With the uptrend of demand driven by intelligence in the application fields of home appliance, education, scientific research, business, industry, transportation and medical, the market vitality is gradually recovering, the end market scale is improving, and main parts of the industry chain revive progressively.

During the reporting period, the Company actively implemented various innovative measures in the aspects of management improvement, team development, cost reduction and productivity exaltation, technology research, business development, etc., devoting all efforts to firm up every mission of the year. Under the overall macro cyclical upward environment, the Company seized the demand of the increasing indigenous manufacturing. Through rapid identifications on customers' market share of the incremental market segments, the Company proactively responded to the changes in customer needs, timely adjusted product portfolio, and paid more focus on technical innovations and process optimizations, provided customers with comprehensive platform support and design services. The Company further consolidated the short-term business foundation, while continued to broaden the medium-to long-term capacity layout and firmly capture long-term megatrend of the semiconductor industry.

During the reporting period, the Group recorded revenue of US\$8,029.9 million, representing a year-on-year increase of 27.0%. In particular, the wafer revenue amounted to US\$7,486.9 million, representing a year-on-year increase of 29.2%.

# II. PRINCIPAL BUSINESS, BUSINESS MODEL, INDUSTRY OVERVIEW AND R&D DURING THE REPORTING PERIOD

#### (I) PRINCIPAL BUSINESS, MAJOR PRODUCTS OR SERVICES

SMIC is one of the leading semiconductor foundries in the world and also the front runner in Chinese Mainland, with leading manufacturing capability, manufacturing scale and comprehensive services. SMIC Group provides semiconductor foundry and technology services to global customers on 8-inch and 12-inch wafers.

In addition to the IC foundry business, the Group is also committed to creating a platform-based ecological service model, providing customers with one-stop supporting services in design services, IP support, photomask manufacturing, etc., while promoting the collaborations of upstream and downstream of IC industry chain so as to provide a full range of integrated circuit solutions to our customers with the partners in all links of the industry chain.

#### (II) MAJOR BUSINESS MODEL

#### 1. Profit model

The Company is mainly engaged in IC foundry business based on multiple technology nodes and different technology platforms, as well as supporting services such as design services and IP support, photomask manufacturing, etc.

#### 2. R&D model

The Company has formed a complete and efficient innovation mechanism and a complete R&D process management system, equipped with professional R&D teams. The Company promoted the application platforms' development, further solidified its technical foundation and established its technical thresholds. The R&D procedures principally include seven stages, namely selection of project, feasibility assessment, project establishment, technology development, technology verification, product validation and production, each with strict review procedure, to ensure the successful conversion of R&D projects.

#### 3. Procurement model

The Company mainly purchases materials, parts, equipment, software and technical services for IC foundry services and supporting services from its suppliers. In order to improve productivity and enhance cost control, the Company has established a procurement management system. The Company has an established supplier management system and a relatively comprehensive security system for supply chain management. It has built mechanisms for supplier access, supplier assessment and evaluation, and supplier capability development and improvement. While maintaining long-term collaboration with its major suppliers, the Company continues to take into account the introduction and cultivation of new suppliers to strengthen the sustainability and safety of the supply chain.

#### 4. Production model

The Company plans production capacity based on the market demand and determines production schedule, the details of which are as follows:

- (1) Small-batch trial production: The customer designs the products according to the design rules provided by the Company. After completing the design, the Company conducts a small-batch trial production based on the customers' requirements for such product.
- (2) Risk production: The samples from the small-batch trial production are packaged, tested, and functionally verified. If they meet the market requirements, the product can enter into the risk production stage. The stage of risk production mainly includes product yield improvement, product process improvement and production capacity expansion.

(3) Mass production: After completing the risk production, and the above mentioned delivery indicators have met the standards, the product can enter into the mass production stage. In the mass production stage, the sales department confirms with customer on the purchase order quantity. The production-planning department arranges production based on customer order requirements, tracks production progress, and provides customers with production progress reports.

#### 5. Marketing and sales model

The Company adopts various marketing methods and actively expands customer base through multiple channels. After forming a cooperative relationship with customers, the Company will maintain direct communication channels with customers and formulate solutions to meet their needs.

Through market research, the Company actively contacts and visits target customers, recommends process and services linked to customer needs and launches a series of customer development activities. The Company also establishes cooperative relations with customers through collaborations with design service companies, IP suppliers, EDA companies, packaging and testing companies, industry associations and various IC industry promotion centers. The Company conducts promotional activities and acquires customers by hosting technical seminars and participating in various professional exhibitions, summits, and forums in the semiconductor industry. Some customers contact the Company for direct cooperation through public channels such as the Company's website and word-of-mouth communication. The Company's sales team executes orders with customers, and provides IC wafer foundry services and relevant supporting services to the customers according to the requirements of the order. Upon completion of manufacturing, the products will be delivered to customers or the downstream packaging and testing manufacturers designated by customers.

The Company has established the current foundry model based on the factors such as market supply and demand situation, upstream and downstream development, the Company's principal business, major products, core technologies, and its own development stage. During the reporting period, the aforementioned key factors of business model had no material changes.

#### (III) INDUSTRY OVERVIEW

#### Development stage, basic features and major technical thresholds of the industry

In 2024, the global semiconductor industry showed signs of recovery. The industrial chains have established moderate upward trend. Since the semiconductor industry is involved in wide range of application areas, the development of each market segment varied correspondently during the same period. In the area of global leading industries on intellectualization and high speed computing, the related leading application companies, as the major driving force to the incremental market scale, have kept capturing their fast-growing phase, steering the industries towards further explosive growth injected by the industry pursuits of excellence. Benefiting from the new round of intelligent terminal products' function upgrade and performance boosts, the new waves of device replacements on smartphone, personal computer, connectivity and IoT, consumer electronics and other products were encouraged by the moderate market where corresponding demand has shown a mild growth. In the automotive electronics market, as the EV market competition becomes increasingly fierce, the inventory digestion of automotive chips has gradually slowed down, and now the semiconductor demand for this field is entering a cyclical adjustment phase.

From the perspective of the semiconductor demand and wafer foundry business, the companies participating in industry chains of each market segment may have different development situations. Among which, the leading industry has rapid growth in logic IC demand with extremely high technical requirements on IC design, wafer foundry and varied package types. The industrial barrier has already been established. The area of smartphone, personal computer, connectivity and IoT, consumer electronics and other products have covered a wider range and relatively large number of semiconductor types. The market trend is in the progress of recovery, while the upstream and downstream supply-chain-players are still facing intensive competition landscape; as for the automotive and industrial, their market share from total semiconductor market is relatively small, it requires relatively special requirements on their products specifications and reliabilities, and the industry supply chains for related IC design and foundry business are relatively concentrated, thus, its impact on the overall semiconductor and wafer foundry industry is limited.

From the regional perspectives, in order to enhance supply chain convenience, the local industrial chains establishment has formed a mega trend in many countries and regions around the world. From the perspective of industry construction in Chinese Mainland, the current IC industry, including IC design, wafer foundry capacity scale, process technology capability and packaging technology, still cannot meet the actual market demand. As one of the world's largest semiconductor consumption markets, IC industry still relies on import to a certain extent at current stage. From the perspectives of technology and manufacturing scale, our domestic companies in the upstream and downstream chains still have wide gap compared with global leading companies, accompanied with challenges in many aspects. Driven by the new round of technological innovation, the constructions for domestic industrial chains are having large growth space.

According to the industry characteristics, the wafer foundry industry is still the core sector of semiconductor supply chains with high technology-intensive, talent-intensive and capital-intensive features. Its operation procedure requires stringent control and execution standards for the manufacturing environment, energy, raw materials, equipment and quality management system, etc. The R&D and manufacturing process involves science of material, chemistry, semiconductor physics, optics, microelectronics, quantum mechanics and other subjects, and requires professional technical teams with strong R&D ability for integration technologies and engineering capabilities for process integration. The industry is with extremely high barrier to entry.

#### 2. Analysis on the industry position of the Company and its changes

SMIC is one of the leading IC wafer foundries in the world and also the front runner in Chinese Mainland, with leading manufacturing capability, manufacturing scale and comprehensive services. According to the global pure-play foundries' latest published sales in 2024, SMIC ranks the second globally and the first among the enterprises in Chinese Mainland.

### 3. Development of new technologies, new industries, new sectors and new models during the reporting period as well as their future development trends

In recent years, the foundry manufacturers attract customers with their core advantages in the field of technological leadership, platform diversity, and device performance differentiation. Meanwhile, the market demand is becoming more diversified. The enterprises pursue not only smaller transistor structures vertically but also the derivative platforms establishment by utilizing existing technology nodes as horizontal development, in order to meet the differentiated needs of the huge end market.

At the same time, the technologies' breakthrough in new types of packaging, design services and photomask also empower the wafer foundry technologies iterations. In the field of new packaging technologies, a variety of systematic solutions effectively exceed the limitation of transistor linewidth, and further improve the compatibility of multi-chip integration. In the design services sector, DTCO (Design Technology Co-Optimization) is utilized to evaluate and adjust the coordination between IC design and manufacturing process, to effectively reduce the cost of semiconductor process development and minimise the risk of process going for production. Photomask as a core tool in IC manufacturing industry chain, the process performance of design pattern lithography has been further improved with the evolutions on photomask types and graphic transfer materials.

With the changes in global industrial landscape, the wafer foundry companies begin to pay more attentions to the industrial constructions ecosystem layout instead of just focus on own technology capability and platform buildup. The foundries' capacity scale effect and collaboration capabilities in local industry chain have become the important factors for customers' assessment of supply chain stability and completeness.

Regarding the future development trends, the foundry companies continue to strengthen their industry barriers in the aspects of capital, technology and ecosystem through their continuous efforts on capacity scale expansion, new process developing, and industrial chain collaborations, etc. The business format dominated by a small number of companies in the market will exist in long run, and the industry's leading effect will become increasingly evident.

#### (IV) CORE TECHNOLOGIES AND R&D PROGRESS

#### Core technologies and the advancement and their changes during the reporting period

SMIC has a comprehensive core technology system of IC wafer foundry, helping customers complete product introduction and certification as well as stable mass production efficiently. SMIC has successfully developed diverse technology platforms for 8-inch and 12-inch, offering "one-stop" wafer foundry and technical services.

In 2024, multiple platform projects have been developed as planned. Please refer to the following information on R&D ongoing projects for details.

#### 2. R&D achievements during the reporting period

List of intellectual property rights obtained during the reporting period:

	Addition du	ring the year	Accumulat	ive number
	Number of applications	Number of rights obtained	Number of applications	Number of rights obtained
Invention patents Utility model patents Layout design rights	614 51 -	471 43 -	18,216 1,892 94	12,112 1,852 94
Total	665	514	20,202	14,058

#### 3. Analysis of R&D costs

in USD'000

#### Year ended December 31,

	2024	2023	2024 as compared with 2023 (%)
Expensed R&D costs Total R&D costs Percentage of total R&D costs to revenue (%)	765,279 765,279 9.5	707,275 707,275 11.2	8.2 8.2 Decreased by 1.7 percentage points

4.	R&D ongoing projects					
No	Name of . project	Progress or milestone achievements	Expected objective	Technology positioning	Specific application prospects	
1	28nm ULL Technology Platform R&D Project	PDK V1.0 has been released, multiple leading customers' products have entered mass production. More products are continuously being introduced.	To further improve the layout of platform IPs and to expand the application market. Meanwhile, to improve performance of the existing platform by process iteration, to continuously reduce the level of power leakage to meet the demand for extremely low-power products, and to reach mass production.	Chinese Mainland leadership	Mainly applied to various IoT, mobile communication and other industries to meet the needs of smartphones, digital TVs, set-top boxes, image processing and other products demand.	
2	55nm HV Display Driver Gen2 Technology Platform R&D Project	PDK V1.0 has been released, key IP layout has been completed. Leading customers' products are continuously being introduced. More customers' new products are under designing.	To complete customers' new products verification, to reach mass production, and to expand more global segment markets.	Chinese Mainland leadership	Mainly applied to small and medium-sized LCD and OLED display driver chips.	
3	65nm RF-SOI Technology Platforms Continuous R&D Project	PDK V1.0 has been released, multiple products have entered mass production. More products are continuously being introduced.	To continuously improve the performance of the platform to the world class in the industry. To introduce more customers' new products and to reach mass production.	Chinese Mainland leadership	Mainly applied to RF chips in RF frontend modules for smartphones, Wi-Fi and etc.	
4	90nm BCD Technology Platform Continuous R&D Project	The phase 2 of development of process and devices for 90nm BCD platform has been completed, and PDK V1.0 is preparing.	To release PDK, to further improve the performance, to expand more device types to meet more customer demands, and to reach mass production.	Chinese Mainland leadership	Mainly applied to intelligent power management, audio amplifiers, intelligent motor drivers and automotive chips.	
5	8" BCD and Analog Technology Platform Continuous R&D Project	The new generation of low-voltage BCD technology platform has entered mass production. The process development of next generation of low-voltage BCD platform has been completed. The PDK V1.0 of the latest generation of medium and high voltage BCD platform has been released, customers' products are continuously being introduced.	To continuously develop new BCD platforms and to iteratively improve performance of the existing platform, to release PDK, to implement product introduction and to reach mass production.	Chinese Mainland leadership	Mainly applied to power management, industrial applications and automotive chips.	
6	0.18µm eNVM for Automotive Electronics Technology Platform R&D Project	The process and devices development have been completed. Reliability verification has been completed, PDK V1.0 has been released and the IP is under development.	To complete platform development and reliability verification, to release models and PDK, to complete the layout of IP, to introduce products and to reach mass production.	Chinese Mainland leadership	Mainly applied to industrial applications and automotive chips.	
7	8" HV Display Driver Technology Platform Continuous R&D Project	PDK V1.0 for medium size of OLED display driver technology platform has been released, customers' products are under designing. The platform process for new generation of medium to large-sized LCD display driver platform has been completed, PDK V1.0 is preparing.	To continuously develop new devices and new technology platforms, to release PDK, to implement product introduction and to reach mass production.	Chinese Mainland leadership	Mainly used in medium and large-sized screen display driver chips and car screen display driver chips.	

#### 5. R&D staff

#### Basic information

	2024	2023
Number of R&D staff of the Group (person) Proportion of R&D staff to the total number of employees in the Group (%) Total compensation of R&D staff (in USD'000) Average compensation of R&D staff (in USD'000)	2,330 12.1 173,108 74	2,363 11.7 157,171 67

#### **Education level**

Education level	Number of persons by education
Doctorate	498
Master	1,268
Bachelor and below	564

#### Age structure

Age group	Number of persons by age
Aged below 30 (excluding 30) Aged 30-40 (excluding 40) Aged 40-50 (excluding 50) Aged 50 and above	1,156 826 326 22

#### III. ANALYSIS ON THE CORE COMPETITIVENESS DURING THE REPORTING PERIOD

#### (I) ANALYSIS ON THE CORE COMPETITIVENESS

The Company continued to strengthen its core competitiveness during the reporting period as described below:

#### 1. Advantages in R&D platforms

According to the overall strategy and customer demand-oriented, the Company's R&D center has continuously improved its process R&D and innovation capabilities, strengthened platform construction, and upgraded product performance. The R&D project fully benchmarked the technical requirements of the product in the early stage, effectively utilized R&D resources, ensured the quality and reliability of output, actively shortened the cycle from R&D to mass production, and met the market demand for product innovation and rapid iteration, and strived to provide new business growth points for the Company.

#### 2. Advantages in R&D team

Through years of IC R&D practices, the Company has established a high-quality core management team and a professional competent R&D team. The main members of the R&D team comprise of senior experts with many years of R&D and management experience in the industry.

#### 3. Advantages in rich product platforms and well-known brands

The Company has long been focusing on the development of IC process technologies for decades, and provides semiconductor foundry and technology services to global customers on 8-inch and 12-inch wafers, which are applied in various technology platforms. The Company owns mass production capability on many technology platforms, such as logic IC, power/analog, high-voltage driver, embedded non-volatile memory, non-volatile memory, mix signal/RF, and CMOS image sensor, etc. The Company is able to provide both IC foundry services and supporting services to customers in the application fields of smartphone, computer and tablet, consumer electronics, connectivity and IoT, industrial and automotive and other areas. Through long-term cooperation with domestic and overseas renowned customers, the Company has formed prominent brand effects, and obtained sound industry recognition.

#### 4. Well-established intellectual property systems

The Company has accumulated many core technologies in the IC field with well-established intellectual property system. As of December 31, 2024, the Company had 13,964 patents in total, including 12,112 invention patents. In addition, the Company also had 94 layout design rights of IC.

#### 5. Internationalised and supply chain layout

The Company is based on the concept of globalised operation and serves customers all over the world. The Company has established an internationalised management team and talent team, and set up service bases and a business network that spans the globe. Meanwhile, the Company has set up marketing offices in the United States, Europe, Japan and Taiwan, China, further expanding the markets and quickly responding to customer needs. The Company pays great attention to the partnerships with upstream and downstream enterprises of the IC industry supply chain, actively enhances supply chain integration and layout capability, and constructs a compact IC ecosystem, in order to provide customers with comprehensive one-stop IC solutions.

#### Sound quality, occupational health, safety and environmental protection systems

The Company has established a comprehensive quality management system through continuously enlarging quality management scope vertically and horizontally. Currently, the Company has obtained many accreditations, such as the Information Security Management System Accreditation (ISO 27001), Quality Management System Accreditation (ISO 9001), Environmental Management System Accreditation (ISO 14001), Occupational Health and Safety Management System Accreditation (ISO 45001), Quality Management System Accreditation for Automotive Supply Chain (IATF 16949), Quality Management System Accreditation for Telecommunication Industry (TL 9000), Hazardous Substance Process Management System Accreditation (QC 080000), Greenhouse Gas Emission Inventory Accreditation (ISO 14064), Energy Management System Accreditation (ISO 50001), and the Road Vehicles – Functional Safety Accreditation (ISO 26262).

#### IV. RISK FACTORS

The IC industry is confronted with a dynamic macro environment and uncertainties. The Company is committed to maintaining stability while pursuing progress as its principal, to fostering sustainable development as its cornerstone, and to serving customers while enhancing core competitiveness as its goal. It strives to better balance security with development, making every effort to minimize the impact of various risk factors on the Company.

#### (I) RISK OF CORE COMPETITIVENESS

#### 1. The risk of R&D and iteration of technology upgrade

The IC wafer foundry industry in which the Company operates is a technology-intensive industry. IC wafer foundry involves the comprehensive application of dozens of disciplines in science technology and engineering, and has the characteristics of fast process technology iteration, large capital investment, long R&D cycle, etc. The IC wafer foundry requires relatively high technical content, experiencing early technical demonstration, and the continuous R&D practice in the later period, and the cycle is relatively long. If the Company fails to keep up with the needs of the industry in the future or correctly identify the direction of R&D, deviations may occur in process technology positioning. At the same time, as the R&D process of the new technology is more complicated, time-consuming and costly, there exists uncertainty. The rich terminal application scenarios of integrated circuits determine the differences in the mainstream technology nodes and processes of chip products in various niche markets, and the corresponding market demand changes rapidly.

The Company has insisted on independent R&D and further consolidated its independent core intellectual property rights. By aligning market and R&D efforts to plan the technology roadmap, the Company ensures that its processes and technology platforms are better matched to market demands and remain competitive. Additionally, the Company continues to invest resources in attracting talents.

If the Company's investment in technology R&D in future is insufficient to support the need for technology upgrades, the Company's technology may be overtaken or replaced, which will adversely affect the Company's sustained competitiveness, or the Company fails to launch cost-effective technology platforms that meets market demand in a timely manner, the technology iteration lags significantly behind the process requirements of product application, the Company's competitiveness and market share may decline, thus affecting the Company's development.

#### 2. The risk of shortage or loss of technical talents

The IC wafer foundry industry is also a talent-intensive industry. IC wafer foundry involves the integration of thousands of processes and dozens of professional disciplines, and requires relevant talents to have solid professional knowledge and long-term accumulation of technology. Besides, the extremely high requirements for process coordination and error control in each sector require relevant talents to have strong comprehensive capabilities and experience accumulation. Excellent R&D personnel and engineering technical personnel are an important foundation for the Company to improve competitiveness and maintain development.

For the past years, the Company has attached great importance to the scientific management of human resources, formulated a relatively reasonable talent policy and salary management system, and implemented multiple incentive measures, including share incentives for outstanding talents, which played a positive role in retaining and attracting technical talents.

In recent years, the number of IC companies has been growing rapidly, resulting in a relatively huge gap between the supply and demand of outstanding technical talents in the industry, and the competition for talents is fierce. If a large number of outstanding technical R&D personnel quit, and the Company is unable to recruit or cultivate experienced technical personnel in a short period of time, the Company's R&D progress may be affected, which has an adverse impact on the Company's sustainable competitiveness.

#### 3. The risk of technical leakage

Technology is the core competitiveness in the IC wafer foundry industry, and the Company is driven by technological innovation.

The Company attaches great importance to the protection of core technologies. It has formulated a series of strict and complete confidentiality policies including the information security protection policies, and signed confidentiality agreements and competitive restriction agreements with relevant technical personnel to ensure the confidentiality of core technologies.

However, due to the limitations of technical confidentiality protection measures, the mobility of technical personnel and other factors beyond its control, the Company is exposed to the risk of core technology leakage. The occurrence of any of the above may weaken the Company's technical advantages to a certain extent and has adverse effects.

#### (II) OPERATING RISKS

#### 1. The risk of continuous huge investment in the Company's R&D and production

The IC wafer foundry industry is a capital-intensive industry. In order to continuously upgrade the existing technology platforms to maintain the advantage of market competitiveness, ensure sufficient production capacity to meet order production requirements, and improve core competitiveness, the Company has to make continuous huge investments.

The Company enhances its overall profitability by optimizing product mix, improving utilization rate, and refining process technologies etc., while maintaining a diversified strategy in financing channels.

In the future, if the Company fails to generate sufficient operating profit or financing is restricted, which would result in reduced investment and may in turn have an adverse impact on the Company's competitiveness.

#### 2. The risk of too high or too low customer concentration

The downstream industry market of the global IC wafer foundry industry has a relatively high concentration, however, the market concentration of downstream industry in China's IC wafer foundry industry is relatively fragmented.

The Company has established a relatively stable cooperative relationship with major customers by virtue of its advantages in R&D strength, product quality, capacity support and service response, however, the Company may still face the risk of too high or too low customer concentration.

If there are material issues in the production and operation of major customers in the future, or if customers are scattered, weak and small, and the Company needs to invest more in sales, operation and production costs, the Company's performance stability, operating efficiency and sustained profitability may be adversely affected.

#### 3. The risk of supply chain

The IC wafer foundry industry has high requirements for raw materials, parts, software, equipment and service supports etc. There is a limited number of qualified suppliers around the world for certain important raw materials, parts, software, core equipment and service supports etc., and the majority of which are located outside China.

In the future, the Company's production, operations and sustainable development may be adversely affected if there is a shortage of supply, delay in delivery or a significant rise in price of the required important raw materials, parts, software, core equipment and service supports etc., or there are trade frictions, diplomatic conflicts, wars, etc., between other countries and the countries and/or regions where the suppliers are located, which, in turn, affect the approval of export licenses, supply or rise in price of the related raw materials, parts, software, equipment and service supports etc.

#### (III) FINANCIAL RISKS

#### 1. The risk of performance fluctuations

Fluctuations in the macro environment, change in the industry prosperity of integrated circuit, domestic and foreign customers' demand not meeting expectations, price fluctuations of major raw materials and equipment etc., high capital expenditure and R&D investment resulted from the Company's continuous production capacity expansion and other situations, may cause the Company to be exposed to the risks of fluctuations in sales revenue, gross margin, profit, etc. within a certain period of time.

#### 2. The risk of impairment on assets

As a capital-intensive enterprise, the Group has a relatively large scale of fixed assets. In the future, if there is a sharp decline in the market price of assets in the period and the decline is remarkably greater than the expected decline due to the passage of time or normal use, or the economic, technological or legal environment where the Company is in, and the market where the asset is located experienced or is expected to experience significant changes in the period or in the near future, or the market interest rates or other market investment returns have increased in the period, which affects the Company's calculation of the discount rate applicable for the calculation of the net present value of future cash flows of the assets, this may cause insufficient asset utilization, termination of use or early disposal of assets, or cause recoverable amount of assets to be lower than the carrying amount, resulting in impairment, which may adversely affect the Group's income statement in the period.

The Company's major customers are integrated circuit design companies and IDM companies at home and abroad with large scale, high credit ratings, and good payment records. Although the possibility of bad debts from major customers is currently low, the Company will still be exposed to the risk of bad debt losses caused by uncollectible accounts receivable if there are adverse changes in the business conditions of some customers in the future.

In addition, in the future, if the net realizable value of some inventories fails to cover the cost resulted from the market demand changes, the Company will be exposed to the risk of an increase in the impairment losses on inventories.

#### 3. The risk of exchange rate and interest rate fluctuations

The functional currency of the Company is U.S. dollars, and some transactions of the Group are denominated in RMB or foreign currencies such as Euro and Japanese Yen. Monetary items in foreign currencies are converted through bookkeeping at the spot exchange rate on the balance sheet date, thus affecting exchange gains or losses. The Company adheres to the principle of "exchange rate risk neutrality" by establishing an exchange rate risk management system, prudently arranging the currency structure of monetary assets and liabilities, and utilizing various exchange rate risk-avoiding tools to hedge against the impact of exchange rate fluctuations. However, if the exchange rate of local and foreign currency fluctuates significantly as a result of the changes in domestic and foreign economic environment, political situation, monetary policy and other factors in the future, the Company will still face the risk of exchange losses.

The Company's debt structure includes floating-rate debt instruments, which may expose relevant interest expenses to market interest rate fluctuations. To better manage interest rate risks, the Company maintains an appropriate allocation between fixed-rate and floating-rate debt. Additionally, it takes the use of financial derivatives such as interest rate swaps to flexibly hedge against interest rate volatility. However, future significant fluctuations in market interest rates caused by changes in domestic and international economic conditions, political landscapes, monetary policies, or other factors may still expose the Company to risks of volatile interest expenses.

Details of the Group's exchange rate risk and interest rate risk are set out in Note 36 to the consolidated financial statements

#### (IV) INDUSTRY RISKS

#### 1. The risk of changes in industry policies

As the foundation and core of the information industry, the IC industry is a strategic industry for national economic and social development. The state has successively issued a series of policies including the "Notice of the State Council on Launching Several Policies to Further Encourage the Development of the Software Industry and Integrated Circuit Industry" (Guo Fa [2011] No.4) and the "Notice of the State Council regarding Certain Policies for Promoting the Highquality Development of the Integrated Circuit (IC) Industry and Software Industry in the New Era" (Guo Fa [2020] No.8) which provide more support for IC companies in taxation, investment and financing, research and development, import and export, talents, intellectual property rights, markets application, international cooperation, etc. In the future, any material unfavorable changes in relevant national industrial policies will adversely affect the Company's development.

#### 2. The risk of industry competition

From a global perspective, the competition in the wafer foundry industry is fierce. Compared with global industry leaders, the Company has a relatively large technological gap and a relatively low market share.

With the continuous emergence of various new application fields, the hot areas for the development of the chip industry are constantly enriched, and the broad market prospects and relatively favorable industrial policies have attracted many domestic and foreign IC-related companies entering the IC wafer foundry industry, which may further intensify market competition or result in the situation of structural oversupply of capacity.

In the future, if the Company fails to develop and introduce the manufacturing process technologies and platforms that fit for the market and customers demand or fails to expand capacity in a timely manner, etc., the Company's competitive advantage will be weakened and the Company's operating results will be adversely affected.

#### (V) MACRO-ENVIRONMENTAL RISKS

#### 1. The risk of macroeconomic fluctuations and industry cyclicity

Affected by the factors such as global macroeconomic fluctuations and industry prosperity, the IC industry has a certain cyclicity. If the macro-economy fluctuates greatly or remains at a low point for a long time, the market demand of the IC industry may also be affected; in addition, the fluctuation and downturn of downstream market demand may also lead to decline in the demand for IC products, or due to the overheated investment and duplicate construction in the semiconductor industry, the production capacity supply may exceed market demand when the prosperity is relatively weak, which will further affect the profitability of IC wafer foundries, and may have a certain adverse impact on the Company's operating results.

#### 2. The risk of geopolitics

As geopolitical conflicts intensify, the United States and other countries/regions continue to tighten export control policies on the semiconductor industry, the international export control policies are also showing a trend to become increasingly stringent, and economic globalization has been greatly challenged, bringing uncertain risks to the stability of the global semiconductor market and chip supply chain. In the future, if the trade friction between the United States or other countries/regions and China escalates, such as in the form of heightened import, export and investment restrictions, increased tariffs or establishment of other trade barriers, the Company may also face the risk of tight supply on production materials, such as related restricted equipment, raw material, parts, software and service supports etc, and the risk of financing restriction, etc., consequently adversely affect the Company's R&D, production, operating and business.

On December 3, 2020 U.S. Eastern Standard Time ("EST"), the relevant U.S. government departments and agencies placed the Company on the Communist Chinese Military Companies List. Any transaction on the publicly traded securities, or any securities that are derivative of such securities of the Company by any U.S. person is restricted.

On December 18, 2020 EST, the relevant U.S. government departments and agencies added the Company and its certain subsidiaries and associates to the Entity List on the grounds of U.S. national security and foreign policy interests. This designation requires suppliers of items that are subject to the U.S. Export Administration Regulations ("EAR") to apply for licenses before supplying such items to the Company. In particular, for items uniquely required for production at 10 nanometers and below (including extreme ultraviolet technology), the license review policy of a presumption of denial will be imposed by the relevant U.S. government departments and agencies.

On June 3, 2021 EST, an executive order issued by U.S. president Biden placed the Company on the Chinese Military Industrial Complex Companies List, restricting U.S. persons from investing Chinese Military Industrial Complex Companies. Any transaction on the publicly traded securities, and any securities that are derivative of such securities of the Company by any U.S. person is further restricted.

On December 2, 2024 EST, the relevant U.S. government departments and agencies issued a series of amendments to the EAR, including modifications to the license review policy for the Company and assigning some of Company's subsidiaries and affiliates with a footnote 5 designation. A presumption of denial license review policy will apply to certain items subject to the EAR.

#### (VI) LEGAL RISKS

# 1. The risk of differences between the Company's current corporate governance structure and that of the listed companies subject to the applicable laws, regulations and regulatory documents in the PRC

The Company was established under the Companies Act of the Cayman Islands. In accordance with the Circular of the General Office of the State Council on Forwarding the Several Opinions of the CSRC on Launching the Pilot Program of Domestically Issuing Stocks or Depository Receipts by Innovation-oriented Enterprises (Guo Ban Fa [2018] No.21), the pilot red-chip companies' equity structure, corporate governance, and operation specifications may be governed by laws and regulations such as the Company Law of the place of incorporation overseas. As a red-chip company registered in the Cayman Islands, the Company is required to comply with the Companies Act of the Cayman Islands and the Articles of Association, and has enhanced the corporate governance system and operation specifications in accordance with the Hong Kong Listing Rules and SSE STAR Market Listing Rules. The Company's protection of investors' rights and interests are generally no less exacting than legal requirements in the PRC. However, in certain corporate governance arrangements, there are certain differences when compared with the general A Share listed companies registered in the PRC. For details, please refer to "I. Introduction of Corporate Governance" in "Section 6 Corporate Governance".

#### 2. The risk of changes in laws and regulations

The Company was established in the Cayman Islands, and its subsidiaries were established in and outside the Chinese Mainland. The Company and its subsidiaries should abide by different laws and regulations of different countries and areas. Changes in laws and regulations of the places of registration and business of the Company and its subsidiaries may have an impact on the operation and management of the Company and its subsidiaries.

#### 3. The risk of litigation and arbitration

The IC wafer foundry industry where the Company operates is a key link in driving the integration of the IC industry, and the Company has a large number of customers and suppliers. In its future business development, the Company cannot rule out risks of litigations and arbitrations with customers, suppliers, etc., which will consume the Company's manpower, material resources and distract management efforts. The Company may be exposed to the risk of losing the lawsuit, which may in turn adversely affect the Company's production and operation.

As of the date of this report, the Company's pending litigations and arbitrations which are relatively large include: on May 7, 2020, PDF SOLUTIONS, INC. ("PDF") initiated an arbitration on certain technical service agreement signed with SMIC New Technology Research & Development (Shanghai) Corporation ("SMIC New Technology"), the arbitration is still ongoing.

#### (VII) IT RISKS

The Company pays attention to the protection of core technology and customer information. According to the overall strategic planning, the Company has organised an information security team, formulated information security policies and objectives, and built security technology solutions.

To continuously reduce information technology risks, the Company relies on ISO 27001, the authoritative standards in the field of information security management. The Company carries out information security governance and performs three major tasks of anti-virus, anti-hack and anti-leakage, establishing a comprehensive confidential information technology protection and monitoring system. By strengthening the capabilities of the security team, optimizing various information security technologies, and enhancing the security awareness of all employees through systematic measures, the Company reduces security risks of key business, systems, and overall operations, ensuring compliance and protecting its reputation.

However, due to uncontrollable factors of the cyber securities threats, including but not limited to 0 day weakness, professional hacker attacks etc., the Company still faces to the potential risk of data loss, disruption of customer services or production halt. If any of the above events happens, the business and reputation of the Company may be impacted to some extent

#### (VIII) RISKS OF FIRE, EXPLOSIONS, NATURAL DISASTERS AND UTILITY SUPPLY DISRUPTION

SMIC uses flammable, toxic and harmful chemical substances in its production process, which may cause risks of fire, explosion or environmental impact. In addition, global climate change or systemic regional geological changes may cause natural disasters such as extreme climate, weather and destructive earthquakes, which may bring risks such as cold waves, floods, tsunamis, typhoons, droughts and earthquakes, which then may cause the risk of shortages or interruptions of public utilities such as water supply, power supply and gas supply.

SMIC is committed to maintaining a comprehensive risk management system to protect natural resources and safeguard people and assets. For all possible emergencies and natural disasters, the Company has developed comprehensive plans and processes for risk prevention, emergency response, crisis management and business continuity, and regularly conducted drills for emergency response plans, including disaster relief and personnel evacuation. All of our operating fabs have been verified by our environmental management system (ISO 14001) and occupational safety and health management system (ISO 45001), and have established business continuity plans to minimise injuries, operational disruptions and financial impacts.

Although none of these risks impacted our operations at our manufacturing facilities during the reporting period, these risks still remain. If any of these risks occurs, it could result in some degree of property damage, injury to personnel, business interruption and damage to the Company's reputation.

#### V. MAIN OPERATION RESULTS DURING THE REPORTING PERIOD

During the reporting period, the Group recorded a revenue of US\$8,029.9 million, representing a year-on-year increase of 27.0%. The Group recorded a profit attributable to owners of the Company of US\$492.7 million, representing a year-on-year decline of 45.4%. During the reporting period, the Group generated US\$3,175.6 million in net cash from operating activities, representing a year-on-year decline of 5.4%; payments for property, plant and equipment, intangible assets and land-use right totaled US\$7,669.9 million, representing a year-on-year increase of 0.5%.

#### (I) ANALYSIS OF PRINCIPAL BUSINESSES

#### 1. Analysis of changes in relevant items in the income statement and cash flow statement

in USD'000

Year	ended	December	31.
------	-------	----------	-----

	2024	2023	2024 as compared with 2023 (%)
Revenue Cost of sales Gross profit Research and development expenses Selling and marketing expenses General and administration expenses Other operating income Finance income, net Other gains, net Share of profit of associates and a joint venture Income tax expense Net cash generated from operating activities Net cash used in investing activities Net cash generated from financing activities	8,029,921 (6,581,953) 1,447,968 (765,279) (39,847) (580,041) 411,206 260,211 96,837 28,610 (129,565) 3,175,555 (4,518,437) 1,608,336	6,321,560 (5,103,816) 1,217,744 (707,275) (36,162) (482,262) 364,447 538,322 262,591 28,789 (662,514) 3,358,294 (6,207,572) 2,466,338	27.0 29.0 18.9 8.2 10.2 20.3 12.8 -51.7 -63.1 -0.6 107.3 -5.4 -27.2

#### (1) Revenue

The Group's revenue increased by 27.0% from US\$6,321.6 million for last year to US\$8,029.9 million for this year, primarily due to the increase in wafer shipment and the product mix change during this year. The wafer shipment quantity (standard logic 8-inch equivalent wafers) increased by 36.7% from 5,867 thousand for last year to 8,021 thousand for this year. The average selling price, calculated as the wafer revenue divided by total shipments of the wafers, was US\$933 per wafer for this year, compared to US\$988 per wafer for last year.

#### (2) Cost of sales

Cost of sales increased by 29.0% from US\$5,103.8 million for last year to US\$6,582.0 million for this year, primarily due to the increase in wafer shipment, the product mix change and the increase in depreciation.

#### (3) Profit from operations for the year

Profit from operations for the year increased by 32.5% from US\$357.7 million for last year to US\$473.9 million for this year, primarily due to the combined effect of the changes of revenue, cost of sales and gross profit mentioned above, and the following changes:

Research and development expenses were US\$765.3 million for this year, compared to US\$707.3 million for last year.

Selling and marketing expenses were US\$39.8 million for this year, compared to US\$36.2 million for last year.

General and administration expenses were US\$580.0 million for this year, compared to US\$482.3 million for last year. The change was primarily due to the increase in new fab start-up costs during this year.

Other operating income was US\$411.2 million for this year, compared to US\$364.4 million for last year.

#### (4) Profit for the year

Finance income, net includes interest income, finance costs and foreign exchange gain. The change of finance income, net was mainly due to the increase in interest expenses and the decrease in interest income during this year.

The decrease in other gains, net was primarily due to the decrease in the gain on passive dilution of equity interests in associates and the fair value change of the investments in equity securities, partially offset by the gain on sale of an associate during this year.

Share of profit of associates and a joint venture was US\$28.6 million for this year, compared to US\$28.8 million for last year.

The increase in income tax expense was primarily due to the income tax arising from the sale of an associate in this year.

The Group recorded a profit of US\$730.0 million for this year, compared to a profit of US\$1,124.9 million for last year, representing a decrease of 35.1%, which was mainly due to the impact of the factors described above.

#### (5) Cash flows

The change in net cash used in investing activities was mainly due to the decrease in the cash placed as bank time deposits during this year.

The change in net cash generated from financing activities was mainly due to the decrease in capital injection from minority shareholders and the decrease in the net cash inflow of borrowings during this year.

#### 2. Analysis of revenue and cost

Please refer to the following tables for details of revenue and cost.

(1) Principal business by industry, by product, by region or by sales model.

in USD'000

#### Principal business by industry

By industry	Revenue	Cost of sales	Gross profit margin (%)	Change in revenue as compared with last year (%)	Change in cost of sales as compared with last year (%)	Change in gross profit margin as compared with last year (%)
IC Industry	8,029,921	6,581,953	18.0	27.0	29.0	Decreased by 1.3 percentage points

#### Principal business by product

By product	Revenue	Cost of sales	Gross profit margin (%)	Change in revenue as compared with last year (%)	Change in cost of sales as compared with last year (%)	Change in gross profit margin as compared with last year (%)
IC wafer foundry	7,486,934	6,165,249	17.7	29.2	28.4	Increased by 0.5 percentage point
Others	542,987	416,704	23.3	3.0	37.3	Decreased by 19.1 percentage points

#### Principal business by sales model

By sales model	Revenue	Cost of sales	Gross profit margin (%)	Change in revenue as compared with last year (%)	Change in cost of sales as compared with last year (%)	Change in gross profit margin as compared with last year (%)
Direct sales	8,029,921	6,581,953	18.0	27.0	29.0	Decreased by 1.3 percentage points

#### Revenue by region

#### Year ended December 31,

By region	2024	2023
China	84.6%	80.1%
America	12.4%	16.4%
Eurasia	3.0%	3.5%

#### Analysis on revenue of IC wafer foundry

#### Year ended December 31,

By application	2024	2023
Smartphone Computer and Tablet Consumer Electronics Connectivity and IoT Industrial and Automotive	27.8% 16.6% 37.8% 10.0% 7.8%	26.7% 26.7% 25.0% 12.1% 9.5%

#### Year ended December 31,

By size	2024	2023
8'' wafers	22.7%	26.3%
12'' wafers	77.3%	73.7%

#### (2) Analysis of production and sales volumes

Principal product	Unit	Production volume	Sales volume	Inventory	Change in production volume as compared with last year (%)	Change in sales volume as compared with last year (%)	Change in inventory as compared with last year (%)
Wafer	piece	8,463,280	8,020,798	1,166,503	39.3	36.7	61.1

The increase in inventory was primarily due to the pre-build of inventory.

#### (3) Cost analysis

in USD'000

			By industry			
By industry	Cost structure	Year ended 12/31/24	Accounting for total costs of 2024 (%)	Year ended 12/31/23	Accounting for total costs of 2023 (%)	Year ended 12/31/24 as compared with 12/31/23 (%)
IC industry	Cost of production	6,581,953	100.0	5,103,816	100.0	29.0

#### By product

By product	Cost structure	Year ended 12/31/24	Accounting for total costs of 2024 (%)	Year ended 12/31/23	Accounting for total costs of 2023 (%)	Year ended 12/31/24 as compared with 12/31/23 (%)
IC wafer foundry IC wafer foundry	Direct material Direct labor	407,649 104,838	6.2 1.6	331,420 110,176	6.5 2.2	23.0 -4.8
IC wafer foundry	Manufacturing expenses	5,652,762	85.9	4,358,738	85.4	29.7
Others	Cost of production	416,704	6.3	303,482	5.9	37.3

#### (4) Major customers and suppliers

A. Information about the major customers of the Company

During the reporting period, sales to the largest customer and the five largest customers accounted for 8.1% and 36.0% of the revenue for the year, respectively. There were no related-party sales among such transactions to the five largest customers.

To the best of the Company's knowledge, in 2024, none of the Company's Directors or other shareholders (which to the knowledge of the Directors own 5% or more of the Company's issued share capital) or their respective associates had interests in any of the Group's five largest customers.

#### B. Information about the major suppliers of the Company

During the reporting period, purchases from the largest and five largest raw materials suppliers accounted for 7.9% and 31.5% of the Company's overall raw materials purchases for the year, respectively. There were no related-party purchases among such transactions from the five largest raw materials suppliers.

To the best of the Company's knowledge, in 2024, none of the Company's Directors or other shareholders (which to the knowledge of the Directors own 5% or more of the Company's issued share capital) or their respective associates had interests in any of the Group's five largest raw materials suppliers.

#### 3. Expenses

For details of changes in the Group's expenses during the reporting period, please refer to "V. (I) 1. Analysis of changes in relevant items in the income statement and cash flow statement" in this section.

#### 4. Liquidity and capital sources

#### (1) Cash flows

For details of changes in items in the statement of cash flows during the reporting period, please refer to "V. (I) 1. Analysis of changes in relevant items in the income statement and cash flow statement" in this section.

#### (2) Net debt

in USD'000

	As of December 31,		
	2024	2023	
Borrowings Lease liabilities Bonds payable	10,964,459 26,280 605,258	9,550,931 58,620 599,115	
Total debt Less:	11,595,997	10,208,666	
Cash and cash equivalents Restricted cash Financial assets at FVPL – current portion <sup>(1)</sup> Financial assets at amortised cost <sup>(2)</sup>	6,364,189 372,514 272,257 7,954,060	6,215,058 435,607 214,629 9,840,224	
Net debt	(3,367,023)	(6,496,852)	

#### Notes:

- (1) Mainly include structural deposits and monetary funds.
- (2) Mainly include bank time deposits over three months.

At the end of the reporting period, the Group's outstanding debts amounted to US\$11,596.0 million, and primarily consisted of secured bank loans of US\$3,023.9 million, unsecured bank loans of US\$7,940.6 million, lease liabilities and bonds payable. Debt due within 1 year amounted to US\$3,550.1 million. For details of debt, please refer to Notes 17, 30 and 31 to the consolidated financial statements.

#### (3) Capital expenditure and funding sources

Most of the capital expenditure in the reporting period are used for capacity expansion.

The Group's actual expenditure may differ from its planned expenditure for a variety of reasons, including factors such as changes in customers' demand, equipment's delivery, business plan, market condition and industry policies. The Company will closely monitor the global economy, the semiconductor industry, the demands of the customers, cash flow from operations, etc. and will adjust the capital expenditure plans upon approval by the Board as necessary.

The primary sources of capital of the Group include cash generated from operations, bank borrowings and debt or equity issuances, capital injections from minority interests and other forms of financing. The amount of capital required to meet the Group's growth and development targets is difficult to predict in the highly cyclical and rapidly changing semiconductor industry.

#### (4) Exchange rate and interest rate risks

The functional currency of the Company is U.S. dollar, but the Group also enters into transactions in other currencies that results in the Group being primarily exposed to changes in exchange rates for the Euro, Japanese Yen, and RMB. Additionally, the Group entered into or issued several RMB denominated loan facility agreements and several RMB denominated financial assets at amortised cost that results in the Group being exposed to changes in the exchange rate for the RMB. The Group strives to minimise these risks by using forward exchange contracts and cross currency swap contracts.

The Group's exposure to interest rate risks relates primarily to the Group's long-term loans, which the Group generally assumes to fund capital expenditure and working capital requirements. The risk is managed by the Group by maintaining an appropriate mix between fixed and floating rate borrowings, and by the use of interest rate swap contracts and cross currency swap contracts.

Details of the Group's exchange rate risk and interest rate risk are set out in Note 36 to the consolidated financial statements.

#### (II) ANALYSIS ON ASSETS AND LIABILITIES

#### 1. Assets and liabilities

in USD'000

						111 632 666
Items	As of 12/31/24	The closing balance to the total assets in 2024 (%)	As of 12/31/23	The closing balance to the total assets in 2023 (%)	12/31/24 as compared with 12/31/23 (%)	Explanations
						•
Investments in associates	1,252,507	2.5	2,042,671	4.3	-38.7	Decrease mainly due to the sale of an associate in this year.
Financial assets at amortised cost – non-current	3,747,134	7.6	6,891,233	14.4	-45.6	Decrease mainly due to the decrease in bank deposits maturing more than 1 year in this year.
Restricted cash – non-current	372,514	0.8	256,071	0.5	45.5	Increase due to the increase in bank time deposit pledged to secure long-term borrowings in this year.
Trade and other receivables	840,153	1.7	1,170,008	2.4	-28.2	Decrease mainly due to the decrease in value-added tax to be deducted in this year.
Financial assets at amortised cost – current	4,206,926	8.6	2,948,991	6.2	42.7	Increase mainly due to the increase in bank deposits maturing more than 3 months and within 1 year.
Restricted cash – current	-	-	179,536	0.4	-100.0	No bank time deposit was pledged to secure short-term borrowings at the end of the year.
Contract liabilities	1,185,932	2.4	2,053,222	4.3	-42.2	Decrease due to the decrease in prepayments relevant to sales of goods in this year.
Borrowings – current	2,926,311	6.0	1,216,283	2.5	140.6	Increase due to the increase in long-term borrowings maturing within 1 year.
Bond payable – current	605,258	1.2	-	-	N/A	Increase due to the increase in bond payable maturing within 1 year.
Accrued liabilities	361,954	0.7	298,022	0.6	21.5	Increase mainly due to the increase in unpaid employee bonus at the end of the year.
Current tax liabilities	84,828	0.2	10,516	0.0	706.7	Increase mainly due to the increase in corporate income tax payable caused by the investment income obtained from the sale of an associate in this year.
Other reserves	142,470	0.3	286,917	0.6	-50.3	Decrease mainly due to the decrease in cash flow hedges reserve and equity-settled employee benefits reserve.

#### 2. Major assets subject to restriction by the end of the reporting period

#### (1) Assets pledged as security

At the end of the reporting period, no property, plant and equipment or land-use right have been pledged to secure borrowings of the Group.

#### (2) Restricted cash

At the end of the reporting period, restricted cash consisted of pledge deposits of US\$372.5 million paid to obtain long-term pledged borrowings.

#### 3. Other information

#### (1) Capital management

The Group manages its capital to ensure that entities of the Group will be able to continue as going concerns while maximising the return to stakeholders through the optimization of the capital structure.

The Group manages its capital through the issue of new shares, share buy-backs, the issue of new bonds or the repayment of existing bonds to balance its overall capital structure, and reviews the capital structure on an interim basis. The gearing ratio at the end of the reporting period was as follows:

in USD'000

#### As of December 31,

Gearing ratio	2024	2023
Net debt Equity	(3,367,023) 31,869,658	(6,496,852) 30,845,616
Net debt to equity ratio	-10.6%	-21.1%

#### (2) Capitalised interest

Interest is capitalised when incurred on the specialised borrowings that are used for the over-one-year construction of plant and equipment. Capitalised interest is added to the cost of the underlying assets and is depreciated over as accounting policy. No interest was capitalised during the reporting period and the corresponding period. For the reporting period and the corresponding period of last year, the Group recorded depreciation expenses relating to the capitalised interest of US\$19.2 million and US\$28.2 million, respectively.

#### (III) ANALYSIS ON INDUSTRY OPERATIONAL INFORMATION

Please refer to "II. (III) Industry overview" of this section for details.

#### (IV) ANALYSIS ON INVESTMENTS

#### 1. Overall analysis on equity investment

The following is the paid-in amount of the Company's investment in associates during the reporting period:

in USD'000

#### Year ended December 31,

	2024	2023	Change
Capital injection in associates	74,516	110,052	-32.3%

#### 2. Financial assets at fair value

in USD'000

Assets category	As of 1/1/24	Fair value gains/ (losses) during this period	Cumulative changes in fair value recognised in equity	Amount added in this period	Amount sold/ redeemed in this period	Others	As of 12/31/24
Stocks Private equity funds Structural deposits and monetary funds	30,009 167,821 498,768	(216) (8,874) 9,627	- - -	9,056 798,346	(24,216) (33,809) (739,200)	442 (2,127) (5,997)	6,019 132,067 561,544
Derivative financial instruments – net liabilities	(69,804)	-	(64,768)	-	-	65,185	(69,387)
Total	626,794	537	(64,768)	807,402	(797,225)	57,503	630,243

#### (1) Descriptions of securities investment

in USD'000

Security type	Stock code	Investment cost as of 12/31/24	Source of funds	As of 1/1/24	Fair value gains/ (losses) during this period	Disposal during this period	Others	As of 12/31/24	Account
Domestic and foreign stocks	Listed Company A	1,116	Self-owned	-	25	-	-	25	Financial assets at fair value
Domestic and foreign stocks	Listed Company B	152	funds	30,009	(241)	(24,216)	442	5,994	through profit or loss
Total		1,268		30,009	(216)	(24,216)	442	6,019	

#### (2) Descriptions of derivative financial instruments Derivative financial instruments for hedging purpose during the reporting period

Derivative financial instruments types	Amounts invested as at 12/31/24	As of 1/1/24	Cumulative changes in fair value recognised in equity	Others	As of 12/31/24	in USD'0000  The closing balance to equity attributable to owners of the Company (%)
Cross currency swap contracts	-	(84,524)	(56,330)	78,300	(62,554)	-0.30
Interest rate swap	-	14,720	14,677	(24,583)	4,814	0.02
Forward exchange contracts	-	_	(23,115)	11,468	(11,647)	-0.06
Total	-	(69,804)	(64,768)	65,185	(69,387)	-0.34
Explanation for principles accounting policies and of hedging transactions reporting period, and if change occurred as com	methods during the any significant	gains or losse are directly re that is ineffec	ating is adopted s from hedging i cognised as othe tive in hedging i refer to Note 4	instruments that er comprehensiv s recognised as	t are effective ve income, wh profit or loss	in hedging lile the portion for the current

previous reporting period

details. There was no significant change in the accounting policies and specific accounting principles for this period.

Explanation for actual gains or losses during the reporting period

Transactions of derivatives entered by the Company during the reporting period were all for hedging management purposes, and changes in fair value were recognised in other comprehensive income, with no actual impact on profit or loss for the current period.

Explanation of hedging effect

Please refer to the Announcement of Conducting Hedging Activities in 2024 on the website of SSE (https://www.sse.com.cn) dated May 10, 2024.

Sources of funds for derivative financial instruments

Please refer to the Announcement of Conducting Hedging Activities in 2024 on the website of SSE (https://www.sse.com.cn) dated May 10,

Explanation for risk analysis and control measures for derivatives during the reporting period (including but not limited to market risk, liquidity risk credit risk, operational risk, legal risk,

Please refer to the Announcement of Conducting Hedging Activities in 2024 on the website of SSE (https://www.sse.com.cn) dated May 10,

Changes in the market price or product fair value of invested derivatives during the reporting period; methods assumptions and parameters used for analysing fair value of derivatives shall be disclosed

The Company followed the regulations and guidelines, namely "IFRS 7 – Financial Instruments: Disclosures", "IFRS 9 – Financial Instruments", "IFRS 13 – Fair Value Measurement", to conduct its corresponding accounting treatment for the proposed foreign exchange hedging activities and reflect in the relevant items of statement of financial position and statement of profit

Disclosure date for announcement on approval of the Board for investment in derivative financial instruments (if any)

On May 9, 2024, the Board of the Company approved "Proposal for Conducting Hedging Activities in 2024", allowing the Company and its subsidiaries to operate hedging activities relating to production and operation in 2024.

Disclosure date for announcement on approval of the annual general meeting for investment in derivative financial instruments (if any)

The above "Proposal for Conducting Hedging Activities in 2024" was approved at the Company's general meeting of shareholders on June 28, 2024.

#### (3) Descriptions of investment in private equity funds

in USD'000

Name	Signing time of investment agreement	Investment purpose	Total proposed investment	Investment cost during the reporting period	Investment cost as of 12/31/24	Participation role	Capital contribution ratio as at 12/31/24 (%)	Whether control or exert significant influence over the fund	Account	Related parties or not	Fund underlying assets	Effect on profit for the reporting period	Accumulated effect on profit
А	March 2011		US\$1,000,000	-	16		1.27				Invest in integrated circuits and related	786	3,585
В	September 2014		RMB100,000,000	-	497		8.92				industries Invest in integrated circuits and related	(1,553)	21,213
C	September 2016		RMB13,000,000	-	43		3.61				industries Invest in strategic	(970)	5,852
D	May 2017		RMB30,000,000	-	1,588		3.00				emerging industries Invest in integrated circuits and related	(7,516)	1,631
E	March 2018		RMB100,000,000	-	1,651		9.05				industries Invest in integrated circuits and related	702	16,291
F	April 2018		RMB165,000,000	-	1,570		10.21		Financial		industries Invest in integrated circuits and related	(1,061)	3,399
G	June 2018	Financial	RMB50,000,000	-	459	Limited partner	16.53	No	assets at fair value	No	industries Invest in strategic	(1,578)	4,886
Н	August 2020	investment	RMB50,000,000	-	1,409		30.12		through profit or		emerging industries Invest in integrated	811	17,068
1	October 2021		RMB30,000,000	634	3,151		3.00		loss		circuits industry Invest in regional strategic emerging industries	132	703
J	November 2021		RMB200,000,000	-	27,821		24.84				Invest in strategic emerging industries	1,781	3,692
K	December 2021		RMB100,000,000	-	13,910		17.21				Invest in strategic	-	-
L	December 2022		RMB100,000,000	-	5,564		16.53				emerging industries Invest in strategic	378	378
М	October 2023		RMB7,500,000	-	1,043		15.00				emerging industries Invest in regional strategic emerging industries	-	-
N	May 2024		RMB200,000,000	8,422	8,346		33.15				Invest in integrated circuits and related industries	-	-
Total				9,056	67,068							(8,088)	78,698

#### (V) SIGNIFICANT ASSET AND EQUITY DISPOSAL

On March 26, 2024, the Company's subsidiary, SilTech Semiconductor (Shanghai) Corporation Limited ("SilTech Shanghai"), entered into a share transfer agreement ("Agreement") with Pan Shi Hong Kong Company Limited ("Pan Shi Hong Kong"). According to the Agreement, SilTech Shanghai intends to transfer its 228,833,996 shares ("Target Shares") of JCET Group Co., Ltd. ("JCET"), which are subject to unrestricted circulation, to Pan Shi Hong Kong or its affiliates at a price of RMB29 per share, with a total transfer consideration of RMB6,636.2 million (approximately US\$922.6 million) ("Transaction").

On August 22, 2024, SilTech Shanghai entered into a supplemental agreement to the Agreement ("Supplemental Agreement") with Pan Shi Hong Kong and Pan Shi Run Qi Information Management (Shenzhen) Co., Ltd. ("Pan Shi Run Qi"). According to the Supplemental Agreement, the purchaser of the Transaction changed from Pan Shi Hong Kong to Pan Shi Run Qi.

On November 12, 2024, the share transfer registration procedures for this Transaction were completed, and SilTech Shanghai no longer holds any shares of JCET. Based on this Transaction, the pre-tax gain and after-tax gain of the Company amounted to US\$112.1 million and US\$9.5 million, respectively (IFRSs).

This Transaction is based on the Company's own strategic development, which can optimise resource allocation and focus on the development of main business, and is not sustainable.

#### (VI) ANALYSIS OF PRINCIPAL CONTROLLED AND INVESTEE COMPANIES

#### 1. Major subsidiaries

The major subsidiaries of the Company are SMIC Shanghai, SMIC Beijing, SMIC Tianjin, SMNC, SMIC Shenzhen, SMSC, SMBC, SMOC and SMTC. The followings are the consolidated accounting data of the major subsidiaries:

in USD'000

Total assets	Equity	Revenue	Profit before tax	Profit for the year
51,607,166	27,819,025	8,020,883	897,947	921,124

For details of each of the major subsidiaries, please refer to Note 19 to the consolidated financial statements.

#### 2. Major associates

Name of company	Place of registration/ principal place of business	Business	Percentage of voting rights	Accounting treatment
Sino IC Leasing Co., Ltd. ("Sino IC Leasing")	Room 3205F, 32/F, No. 707 Zhangyang Road, China (Shanghai) Pilot Free Trade Zone	Focusing on finance leases in IC industry	8.17%	Equity method
United Nova Technology Co., Ltd. ("UNTC")	No.518 Linjiang Road, Yuecheng District, Shaoxing, Zhejiang	Providing foundry services of specialty process technology for wafer and module packaging	14.08%	Equity method
Ningbo Semiconductor International Corporation ("NSI")	Building 3, 4 and 5, No.335 Anju Road, Xiaogang street, Beilun District, Ningbo, Zhejiang	Focusing on the development of specialty process	14.83%	Equity method

## VI. DISCUSSION AND ANALYSIS OVER THE FUTURE DEVELOPMENT OF THE COMPANY (I) INDUSTRY LANDSCAPE AND TRENDS

The wafer foundry enterprises continue to distinguish themselves with more advantages on productivity improvement, product yield assurance, cost control, economies of scale, process platform development cycles, and intellectual property securities. More and more design companies and a certain amount of IDMs tend to establish close and long-term partnership with wafer foundry enterprises, in order to cope with the intensifying industry competitions.

From the perspective of applications, with a new round of intelligent technology application moving towards industrialisations, the semiconductor industrial transformation trend is preliminarily established. The intelligent technology application trend, including but not limited to the fields of home appliance, education, scientific research, business, industry, transportation and medical, etc., need a large amount of Logic, Analog, RF, Optoelectronic and Sensor devices. This mega trend will bring a new round of market growth for wafer foundry enterprises.

From the perspective of regional developing trend, the trend in localization within the semiconductor industry has become more and more obvious in recent years. Some countries and regions have been actively planning geographical layouts for localised capacity constructions, greatly encouraging local chains collaborations. These measures are to mitigate geopolitical restrictions impact to the globalised industry chains. Overall, the regional semiconductor industry development will obtain the opportunities from the advantages of near market, while also face the challenges of losing industrial resources mobility.

#### (II) DEVELOPMENT STRATEGIES OF THE COMPANY

The integrated circuit industry is a capital-intensive, technology-intensive, and talent-intensive high-tech industry, and integrated circuit manufacturing is the core link of the integrated circuit industry. SMIC is one of the leading foundries in the world and is also the front runner in integrated circuit manufacturing with leading process manufacturing capabilities, production capacity advantages and service supporting facilities in Chinese mainland.

SMIC adheres to the direction of internationalisation and marketization, is committed to the research and development and production capacity layout of high-quality specialty process technology platform, and is committed to continuous optimization and efficiency improvement of production, operation and related services, to provide better service to customers and achieve its own healthy growth and create long-term value for shareholders.

In addition to the integrated circuit foundry business, SMIC is also committed to creating a platform-based ecological service model, providing customers with one-stop supporting services such as design services and IP support, photomask manufacturing, and promoting the upstream and downstream cooperation of the integrated circuit industry chain, so as to provide customers with a full range of integrated circuit solutions together with partners in all links of the industry chain.

#### (III) BUSINESS PLAN

In the beginning of 2025, based on the extensive communication with industry chain partners, it is generally recognized that in 2025, except that AI is expected to continuously grow in a fast pace, demand is expected to be flat or grow moderately across other various fields in the market. The external environment has brought a certain degree of uncertainty to the second half of 2025, and industry competition is intensifying.

Based on the premise that there are no significant changes in the external environment, the Company's guidance for the year 2025 are: the revenue growth is expected to be higher than industry average in the same markets, and the capital expenditure is expected to be flat compared to that of previous year.

Facing the challenges and opportunities, the Company will target "strengthening, refining and scaling up SMIC", continue to build up capacity, support customers to expand the market, focus on quality and efficiency.

### **SECTION 5** • REPORT OF THE DIRECTORS

### I. BUSINESS OVERVIEW

The business overview and the future developments of the Group during the year are described in detail in "I. Discussion and Analysis on Business" and "VI. Discussion and Analysis over the Future Development of the Company" in "Section 4 Management Discussion and Analysis".

The Group has implemented internal controls and other risk management measures designed to mitigate the principal risks which the Group faces in its financial condition and operations. For details, please refer to "IV. Risk Factors" in "Section 4 Management Discussion and Analysis".

We are committed to protecting the environment and have in place various environmental protection, safety and health policies, as well as obtaining international standards certifications. We have complied with all relevant laws and regulations. For details, please refer to "Section 7 Environmental, Social Responsibility and Other Corporate Governance". The Company will publish a separate environmental, social and governance report on the websites of the Hong Kong Stock Exchange, SSE and the Company in accordance with the relevant Hong Kong Listing Rules and SSE related requirements.

### II. BOARD OF DIRECTORS

Members of the Board are elected or re-elected by the shareholders of the Company. The Board shall have the power at any time and from time to time to appoint any person to be a Director, either to fill a casual vacancy or as an addition to the existing Directors. Any Director so appointed by the Board in accordance with the preceding sentence shall hold office only until the first annual general meeting of the Company after his/her appointment and shall then be eligible for re-election at that meeting.

Please refer to "V. Particulars of Directors and Senior Management" in "Section 6 Corporate Governance" for details of members of the Board.

### III. SUBSIDIARIES

Please refer to Note 19 to the consolidated financial statements for details of the Company's interests in major subsidiaries as of December 31, 2024.

### IV. DIVIDENDS AND DIVIDEND POLICY

The Company has not declared or paid any cash dividends on the Ordinary Shares. For details, please refer to "XII. Profit Distribution Plan or Plan to Convert Capital Reserve into Share Capital" in "Section 6 Corporate Governance".

### V. SHARE CAPITAL

Movements in the share capital of the Company during the reporting period are set out in "Section 9 Changes in Shares and Information of Shareholders".

### VI. DISTRIBUTABLE RESERVE

The Company's reserves available for distribution to shareholders as of December 31, 2024 amounted to US\$6,173.1 million.

### VII. ISSUANCE OF EQUITY SECURITIES

Please refer to "II. Issuance and Listing of Securities" in "Section 9 Changes in Shares and Information of Shareholders" for details of issuance of equity securities.

### VIII. REPURCHASE, SALE OR REDEMPTION OF LISTED SECURITIES OF THE COMPANY

During the reporting period, neither the Company nor its subsidiaries had conducted any repurchase, sale or redemption of any ordinary shares (including sale of treasury shares (as defined under the Hong Kong Listing Rules)). As at December 31, 2024, there were no treasury shares held by the Company.

### IX. EQUITY-LINKED AGREEMENTS

The Company has made various stock incentive plans which subsist as of December 31, 2024 as set out in Note 35 to the consolidated financial statements.

### X. MATERIAL INVESTMENTS, ACQUISITIONS AND DISPOSALS

Please refer to "V. (V) Significant Asset and Equity Disposal" in "Section 4 Management Discussion and Analysis" for details of the Company's material investments, acquisitions and disposals during the reporting period.

### XI. CONNECTED TRANSACTIONS

Please refer to "IV. Significant Related and Connected Transactions" in "Section 8 Significant Events" for details of the Company's connected transactions.

### XII. RELATED PARTY TRANSACTIONS

Save as "XI. Connected Transactions" in this section, the Group entered into several transactions with multiple parties that are considered as "related parties" under the applicable accounting standards, and these transactions are not regarded as connected transactions under the Listing Rules of Hong Kong Stock Exchange.

Please refer to Note 39 to the consolidated financial statements for details of related party transactions.

### XIII. SUBSTANTIAL SHAREHOLDERS

Please refer to "III. Particulars of Shareholders and De Facto Controllers" in "Section 9 Changes in Shares and Information of Shareholders" for details.

### XIV. TAX RELIEF

The Company is not aware of any relief from taxation available to the shareholders by reason of their holding of the Shares of the Company.

### **SECTION 5 REPORT OF THE DIRECTORS**

### XV. ARRANGEMENT TO ACQUIRE SHARES OR DEBENTURES

Save as disclosed in "V. (IV) The Equity Incentives Granted to the Directors, Senior Management and Core Technicians during the Reporting Period" in "Section 6 Corporate Governance", at no time during the Reporting Period was the Company or any of its subsidiaries a party to any arrangement to enable the Directors to acquire benefits by means of the acquisition of shares in, or debentures of, the Company or any other body corporate.

## XVI. DIRECTORS' INTERESTS IN TRANSACTIONS, ARRANGEMENTS OR CONTRACTS OF SIGNIFICANCE

Save as disclosed in "IV. Significant Related and Connected Transactions" in "Section 8 Significant Events", no Director or entity connected with the Directors had a material interest, directly or indirectly, in any transaction, arrangement or contract of significance to the business of the Group to which the Company or any of its subsidiaries was a party during the reporting period.

### XVII. DIRECTOR'S SERVICE CONTRACTS

No Director proposed for re-election has a service contract which is not determinable by the Group with the Company or any of its subsidiaries within 1 year without payment of compensation, other than statutory compensation.

### XVIII. PERMITTED INDEMNITY PROVISION

Pursuant to the Articles of Association of the Company, subject to the provisions under relevant laws and regulations, every Director shall be indemnified by the Company against all losses or liabilities which the Directors may sustain or incur in or about the conduct of the Company's business or affairs or in the execution or discharge of his/her duties, powers, authorities or discretions.

The Company has taken out insurance against the liability and costs resulted from defending proceedings which may be brought against the Directors of the Company.

### XIX. EMOLUMENTS TO THE DIRECTORS

Please refer to "V. (III) Remunerations of Directors, Senior Management and Core Technicians" in "Section 6 Corporate Governance" for details.

### XX. EMOLUMENTS TO THE KEY MANAGEMENT

Please refer to "V. (III) Remunerations of Directors, Senior Management and Core Technicians" in "Section 6 Corporate Governance" for details.

### XXI. EMPLOYEES

Please refer to "XI. Particulars of Employees at the End of the Reporting Period" in "Section 6 Corporate Governance" for details.

### XXII. REMUNERATION POLICY

Please refer to "XI. Particulars of Employees at the End of the Reporting Period" in "Section 6 Corporate Governance" for details.

### XXIII. STOCK INCENTIVE SCHEMES

Please refer to "XIII. Information about the Company's Stock Incentive Plans, Employee Equity Incentive Plan or Other Employee Incentive Measures and Their Impacts" in "Section 6 Corporate Governance" for details.

### XXIV. PRE-EMPTIVE RIGHTS

The Company confirms there are no statutory pre-emptive rights under the law of the Cayman Islands.

### XXV. PUBLIC FLOAT

Based on publicly available information and within the Directors' knowledge, more than 25% of the Company's issued share capital was held by the public as of the date of this annual report.

### XXVI, MAJOR SUPPLIERS AND CUSTOMERS

Please refer to "V. (I) Analysis of Principal Businesses" in "Section 4 Management Discussion and Analysis" for details of the Group's major suppliers and customers.

### XXVII. COMPLIANCE WITH LAWS AND REGULATIONS

As far as the Board is aware, the Group has complied in all material aspects with the relevant laws and regulations that have a significant impact on the business and operation.

### XXVIII. AUDITORS

The financial statements of the Company have been audited by Ernst & Young

By order of the Board
Semiconductor Manufacturing International Corporation
Board Secretary/Company Secretary
Guo Guangli

### I. INTRODUCTION OF CORPORATE GOVERNANCE

The Company is committed to remaining an exemplary corporate citizen and maintaining a high level of corporate governance in order to protect the interests of its shareholders. The Company is committed to complying with the Corporate Governance Code (the "CG Code") as set out in Appendix C1 to the Hong Kong Listing Rules and has adopted a set of Corporate Governance Policy (the "CG Policy") since January 25, 2005 as its own code of corporate governance, which is amended from time to time (latest amended on February 10, 2022) to comply with the CG Code. In addition, the Company has adopted or put in place various policies, procedures, and practices in compliance with the provisions of the CG Policy. The Company had complied with all Code Provisions set out in the CG Code during the year ended December 31, 2024. The current corporate governance situation is as follows:

The Company, being a red chip company established in the Cayman Islands and listed on the Hong Kong Stock Exchange and the Science and Technology Innovation Board of the Shanghai Stock Exchange, has formulated the Articles of Association in accordance with the requirements of the laws of the Cayman Islands and taking into account the actual circumstances.

At the same time, the Company strictly complies with the Hong Kong Listing Rules and the SSE STAR Market Listing Rules, and has developed a well-established corporate governance structure. The general meeting of shareholders and the Board of Directors of the Company operate independently and effectively and perform their duties in accordance with the laws of the Cayman Islands, the Hong Kong Listing Rules, the SSE STAR Market Listing Rules, the Articles of Association and other regulations.

The standing special committees of the Board of Directors of the Company include the Audit Committee, the Compensation Committee, the Nomination Committee and the Strategic Committee, which assist the Board of Directors in discharging its functions in the areas of audit, compensation, nomination and strategy respectively.

In addition, the Company currently employs four professionals as independent non-executive Directors of the Company to participate in decision-making and supervision, so as to enhance the objectivity and scientificity of the decision-making process of the Board. The independent non-executive Directors of the Company have been performing their duties in accordance with the Hong Kong Listing Rules and the standards generally recognised by the Hong Kong securities market.

As there are no provisions in the Companies Act of the Cayman Islands for the establishment of a supervisor or a supervisory committee of a company, the Company does not have a supervisor or a supervisory committee. The independent non-executive Directors and the Audit Committee of the Company can effectively exercise a substantial part of the duties and powers of the supervisory committee as mentioned above.

# WHETHER THERE IS ANY MATERIAL DIFFERENCE BETWEEN THE REQUIREMENTS OF CORPORATE GOVERNANCE AND THE LAW, ADMINISTRATIVE REGULATION AND THE RELEVANT REGULATIONS OF THE CSRC ON LISTED COMPANY GOVERNANCE; IF THERE IS A MATERIAL DIFFERENCE, THE REASON SHOULD BE EXPLAINED

The Company is a red chip company established in the Cayman Islands and listed on the Hong Kong Stock Exchange and the SSE STAR MARKET. Its current corporate governance system is mainly formulated based on relevant laws, regulations and rules of the place of registration and listing of the Company, and compared with the current corporate governance model applicable to general A-share listed companies registered in China, there are certain differences. The details are as follows:

### (I) THE RIGHTS OF INVESTORS TO OBTAIN ASSET RETURNS

According to the relevant laws of the Cayman Islands and the provisions of the Articles of Association, upon approval of the profit distribution plan by the general meeting of shareholders, the Company may distribute dividends out of the Company's profits (whether realised or unrealised), share premium or other assets as may be permitted under the Companies Act of the Cayman Islands, which is more flexible than general A-share listed companies registered in China. In addition, there is no substantial difference between the Company's system for obtaining asset returns by investors and the requirements of domestic laws and regulations.

### (II) THE RIGHTS OF INVESTORS TO PARTICIPATE IN MAJOR DECISIONS

According to the Articles of Association, the remuneration of Directors of the Company, the issuance of general corporate bonds of the Company (excluding the issuance of securities that affect the Company's share capital such as convertible bonds), the Company's provision of guarantees to its consolidated enterprises (excluding those that constitute "connected persons" under the Hong Kong Listing Rules), the change in the use of the Company's proceeds (subject to applicable legal provisions) and other matters will be decided by the Board of Directors, whereas according to the requirements of the domestic market, the aforesaid matters of A-share listed companies are generally required to be submitted to the general meeting of shareholders for consideration.

Notwithstanding the above differences, according to the Articles of Association, the authority to consider major events of the Company, such as fundamental changes in the Company's business, changes in the total number of shares authorized to be issued and the total number of outstanding shares of the Company, amendments to the Articles of Association, re-election of Directors, determination of profit distribution and making up for losses, shall still be vested at the general meeting of shareholders.

In addition, there are certain differences between the Company's related (connected) transaction system and the arrangements applicable to general domestic A-share listed companies, mainly due to the fact that the criteria for the Company's related (connected) transaction submitted to the general meeting of shareholders for consideration are implemented with reference to the Hong Kong Listing Rules.

According to the Articles of Association, the Directors of the Company shall be appointed and removed by the general meeting of shareholders (except where the appointment or removal is permitted by the Board of Directors in the Articles of Association), and he/she shall be loyal and diligent when deliberating on the operation and management of the Company, and shall safeguard the interests of the Company and all shareholders. Therefore, the division of duties and powers between the general meeting of shareholders and the Board of Directors in the Articles of Association does not prejudice investors' rights to participate in major decisions of the Company.

Apart from the differences in corporate governance as mentioned above, there are certain differences in the Company's other relevant arrangements as compared with the general domestic A-share listed companies in terms of merger, demerger, acquisition, liquidation and dissolution of the Company. However, the current corporate governance model of the Company can ensure that the Company's level of protection of investors' rights and interests is generally not lower than the requirements of domestic laws and regulations.

### II. RED-CHIP STRUCTURE CORPORATE GOVERNANCE

### DIFFERENCES WITH DOMESTIC LAWS AND REGULATIONS ON RETURN ON ASSETS, PARTICIPATION IN MAJOR DECISION-MAKING, DISTRIBUTION OF RESIDUAL PROPERTY

The rights of the Company's investors in receiving asset returns and participating in major decisions differ to some extent from the requirements of domestic laws and regulations. For details, please refer to "I. Introduction of Corporate Governance" in "Section 6 Corporate Governance". There is no substantial difference in the rights of the Company's investors to obtain the distribution of residual property between the Company's Articles of Association and the requirements of domestic laws and regulations.

# DIFFERENT PROVISIONS OR ARRANGEMENTS FOR THE DUTIES OF THE BOARD AND INDEPENDENT DIRECTORS RESULTED IN THEIR INABILITY TO PERFORM THEIR DUTIES OR EXPRESS THEIR OPINIONS IN ACCORDANCE WITH THE PROVISIONS OF THE COMPANY

The independent non-executive Directors of the Company perform their duties in accordance with the Hong Kong Listing Rules. The requirements of the Hong Kong Listing Rules in respect of the qualifications, terms of reference and meeting mechanism of the independent non-executive directors differ to a certain extent when compared with the requirements for independent directors under domestic laws and regulations, such as the "Measures for the Administration of Independent Directors of Listed Companies" of CSRC, but there is no substantial difference in terms of safeguarding the interests of the Company as a whole and the protection of the legitimate rights and interests of small and medium shareholders.

### ADJUSTMENT OF APPLICATION OF INFORMATION DISCLOSURE REQUIREMENTS AND ONGOING SUPERVISION REGULATIONS OF SSE

For application matters applicable to the adjustment of the Company's information disclosure, please refer to the "Applications Applicable to Adjustment of Information Disclosure on the STAR Market of Semiconductor Manufacturing International Corporation and the Legal Opinion of AllBright Law Offices" dated February 5, 2021 of the Company.

According to the "Implementation Measures for Continuous Supervision of Domestic Shares or Depository Receipts Issued by Innovative Enterprises upon Listing (Trial)" issued by CSRC, the Company has summarised and disclosed remunerations of senior executives in the annual report, without affecting the integrity of information disclosure.

The applicable matters of the Company's continuous regulatory adjustment shall be implemented in accordance with the special provisions of red chip enterprises in Section 1 of Chapter 13 of the Listing Rules of the Shanghai Stock Exchange on the Science and Technology Innovation Board, unless otherwise stipulated by laws and regulations.

### III. SHAREHOLDER RIGHTS AND INVESTOR RELATIONS

### (I) SHAREHOLDER RIGHTS

### To convene an extraordinary general meeting

According to Article 57 of the Company's Articles of Association, members who individually or collectively hold not less than 10% of the voting rights, on a one vote per share basis, of the Company's Shares shall have the right to propose in writing the holding of an extraordinary general meeting to the Board.

### To submit enquiries to the Board

Enquiries may be submitted to the Board by contacting either Board Secretary/Company Secretary, or directly at an annual general meeting or an extraordinary general meeting. Questions on the procedures for putting forward proposals at an annual general meeting may also be raised to Board Secretary/Company Secretary by the same means. For detailed contact information of the Company, please refer to "I. Basic Corporate Information" and "II. Contact Persons and Contact Methods" in "Section 3 Corporate Profile and Principal Financial Indicators".

### To put forth proposals at an annual general meeting

According to Article 73 of the Company's Articles of Association, the Company's shareholders who may put a proposal at an annual general meeting of the Company must (1) be a member of record on both the date of giving of the notice by such shareholder and the record date for the determination of members entitled to vote at such meeting, holding individually or jointly of more than 3% (3% inclusive) of the issued outstanding shares with voting rights and (2) comply with the notice requirements, in each case, as specified in the Articles of Association.

Such shareholders may put forth proposals at an annual general meeting of the Company by submitting written notice to Board Secretary/Company Secretary. The procedures for shareholders to put forward proposals at an annual general meeting are also available upon request from Board Secretary/Company Secretary.

### (II) INVESTOR RELATIONS

The Company and the Board recognises the importance of maintaining open and frequent communications with its shareholders.

The key to effectively communicate with shareholders and investors is to release information about the Company in a timely manner. In addition to announcing annual and interim reports, the Company announces its quarterly financial results approximately 45 days after the end of each quarter. The Company holds public conference calls/webcasts regularly, during which the senior management reports the performance, the latest developments, and answers questions from participants. The Company also keeps communication with investors, fund managers, analysts and other investors through the Company's official website, WeChat official account, investor hotline and e-mail box, stock exchange investor relations interactive platform, announcements, general meetings of shareholders, earnings calls/webcasts, roadshows and reverse roadshows, investor and brokerage research, brokerage conferences, promotional materials, media interviews, and other legally effective channels, platforms and methods.

The Company holds general meeting each year and the shareholder circular is available to all shareholders in accordance with the Hong Kong Listing Rules and the Articles of Association and other relevant provisions. The circular and the accompanying materials shall set forth information relevant to the proposed resolutions. Separate resolutions are proposed at these annual general meetings on each substantially separate issue, including the re-election of individual Directors. The Chairman of the general meeting will announce the result of the on-site voting on each resolution. The final poll results will then be published in accordance with the requirements of the Hong Kong Listing Rules and STAR Market Listing Rules. Directors, members of the management, as well as the Company's external auditors, are present to answer questions from the shareholders at the date of the annual general meeting.

The Board has reviewed the implementation and effectiveness of the shareholders' communication policy, including the multiple communication channels for shareholders in place and the steps taken to handle shareholders' enquiries as above mentioned, and considered that the shareholders' communication policy has been properly implemented and effective.

### IV. INTRODUCTION OF GENERAL MEETINGS

Session	Date of convention	Inquiry index on the website on which the resolution(s) are published	Date of disclosure for publication of resolution(s)
The 2024 annual general meeting	June 28, 2024	The website of the Hong Kong Stock Exchange (https://www.hkexnews.hk)/The website of the SSE (https://www.sse.com.cn)	June 28, 2024/ June 29, 2024

At the annual general meeting of the Company, which was held through a combination of on-site meeting and online voting on June 28, 2024, the following resolutions were made:

- consider the 2023 annual report of the Company (including the audited consolidated financial statements and the reports of the Directors and the auditors of the Company for the year ended December 31, 2023);
- re-elect Dr. Liu Xunfeng as an executive Director, re-elect Dr. Chen Shanzhi as a non-executive Director, re-elect Dr. Fan Ren Da Anthony as an independent non-executive Director;
- re-appoint Ernst & Young and Ernst & Young Hua Ming LLP (Special General Partnership) as the 2024 auditors of the Company;
- approve the proposal on profit distribution for the year 2023;
- approve the engagement in hedging business by the Company and its subsidiaries;
- grant a general mandate to the Board to allot, issue, grant, distribute and otherwise deal with additional Common Shares in the Company (including any sale or transfer treasury Hong Kong Shares), not exceeding 20% of the total number of issued Shares of the Company (excluding any treasury Shares) as at the date of this Resolution;
- grant a general mandate to the Board to repurchase Hong Kong Shares of the Company, not exceeding 10% of the number of issued Hong Kong Shares of the Company (excluding any treasury Shares) as at the date of this Resolution:
- extend the mandate granted to the Board to allot, issue, grant, distribute and otherwise deal with additional Hong Kong Shares of the Company (including any sale or transfer treasury Hong Kong Shares), not exceeding the number of Hong Kong Shares repurchased by the Company.

### V. PARTICULARS OF DIRECTORS AND SENIOR MANAGEMENT

# (I) CHANGES IN SHAREHOLDING OF CURRENT AND RESIGNED DIRECTORS, SENIOR MANAGEMENT AND CORE TECHNICIANS AND THEIR REMUNERATIONS DURING THE REPORTING PERIOD

Unit: Share

											Unit: Share
Name	Position	Class of Director	Gender	Age <sup>(1)</sup>	Commencement date of the term <sup>(2)</sup>	Cessation date/ Re-election of the term <sup>(3)</sup>	Number of ordinary shares held at the beginning of the year <sup>(4)</sup>	Number of ordinary shares held at the end of the year <sup>(4)</sup>	Changes in shares held for the year	Reason for changes	Receiving remunerations from connected parties of the Company or not <sup>(5)</sup>
Liu Xunfeng	Chairman and Executive Director	Class II	Male	59	May 11, 2023	the date of 2027 annual general	-	-	-		No
Lu Guoqing	Non-executive Director	Class I	Male	62	May 13, 2021	meeting the date of 2026 annual general	-	-	-		Yes
Chen Shanzhi	Non-executive Director	Class II	Male	55	June 23, 2009	meeting the date of 2027 annual general	-	-	-		Yes
Yang Lumin	Non-executive Director	Class III	Male	45	November 10, 2022	meeting the date of 2025 annual general	-	-	-		Yes
Huang Dengshan	Non-executive Director	Class I	Male	57	November 7, 2024	meeting the date of 2025 annual general	-	-	-		Yes
Fan Ren Da Anthony	Independent Non-executive Director	Class II	Male	64	June 22, 2018	meeting the date of 2027 annual general	-	-	-		No
Liu Ming	Independent Non-executive Director	Class III	Female	60	February 4, 2021	meeting the date of 2025 annual general	-	-	-		No
Wu Hanming	Independent Non-executive Director	Class I	Male	72	August 11, 2022	meeting the date of 2026 annual general	-	-	-		No
Chen Xinyuan	Independent Non-executive Director	Class III	Male	60	November 7, 2024	meeting the date of 2025 annual general	-	-	-		No
Zhao Haijun	Co-Chief Executive Officer	_	Male	61	October 16, 2017	meeting —	_	_	_		No
Liang Mong Song	Co-Chief Executive Officer	_	Male	72	October 16, 2017	_	_	_	_		No
Guo Guangli	Senior Vice President Board Secretary and Company Secretary	-	Female	55	November 11, 2020	-	-	-	-		Yes
Wu Junfeng	Senior Vice President Person-in-charge of	-	Male	51	February 9, 2023	-	-	-	-		No
Zhang Xin	Finance Senior Vice President Core Technician	-	Male	59	April 30, 2020	-	80,000	142,000	62,000	Vesting and sale of STAR Market restricted shares	No
Jin Da	Senior Vice President	-	Male	49	June 30, 2022	-	40,000	40,000	-	munici restricted shares	No
Yan Dayong	Core Technician Vice President Core Technician	-	Male	46	June 30, 2022	-	35,000	-	-35,000	Vesting and sale of STAR Market restricted shares	No
Lau Lawrence Juen-Yee (retired)	Independent Non-executive Director	Class II	Male	80	June 22, 2018	June 28, 2024	-	-	-	market restricted strates	No
Total							155,000	182,000	27,000		

### Notes:

- (1) Age is calculated as of December 31, 2024.
- (2) The commencement date of the term refers to the earliest date of serving as a director, senior management and core technician in the Company.
- (3) The relevant Director shall retire from office at the relevant annual general meeting and, if eligible, offer himself/herself from reelection as a Director of the Company.
- (4) The number of ordinary shares held at the beginning or at the end of the year only refers to the A share holdings of the Company.
- (5) The related parties of the Company refer to the related parties defined in the SSE STAR Market Listing Rules.

### The Board of Directors

### **Executive Director**



Liu Xunfeng Chairman

### Non-Executive Directors







Chen Shanzhi



Yang Lumin



**Huang Dengshan** 

### Independent Non-Executive Directors



Fan Ren Da Anthony



Liu Ming



**Wu Hanming** 



Chen Xinyuan

Note: Above photos of Directors only include current Directors.

### Name

### Major working experience

The Board of Directors Liu Xunfeng Chairman, Executive Director

Dr. Liu Xunfeng serves as the Chairman of the Board and an executive director of the Company. He also serves as a director or Chairman of several subsidiaries of the Company. Dr. Liu concurrently serves as member of the 14th National Committee of the Chinese People's Political Consultative Conference. Dr. Liu has long tenured in large industrial group and has more than 30 years of experience in corporate management. He had successively served as the deputy chief engineer of the ethylene plant, deputy director of the investment engineering department, assistant to the general manager, and deputy general manager of SINOPEC Shanghai Petrochemical Co., Ltd., vice general manager of Shanghai Secco Petrochemical Company Limited, deputy general manager of Shanghai Chemical Industry Park Development Co., Ltd.(SCIP), deputy secretary of the Party Committee, president, secretary of the Party Committee and Chairman of Shanghai Huayi (Group) Co., Ltd., secretary of the Party Committee and Chairman of Shanghai Huayi Group Co., Ltd., Chairman of Shanghai Huayi Holding Group Co., Ltd., vice chairman and executive director of Semiconductor Manufacturing International Corporation, vice chairman of Shanghai Chemical Industry Park Development Co., Ltd.(SCIP), vice president of China Petroleum and Chemical Industry Federation. He has successively won the titles of Shanghai Industrial and Commercial Leader and Shanghai Outstanding Entrepreneur, etc.. Dr. Liu holds a Ph. D. in management science and engineering from Xi'an Jiaotong University, a Master's degree in business administration from China Europe International Business School, a Master's degree in chemical engineering from the Chemical Engineering Department of East China Institute of Chemical Technology (now known as East China University of Science and Technology), and he is a professorate senior engineer.

Lu Guoqing
Non-Executive Director

Mr. Lu Guoqing serves as a non-executive director of the Company. He is currently the secretary of the Party Committee and Chairman of CICT, the secretary of the Party Committee, Chairman, president of FiberHome Technologies Group Co., Ltd. and the secretary of the Party Committee, Chairman, general manager of Wuhan Research Institute of Posts and Telecommunications. Mr. Lu has long tenured in technology research and development and enterprise management positions. He has served as the main person in charge of the enterprise for many years and has rich experience in operation and management. Mr. Lu served as the Chairman of Fiberhome Communication Technologies Co., Ltd. and Wuhan Ligong Guangke Co., Ltd. Mr. Lu holds a Bachelor's degree in industrial instrumentation and automation from Tsinghua University and a Master's degree in management from Huazhong University of Science and Technology, and he is a professorate senior engineer.

Chen Shanzhi Non-Executive Director Dr. Chen Shanzhi serves as a non-executive director of the Company. Dr. Chen is the vice president, the chief engineer and the head of science and technology committee of CICT. Dr. Chen is also a fellow of IEEE, The Chinese Institute of Electronics, and China Institute of Communications. Dr. Chen has more than 30 years of experience in communication core technology breakthroughs, international standard development, and product development. Dr. Chen holds a Bachelor's degree from Xidian University, a Master's degree from China Academy of Posts and Telecommunications of the Ministry of Posts and Telecommunications, and a Ph.D. from Beijing University of Posts and Telecommunications.

Yang Lumin Non-Executive Director Mr. Yang Lumin serves as a non-executive director of the Company. Mr. Yang is currently the deputy secretary of the Party Committee, president and director of Sino IC Capital Co. Ltd. Mr. Yang worked in the International Finance Bureau, Investment Business Bureau, Personnel Bureau and Jiangsu Branch of China Development Bank, and China Development Bank Capital Co., Ltd.. He also served on the board of directors of China IC Fund and China IC Fund II. Mr. Yang obtained a Master's degree in finance from Peking University and is a senior economist.

Huang Dengshan Non-Executive Director Mr. Huang Dengshan serves as a non-executive director of the Company. He also serves as a director of certain subsidiaries of the Company. Since May 2015, Mr. Huang has been serving as the vice president of China IC Fund. Since September 2019, he has been serving as the vice president of China IC Fund II. Since August 2024, he has been serving as the vice president of China Integrated Circuit Industry Investment Fund (Phase III) Co., Ltd.. Mr. Huang served as the non-executive director of the Company from May 13, 2021 to May 11, 2023. Mr. Huang worked in the Budget Management Department, the Infrastructure Department and the Economic Development Department of the Ministry of Finance of the People's Republic of China from July 1989 to September 2014. Mr. Huang obtained a Bachelor's degree in Economics from Dongbei University of Finance and Economics.

Fan Ren Da Anthony Independent Non-executive Director Dr. Fan Ren Da Anthony serves as an independent non-executive director of the Company. Dr. Fan is the chairman of the board and managing director of AsiaLink Capital Limited. Dr. Fan is also an independent non-executive director of CITIC Resources Holdings Limited (1205.HK), Uni-President China Holdings Ltd. (0220.HK), Shanghai Industrial Urban Development Group Limited (0563.HK), Technovator International Limited (1206.HK), Neo-Neon Holdings Limited (1868.HK), Haitong Securities Co.,Ltd. (6837.HK), an executive director of Tenfu (Cayman) Holdings Company Limited (6868.HK) and a non-executive director of Hilong Holding Limited (1623.HK). Dr. Fan holds a Ph.D. in Economics. Dr. Fan is the Founding President of The Hong Kong Independent Non-Executive Director Association.

### Name

### Major working experience

Liu Ming Independent Non-executive Director Academician Liu Ming serves as an independent non-executive director of the Company. Academician Liu serves as a professor in Fudan University. She served as an assistant professor in University of Yantai, an associate professor, a professor in Institute of Microelectronics of the Chinese Academy of Sciences. During Academician Liu's 34-year career in the semiconductor industry, she has contributed to research in micro/nanofabrication, NVM device and circuit, modeling and simulation, and reliability. Academician Liu has published five Books and Chapters, more than 300 Journal papers, and more than 100 Conference Papers (including more than 40 keynote or invited papers). Academician Liu holds Bachelor and Master of Science degree in semiconductor from Hefei University of Technology, and Doctorate in material engineering from Beijing University of Aeronautics and Astronauts. She is an academician of Chinese Academy of Sciences and the Fellow of The World Academy of Sciences (TWAS) for the advancement of science in developing countries.

Wu Hanming Independent Non-executive Director Academician Wu Hanming, serves as an independent non-executive director of the Company. Academician Wu is an expert in microelectronics technology. Academician Wu is currently the dean of the School of Micro-Nano Electronics, Zhejiang University and an independent director of NAURA Technology Group Co., Ltd. (a company listed on Shenzhen Stock Exchange: 002371). He served as a senior engineer of Intel Corporation of the United States, a technical director, vice president of the R&D department and consultant of SMIC, and an executive director of EtownIP Innovation Design Service Center (Ningbo) Co., Ltd.. Academician Wu has been working in China's integrated circuit industry for a long time and has made outstanding contributions. Academician Wu has published 116 papers and has been granted 67 invention patents. Academician Wu was selected as the first "Beijing Scholar", and awarded the title of "the top 10 national outstanding scientists and engineers" and "national outstanding professional and technical talents", etc. He was also the chairman of the China Semiconductor Technology International Conference (CSTIC). Academician Wu holds Ph.D. from the Institute of Mechanics, Chinese Academy of Sciences and he is an academician of the Chinese Academy of Engineering.

Chen Xinyuan Independent Non-executive Director Professor Chen Xinyuan serves as an independent non-executive director of the Company. Professor Chen is currently a professor of accounting at Shanghai University of Finance and Economics, and is concurrently the director of the Guiding Committee on Education of Accounting of the Ministry of Education, the vice president of the Accounting Society of China and the president of the Accounting Society of Shanghai. He was formerly the vice president of the Shanghai University of Finance and Economics and the dean of the School of Accounting. Professor Chen has expertise in finance and accounting and corporate governance. He has been awarded the honorary titles of the first Outstanding Faculty Award of the Ministry of Education, the National "May 1" Labour Medal, Shanghai Model Worker, Shanghai Outstanding Communist Party Member, etc., and has been selected in the national "New Century Talents Project". Professor Chen obtained his master degree and doctorate degree in Economics (Accounting) from Shanghai University of Finance and Economics, and is a distinguished professor of the Ministry of Education's "Changjiang Scholars Program" and an expert with special allowances of the State Council.

#### Senior Management Liu Xunfeng

Biographical details are set out on page 42 of this annual report.

Zhao Haijun Co-Chief Executive Officer Dr. Zhao Haijun serves as Co-Chief Executive Officer of the Company. Dr. Zhao also serves as a director of certain subsidiaries and affiliated companies of the Company, and a director on the board of directors of Zhejiang Juhua Co., Ltd. (a company listed on Shanghai Stock Exchange: 600160). Dr. Zhao has more than 30 years of experience in semiconductor operations and technology development. Dr. Zhao served as an executive Director of the Company between 2017 and 2022, and served as the Chief Operating Officer and Executive Vice President of the Company, general manager of SMNC from 2010 to 2016. Dr. Zhao holds a Bachelor's and a Doctor's degree in Electronic Engineering from Tsinghua University and a Master of Business Administration (MBA) degree from the University of Chicago.

Liang Mong Song Co-Chief Executive Officer Dr. Liang Mong Song serves as Co-Chief Executive Officer of the Company. Dr. Liang has been engaged in the semiconductor industry for over 35 years. Dr. Liang owns over 450 patents and has published over 350 technical papers. Dr. Liang holds a doctor of philosophy degree in electrical engineering from the Department of Electrical Engineering and Computer Sciences at University of California, Berkeley. He is a Fellow of Institute of Electrical and Electronics Engineers.

Guo Guangli Senior Vice President, Board Secretary and Company Secretary Ms. Guo Guangli serves as a senior vice president, Board Secretary and Company Secretary of the Company. Ms. Guo is a member of the Sixth Session of the Review Committee of the Shanghai Stock Exchange and a guest advisor of Central University of Finance and Economics. Ms. Guo served as the member of the Party Committee, chief accountant of Datang Telecom Technology Industry Group, and also the Chairman of Datang Telecom finance company. Ms. Guo has rich experience in corporate governance, financial management and investment and financing projects of capital market. Ms. Guo holds a Bachelor of law degree from Beijing University of Aeronautics and Astronautics and a Master of accounting from the Central University of Finance and Economics. She is a Chinese Certified Public Accountant.

Name	Major working experience
Wu Junfeng Senior Vice President, Person-in-charge of Finance	Dr. Wu Junfeng serves as a senior vice president and Person-in-charge of Finance of the Company. He also serves as a director of certain subsidiaries of the Company. Dr. Wu is the master's tutor for Southwestern University of Finance and Economics, Central University of Finance and Economics, an expert of ACCA China Think Tank, an executive director of The Chinese Tax Institute, a contributing researcher of China Government Audit Research Center. Dr. Wu served as a member of the Standing Committee of the Party Committee, the chief accountant, the board secretary of China General Nuclear Power Corporation, the Chairman of CGN Finance Co., Ltd., a member of the leading group and the chief financial officer of New Hope Group Co., Ltd., and the Chairman of New Hope Finance Co., Ltd Dr. Wu has rich experience in financial management and capital market investment and financing projects. Dr. Wu holds a Ph.D. from Southwestern University of Finance and Economics. He is a member of ACCA, a Chinese Certified Public Accountant and an Advanced Level Accountant.
<b>Core Technicians</b> Zhao Haijun	Biographical details are set out on page 43 of this annual report.
Liang Mong Song	Biographical details are set out on page 43 of this annual report.
Zhang Xin Senior Vice President	Mr. Zhang Xin serves as a senior vice president of the Company. He also serves as a director or Chairman of several subsidiaries and affiliated companies of the Company. Mr. Zhang is currently Chairman of the Zhong Guan Cun IC Industry Alliance, and a member of the Expert Committee of the China Integrated Circuit Innovation Alliance (ICIA). Mr. Zhang has been working in the field of Integrated Circuit manufacturing for many years and has a long overseas working experience, serving successively as a high profile in TSMC and Global Foundries. Mr. Zhang received his Bachelor's and Master's degrees in Electronic Physics from the Department of Electronic Engineering at Tsinghua University.
Jin Da Senior Vice President	Mr. Jin Da serves as a senior vice president of the Company. Mr. Jin successively served in technical and management positions in research and development and multiple production departments of the Company. He has rich experience in the development of integrated circuit process technology. Mr. Jin holds a Bachelor's degree in materials engineering from Nanyang Technological University, Singapore, and a Master's degree in electrical engineering from the National University of Singapore.
Yan Dayong Vice President	Mr. Yan Dayong serves as a vice president of the Company. Mr. Yan successively served as the manager and director of process integration department, senior director and vice president of characteristic process research and development of the Company. He has rich experience in process integration and characteristic process technology research and development. Mr. Yan holds a Bachelor's degree and a Master's degree in engineering from the Department of Electronic Science and Technology of Xi'an Jiaotong University.

## (II) POSITIONS OF CURRENT AND RESIGNED DIRECTORS AND SENIOR MANAGEMENT DURING THE REPORTING PERIOD

### 1. Positions in shareholder entities

Name	Name of shareholder entities	Position held in shareholder entities	Commencement date of term <sup>(note)</sup>	Cessation date of term
Lu Guoqing	China Information and Communication Technology Group Co., Ltd.	Secretary of the Party Committee and Chairman of the Board	February 2021	-
Lu Guoqing	China Academy of Telecommunications Technology Co., Ltd.	Executive Director and General Manager	April 2021	-
Lu Guoqing	Datang Telecom Technology & Industry Holdings Co., Ltd.	Executive Director and General Manager	April 2021	-
Chen Shanzhi	China Information and Communication Technology Group Co., Ltd.	Vice General Manager	June 2018	-
Chen Shanzhi	China Academy of Telecommunications Technology Co., Ltd.	Vice General Manager	December 2017	-
Chen Shanzhi	Datang Telecom Technology & Industry Holdings Co., Ltd.	Senior Vice President	December 2009	-
Huang Dengshan	China Integrated Circuit Industry Investment Fund Co., Ltd.	Vice President	May 2015	-
Huang Dengshan	China Integrated Circuit Industry Investment Fund (Phase II) Co., Ltd.	Vice President	September 2019	-

### 2. Positions in other entities

z. Tositions in	other entities			
Name	Name of other entities	Position held in other entities	Commencement date of term (note)	Cessation date of term
Lu Guoqing	Wuhan Research Institute of Posts	Secretary of the Party Committee,	December 2017	-
Lu Guoqing	and Telecommunications FiberHome Technologies Group Co., Ltd.	Chairman, General Manager Secretary of the Party Committee, Chairman, President	August 2016	-
Yang Lumin	Wuhan Xinxin Semiconductor Manufacturing Co., Ltd.	Director	September 2021	February 2024
Yang Lumin	Yangtze Memory Technologies Holding Co., Ltd.	Director	September 2021	-
Yang Lumin	Yangtze Memory Technologies Co., Ltd.	Director	September 2021	-
Yang Lumin Huang Dengshan	Sino IC Capital Co., Ltd. China Integrated Circuit Industry Investment Fund (Phase III) Co., Ltd.	Director and President Vice President	February 2021 August 2024	-
Fan Ren Da Anthony	Haitong Securities Co., Ltd.	Independent Non-executive Director	October 2023	-
Fan Ren Da Anthony	Hilong Holding Limited	Non-executive Director	July 2022	-
Fan Ren Da Anthony	Tenfu (Cayman) Holdings Company Limited	Executive Director	May 2021	_
Fan Ren Da Anthony	Neo-Neon Holdings Limited	Independent Non-executive Director	August 2014	-
Fan Ren Da Anthony	China Development Bank International Investment Limited	Independent Non-executive Director	March 2012	March 2024
Fan Ren Da Anthony	Technovator International Limited	Independent Non-executive Director	September 2011	-
Fan Ren Da Anthony	Shanghai Industrial Urban	Independent Non-executive	July 2010	-
Fan Ren Da Anthony	Development Group Limited China Dili Group	Director Independent Non-executive Director	August 2008	December 2024
Fan Ren Da Anthony	Uni-President China Holdings Ltd.	Independent Non-executive Director	September 2007	-
Fan Ren Da Anthony Fan Ren Da Anthony	AsiaLink Capital Limited CITIC Resources Holdings Limited	Chairman and Managing Director Independent Non-executive Director	October 2003 August 2000	_ _
Liu Ming Wu Hanming	Fudan University Zhejiang ICsprout Semiconductor Co., Ltd.	Professor Chairman of the Board	January 2021 January 2021	– March 2025
Wu Hanming	BYD Semiconductor Company Limited	Independent Director	December 2020	December 2024
Wu Hanming	NAURA Technology Group Co., Ltd.	Independent Director	December 2019	-
Wu Hanming	Zhejiang University	Dean of the School of Micro- Nano Electronics	December 2019	-
Chen Xinyuan	Shanghai University of Finance and Economics	Professor	January 1988	-
Zhao Haijun	Toppan Sensing Electronics (Shanghai) Co., Ltd.	Vice Chairman of the Board	June 2017	-
Zhao Haijun	Brite Semiconductor (Shanghai) Co., Ltd.	Chairman of the Board	January 2017	May 2024
Zhao Haijun Guo Guangli	Co., Etd. China Fortune-Tech Capital Co., Ltd.	Director Director	November 2016 March 2024	=
Guo Guangli	Beijing Tianma Intelligent Control Technology Co., Ltd.	Independent Director	October 2021	August 2024
Lau Lawrence Juen-Yee (retired)		Independent Non-executive Director	September 2014	-
	Far EasTone Telecommunications Company Limited	Independent Non-executive Director	May 2005	June 2024

Note: The commencement date of term refers to the earliest date of holding the above positions of directors and senior managements in other entities.

### (III) REMUNERATIONS OF DIRECTORS, SENIOR MANAGEMENT AND CORE TECHNICIANS

### 1. Remunerations of Directors, senior management and core technicians

The Company has formulated Policy on Directors and Senior Management Remuneration, according to which, formal and transparent procedures are implemented to formulate remuneration packages for Directors and senior management. Remuneration level should be maintained at a reasonable level and sufficient to attract and retain Directors and senior management to run the Company successfully. No Directors or senior management should be involved in deciding his or her own remuneration.

The decision-making procedure for the remunerations of Directors and senior management

The remuneration of executive directors shall be approved by the Compensation Committee and reported to the Board in accordance with the Company's executive director remuneration policy and structure; the remuneration of non-executive Directors shall be proposed by the Compensation Committee to the Board and approved by the Board; the remuneration of senior management shall be determined according to the remuneration management policy formulated by the Company upon the approval of the Compensation Committee.

Whether Directors evade from discussions on their remuneration at the Board

remuneration at the Board
Details of the Compensation Committee issuing
recommendations on remuneration matters for
Directors and senior management

The basis for determining remunerations of Directors and senior management

Actual payment of remunerations of Directors and senior management During the reporting period, members of Compensation Committee fully discussed about remuneration matters for Directors and senior management, and formed a consensus. Policy on Director and Senior Management Remuneration

approved by the Board.

During the reporting period, remunerations of Directors, senior management and core technicians of the Company were in line with relevant remuneration policy and appraisal standards of the Company, and were granted in strict compliance with appraisal results. There were no events in violation of the remuneration management policy of the Company. The actual payment of remunerations was consistent with that as disclosed by the Company.

Total actual remunerations received by all Directors and senior management during the reporting period Total actual compensations received by core technicians during the reporting period

US\$5.7 million

US\$4.7 million

Note: Total remunerations before tax received from the Company during the reporting period of Directors, senior management and core technicians include basic salaries, bonus, allowances, subsidies, employee benefits and various insurance fees, provident funds and remunerations otherwise received from the Company, exclude share incentive received.

### 2. Remuneration to the Senior Management

The remuneration to the senior management for the year ended December 31, 2024 is as follows.

in USD'000

	2024
Salaries, bonus and benefits State-managed pension <sup>(Note)</sup>	5,346 41
Total	5,387

Note: The employees of the Group in Chinese Mainland participate in the pension insurance and unemployment insurance scheme administered by the local government. The Group contributes on a monthly basis to these schemes based on certain percentages of the salaries of the employees. After retirement, the local government is responsible for paying pensions to the retired employees.

## (IV) THE EQUITY INCENTIVES GRANTED TO THE DIRECTORS, SENIOR MANAGEMENT AND CORE TECHNICIANS DURING THE REPORTING PERIOD

- 1. Stock options of Directors and chief executives
- (1) 2014 Stock Option Plan Hong Kong Share

Unit: Share

Name	Position	Options grant date	Exercise price at grant date per share (HKD)	Unexercised number as of 1/1/24	Number of new grants during the reporting period	Lapsed number during the reporting period	Cancelled number during the reporting period	Exercised number during the reporting period	Weighted average closing price of Hong Kong Shares immediately before exercise dates (HKD)	Unexercised number as of 12/31/24	Closing price of Hong Kong Shares immediately before grant dates (HKD)	Exercisable period
Fan Ren Da Anthony	Independent Non- executive Director	9/13/2018 5/31/2021	8.57 24.50	187,500 32,877	-	-	-	-	-	187,500 32,877	8.35 24.15	9/13/2018-9/12/2028 5/31/2021-5/30/2031
Liu Ming	Independent Non- executive Director	5/31/2021	24.50	187,500	-	-	-	-	-	187,500	24.15	5/31/2021-5/30/2031
Zhao Haijun	Co-Chief Executive	9/7/2017	7.90	1,687,500	-	-	-	-	-	1,687,500	7.83	9/7/2017-9/6/2027
	Officer	5/25/2020 5/31/2021	18.10 24.50	219,706 277,149	-	-	-	_	-	219,706 277,149	16.92 24.15	5/25/2020-5/24/2030 5/31/2021-5/30/2031
Liang Mong Song	Co-Chief Executive Officer	5/25/2020	18.10	659,117	-	-	-	-	-	659,117	16.92	5/25/2020-5/24/2030
Lau Lawrence Juen-Yee (retired)	Independent Non- executive Director	5/31/2021	24.50	32,877	-	32,877	-	-	-	-	24.15	5/31/2021-5/30/2031
				3,284,226	-	32,877	-	-	-	3,251,349		

### 2. Restricted Share Units ("RSUs") of Directors and chief executives

(1) 2014 Equity Incentive Plan – Hong Kong Share

Unit: Share

Name	Position	RSUs grant date	Purchase price per share (HKD)	Held number as of 1/1/24	Unvested number as of 1/1/24	Number of new grants during the reporting period	Lapsed number during the reporting period	Cancelled number during the reporting period	Vested number during the reporting period	Weighted average closing price of Hong Kong Shares immediately before vesting dates (HKD)	Unvested number as of 12/31/24	Held number as of 12/31/24	Closing price of Hong Kong Shares immediately before grant dates (HKD)	Vesting period
Fan Ren Da Anthony	Independent Non- executive Director	4/1/2023	0.031	92,500	92,500	-	-	-	92,500	19.86	-	-	18.60	1/1/2023-1/1/2024
Liu Ming	Independent Non- executive Director	5/31/2021	0.031	63,750	63,750	-	-	-	63,750	14.08	-	-	24.15	2/4/2021-2/4/2024
Wu Hanming	Independent Non- executive Director	9/5/2022	0.031	185,925	185,925	-	-	-	91,575	16.58	94,350	94,350	15.00	8/11/2022-8/11/2025
Zhao Haijun	Co-Chief Executive Officer	5/25/2020 5/31/2021 4/8/2022 4/1/2023	0.031 0.031 0.031 0.031	86,603 138,050 401,538 79,782	21,651 69,025 301,154 79,782	- - -	-	-	21,651 34,512 100,385 47,870	16.78 16.78 16.78 15.16	34,513 200,769 31,912	34,513 200,769 31,912	16.92 24.15 16.80 18.60	3/1/2020-3/1/2024 3/1/2021-3/1/2025 3/1/2022-3/1/2026 4/1/2023-4/1/2025
Liang Mong Song	Co-Chief Executive Officer	5/25/2020 5/25/2020 4/8/2022 4/1/2023	0.031 0.031 0.031 0.031	86,603 173,205 401,538 79,782	43,302 301,154 79,782	- - -	-	-	43,302 100,385 47,870	16.78 16.78 15.16	200,769	200,769	16.92 16.92 16.80 18.60	3/1/2019-3/1/2023 3/1/2020-3/1/2024 3/1/2022-3/1/2026 4/1/2023-4/1/2025
Lau Lawrence Juen-Yee (retired)	Independent Non- executive Director	5/31/2021 4/8/2022 4/1/2023	0.031 0.031 0.031 0.031	32,877 92,500 92,500	92,500	- - -	- - -	- - -	92,500	19.86			24.15 16.80 18.60	6/22/2021-1/1/2022 1/1/2022-1/1/2023 1/1/2023-1/1/2024
				2,007,153	1,330,525	-	-	-	736,300		594,225	594,225		

### (2) 2024 Equity Incentive Plan – Hong Kong Share

Unit:Share

Name	Position	RSUs grant date	Consideration for the grant per share (HKD)	Held number as of 1/1/24	Unvested number as of 1/1/24	Number of new grants during the reporting period	Lapsed number during the reporting period	Cancelled number during the reporting period		Weighted average closing price of Hong Kong Shares immediately before vesting dates (HKD)	Unvested number as of 12/31/24	Held number as of 12/31/24	Closing price of Hong Kong Shares immediately before grant dates (HKD)	Vesting period
Liu Xunfeng	Chairman and Executive Director	4/1/2024	0.031	-	-	246,936	-	-	123,468	15.16	123,468	123,468	15.16	4/1/2024-4/1/2026
Fan Ren Da Anthony Liu Ming	Independent Non- executive Director Independent Non-	4/1/2024 7/1/2024 4/1/2024	0.031 0.031 0.031	- - -	- - -	45,492 47,008 83,908	- - -	- - -	45,492 - -	16.94 - -	47,008 83,908	47,008 83,908	17.12	1/1/2024-6/28/2024 7/1/2024-1/1/2025 2/4/2024-1/1/2025
Zhao Haijun	executive Director Co-Chief Executive Officer	4/1/2024	0.031	-	-	227,029	-	-	113,515	15.16	113,514	227,029	15.16	4/1/2024-4/1/2026
Liang Mong Song	Co-Chief Executive Officer	4/1/2024	0.031	-	-	227,029	-	-	113,515	15.16	113,514	227,029	15.16	4/1/2024-4/1/2026
Lau Lawrence Juen-Yee (retired)	Independent Non- executive Director	4/1/2024	0.031	-	-	45,492	-	-	45,492	16.94	-	-	15.16	1/1/2024-6/28/2024
				-	-	922,894	-	-	441,482		481,412	708,442		

Note: Please refer to "XIII. Information about the Company's Stock Incentive Plans, Employee Equity Incentive Plan or Other Employee Incentive Measures and Their Impacts" in "Section 6 Corporate Governance" for details of the performance targets, the fair value of the RSUs at the date of grant and the accounting standard and policy adopted in respect of the RSUs granted during the reporting period.

### 3. Type II Restricted Shares

### (1) 2021 STAR Market Restricted Share Incentive Scheme – A Share

Unit: Share

Name	Position	Restricted Shares grant date	Grant price per share (RMB)	Unvested number as of 1/1/24	Number of new grants during the reporting period	Lapsed number during the reporting period	Cancelled number during the reporting period	Vested number during the reporting period	Weighted average closing price of A Shares immediately before vesting dates (RMB)	Unvested number as of 12/31/24	Closing price of A Shares immediately before grant dates (RMB)	Vesting period
Zhang Xin	Senior Vice President, Core Technician	7/19/2021	20	144,000	-	-	-	80,000	45.85	64,000	54.86	7/20/2022-7/17/2026
Jin Da	Senior Vice President, Core Technician	7/19/2021	20	72,000	-	-	-	40,000	45.85	32,000	54.86	7/20/2022-7/17/2026
Yan Dayong	Vice President, Core Technician	7/19/2021	20	63,000	-	-	-	35,000	45.85	28,000	54.86	7/20/2022-7/17/2026
				279,000	-	-	-	155,000		124,000		

Note: Please refer to "XIII. Information about the Company's Stock Incentive Plans, Employee Equity Incentive Plan or Other Employee Incentive Measures and Their Impacts" in this section for the principle terms of the above-mentioned stock incentive plans.

# 4. The interests and rights of Directors and chief executives required to be disclosed under the Hong Kong Listing Rules

As at December 31, 2024, the interests or short positions of the Directors and the chief executive officer in the Shares, underlying Shares and debentures of the Company or any of its associated corporation (within the meaning of Part XV of the Hong Kong Securities and Futures Ordinance ("SFO")), which were notified to the Company and the Stock Exchange pursuant to Divisions 7 and 8 of Part XV of the SFO (including interests or short positions which they are taken or deemed to have under such provisions of the SFO), and as recorded in the register required to be kept under section 352 of the SFO or as otherwise notified to the Company and the Hong Kong Stock Exchange pursuant to the Model Code for Securities Transactions by Directors of Listed Issuers were as follows:

				Deriva	ntives		Percentage of aggregate interests to total issued
Name	Long/Short Position	Nature of Interests	Number of Ordinary Shares held	Options (Hong Kong Share) <sup>(2)</sup>	RSUs (Hong Kong Share) <sup>(2)</sup>	Total Interests (share)	share capital of the Company <sup>(1)</sup>
Executive Director Liu Xunfeng	Long Position	Beneficial Owner	123,468	-	123,468	246,936	0.003%
Non-executive Directors Lu Guoqing Chen Shanzhi Yang Lumin Huang Dengshan	_ _ _	_ _ _ _	- - - -	- - - -	- - - -	- - - -	- - - -
Independent Non-executi Directors Fan Ren Da Anthony Liu Ming Wu Hanming Chen Xinyuan	Long Position Long Position Long Position —	Beneficial Owner Beneficial Owner Beneficial Owner	450,869 - 91,575 -	220,377 187,500 - -	47,008 83,908 94,350	718,254 271,408 185,925	0.009% 0.003% 0.002%
<b>Co-Chief Executive Office</b> Zhao Haijun Liang Mong Song	ers Long Position Long Position	Beneficial Owner Beneficial Owner	275,200 318,973	2,184,355 659,117	494,223 459,710	2,953,778 1,437,800	0.037% 0.018%

### Notes

- (1) Based on 7,976,149,966 Shares in issue as at December 31, 2024.
- (2) As at December 31, 2024, the interests held by Directors and Co-CEOs were all in Hong Kong Shares. For details of options (Hong Kong Share) and RSUs (Hong Kong Share), please refer to "2014 Stock Option Plan-Hong Kong Share", "2014 Equity Incentive Plan-Hong Kong Share" and "2024 Equity Incentive Plan-Hong Kong Share" in this section.

### (V) EVALUATION MECHANISM FOR SENIOR MANAGEMENT AND THE ESTABLISHMENT AND IMPLEMENTATION OF INCENTIVE MECHANISM DURING THE REPORTING PERIOD

The Compensation Committee under the Board is responsible for formulating the remuneration policy of the Company's senior management personnel. In addition to the basic salary, the Company's senior management personnel are granted short-term and long-term incentives linked to the Company's performance. The appraisal spirit of the Compensation Committee under the Board is strictly implemented adhering to performance orientation by performing appraisal on senior management personnel on an annual basis.

### (VI) CHANGES IN DIRECTORS, SENIOR MANAGEMENT AND CORE TECHNICIANS OF THE COMPANY

Name	Position	Change	Reason for the change
Lau Lawrence Juen- Yee	Independent non- executive Director	Retirement	Professor Lau Lawrence Juen-Yee has retired as an independent non-executive Director, and ceased to be a member of each of the Audit Committee, the Compensation Committee, the Nomination Committee and the Strategic Committee of the Company since June 28, 2024.
Huang Dengshan <sup>(Note)</sup>	Non-executive Director	Appointment	Mr. Huang Dengshan was appointed as a Class I Director, a non-executive Director and a member of the Nomination Committee of the Company on November 7, 2024.
Chen Xinyuan (Note)	Independent non- executive Director	Appointment	Professor Chen Xinyuan was appointed as a Class III Director, an independent non-executive Director, the chairman of the Audit Committee, a member of the Compensation Committee and a member of the Nomination Committee of the Company on November 7, 2024.

Note: Mr. Huang Dengshan and Professor Chen Xinyuan obtained legal advice according to the requirements of Rule 3.09D of the Hong Kong Listing Rules on October 29, 2024 and September 23, 2024, respectively, and each of them has confirmed he understood the obligations as a director of a listed issuer.

Save as disclosed above, there were no changes in the members of the Board during the period from the date of the 2024 interim report to the date of this annual report. In addition to the disclosure in "V.(II) Positions of Current and Resigned Directors and Senior Management during the Reporting Period" in this section, there was no other change to any of the information required to be disclosed in relation to any Director pursuant to paragraphs (a) to (e) and (g) of Rule 13.51(2) of the Hong Kong Listing Rules during the period from the date of the 2024 interim report to the date of this annual report.

### VI. OVERVIEW OF THE BOARD

### (I) THE RESPONSIBILITY OF THE BOARD

As the core institution of corporate governance, the Board bears key decision-making and supervisory responsibilities. The Board is responsible to the shareholders of the Company, overseeing and managing the Company's affairs, and making decisions that are in line with the best interests of the Company. The Board exercises its powers directly or through its subordinate committees, participates in and is responsible for establishing the overall strategy of the Company, setting corporate objects and targets, and supervising the implementation process. The Board is responsible for supervising the Company's financial performance and accounting preparation, developing corporate governance systems and policies, and reviewing the Company's internal control system. The management of the Company is responsible for the implementation of the overall strategy of the Company and its daily operations and management. Each board member can consult or communicate with the senior management regarding the operations or financial situation of the Company.

### (II) THE COMPOSITON OF THE BOARD

As at the date of this report, the Board has 9 members, including 1 Chairman (executive Director), 4 non-executive Directors and 4 independent non-executive Directors. There are no relationships among members of the Board. The personal information of each Director is set out in "V. Particulars of Directors and Senior Management" in this section, and published on the Company's website.

Independent non-executive Directors account for at least one-third of the total number of Board members. On an annual basis, each independent non-executive Director confirms his or her independence to the Company, and the Company considers these Directors to be independent (as defined under Rule 3.13 of the Hong Kong Listing Rules).

Members of the Board have different professional backgrounds, and they actively provide their valuable experiences to the Board to promote the best interests of the Company and shareholders. Independent non-executive Directors are committed to ensuring that the Board safeguards the interests of all shareholders of the Company and ensures independence and objectivity.

### (III) THE CHAIRMAN AND THE EXECUTIVE OFFICER

For the year ended December 31, 2024, the roles of Chairman and Co-Chief Executive Officers are segregated. The role of Chairman is performed by Dr. Liu Xunfeng and the roles of Co-Chief Executive Officers are performed by Dr. Zhao Haijun and Dr. Liang Mong Song.

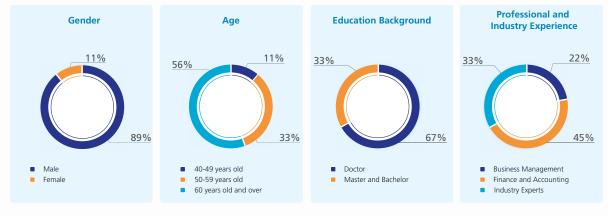
### (IV) PROCEDURE REGARDING THE APPOINTMENT AND RE-ELECTION OF DIRECTORS

In accordance with the Company's Article of Associations and related regulations, the Company has adopted the standard procedure regarding the appointment of Directors, setting forth the process by which individuals are appointed as members of the Board. Under the policy, the Board will consider, among other factors: (1) the skills, qualifications, experience, background and nationality of the nominee, including other directorships held in listed companies in the last three years and other major appointments; (2) any shares, class or number of shares in the Company held or beneficially owned by the nominee (if any); (3) board diversity; and (4) any other information relating to the nominee required to be disclosed in accordance with the rules of the Hong Kong Stock Exchange and the Shanghai Stock Exchange. The Board will decide whether to appoint such nominee to fill a casual vacancy on the Board or as an addition to the existing Directors, and then to appoint such nominee into one of the three classes of Directors as stipulated in the Articles of Association of the Company.

Directors appointed by the Board shall hold office only until the first annual general meeting of the Company after his appointment and shall then be eligible for re-election at that meeting. Directors may hold office until the expiration of their respective term upon an election passed at a general meeting by holders of a majority of the Company's issued shares being entitled to vote in person or by proxy at such meeting. The Board is divided into three classes with one class of Directors eligible for re-election at each annual general meeting of the Company. Each class of Directors (including all non-executive Directors) serves a term of three years.

### (V) BOARD DIVERSITY POLICY

The Board has adopted a Board Diversity Policy. The Board considers that a diversity of perspectives is beneficial to the Company and believes that a diversity of perspectives can be achieved through the consideration of factors such as a diversity of skills, professional and industry experience, cultural and educational background, ethnicity, length of service, gender and age. Board appointments will also be made on the principle of meritocracy and objective criteria, taking into account factors based on the Company's business model and specific needs from time to time. The Nomination Committee of the Board will give consideration to this policy when identifying qualified candidates to become members of the Board. The Board will review the Board Diversity Policy on a regular basis to ensure its effectiveness. Currently, the Company has met the diversity requirement under the Hong Kong Listing Rules. Directors of different genders exist in the Board.



### (VI) DIRECTORS' TRAINING AND DEVELOPMENT

All Directors should keep abreast of the responsibilities as a director, and of the conduct and business activities of the Company.

The Company is responsible for arranging its Directors to take adequate training and is responsible for the training expenses. Each newly appointed Director is provided with training with respect to such Director's responsibilities under the Hong Kong Listing Rules and the SSE STAR Market Listing Rules, as well as the Company's corporate governance policies and practices. The Company also provides each Director with ethics & compliance training, and arranges director trainings organized by relevant PRC institutions. The Board Secretary/Company Secretary maintains the training records of all Directors. In 2024, the Directors complied with Code Provision C.1.4 of the CG Code through participation in the above-mentioned continuous professional development and reading relevant materials and journals to develop and refresh their knowledge and skills.

### (VII) COMPLIANCE WITH THE MODEL CODE FOR SECURITIES TRANSACTIONS BY DIRECTORS OF LIST ISSUERS

The Company has developed Management System and Implementation Rules for Insiders which encompasses the requirements of the Model Code for Securities Transactions by Directors of Listed Issuers as set out in Appendix C3 to the Hong Kong Listing Rules (the "Model Code"). The Company, having made specific enquiry to all Directors, received confirmation that all Directors have complied with the Management System and Implementation Rules for Insiders of the Company and the Model Code throughout the year ended December 31, 2024.

All directors, senior management, and employees of the Company and its subsidiaries are also required to comply with the Management System and Implementation Rules for Insiders of the Company and relevant provisions stipulated by CSRC and SSE in relation to inside trading.

### (VIII) MECHANISMS TO ENSURE INDEPENDENT VIEWS AND INPUT ARE AVAILABLE TO THE BOARD

The Company has established mechanisms to ensure independent views and input are available to the Board. The mechanisms may be covered in the following aspects: (1) independent non-executive director's nomination process (e.g. independent non-executive director's time commitments and qualification), (2) number of independent non-executive directors and their time contribution, (3) evaluation of independent non-executive directors' contribution, and (4) other channels where independent views are available (e.g. directors' access to external independent professional advice to assist performance of their duties).

The Chairman of the Board holds meetings with the independent non-executive Directors without the presence of other Directors at least once a year.

The Board has reviewed the implementation and effectiveness of such mechanisms in 2024.

### (IX) CORPORATE GOVERNANCE FUNCTIONS

Pursuant to the Company's Corporate Governance Policy as amended in February 2022, the Board (or any of its committees) is responsible for performing the following corporate governance duties:

- to develop and review the Company's policies and practices on corporate governance;
- to review and monitor the training and continuous professional development of Directors and senior management;
- to review and monitor the Company's policies and practices on compliance with legal and regulatory requirements;
- to develop, review and monitor the code of conduct and compliance manual (if any) applicable to employees and Directors: and
- to review the Company's compliance with the code and disclosure in the Corporate Governance Report.

During the year ended December 31, 2024, the aforesaid corporate governance functions had been carried out by the Board pursuant to the Corporate Governance Policy.

### (X) PROCEEDINGS OF THE BOARD

The Board meets at least four times a year at approximately quarterly intervals and on such other occasions as may be required to discuss and vote upon significant issues affecting the Company. The Board Secretary/Company Secretary assists the Chairman in preparing the agenda for the Board meetings and also assist the Board in complying with applicable laws, rules and regulations. The relevant papers for the Board meetings are dispatched to Board members in accordance with the CG Code. Directors may include matters for discussion in the agenda if the need arises. Upon the conclusion of the Board meeting, minutes are circulated to all Directors for their review and comments prior to their approval of the minutes at the following or subsequent Board meeting. Furthermore, the Board has established the procedures pursuant to which a Director, upon reasonable request, may seek independent professional advice at the Company's expense in order for such Director to discharge his duties. Transactions in which any Directors are considered to have a conflict of interest which the Board has determined to be material are dealt with by physical Board meetings rather than written resolutions and the interested Directors are not counted in the quorum of such Board meetings and shall abstain from voting on the relevant matters.

### VII. PERFORMANCE OF DUTIES BY DIRECTORS

### (I) ATTENDANCE OF DIRECTORS AT BOARD MEETINGS AND GENERAL MEETINGS

For the year ended December 31, 2024, the Directors' attendance at the Board meetings and general meetings are set out below:

	Attendance at Board meetings						Attendance at the general	
Name of Director	Independent Director or not	Required attendance for the year (times)	Attendance in person (times)	Attendance by proxy (times)	Absence (times)	Attendance by way of teleconference (times)	Any failure in attending in person for two consecutive meetings	meetings Attendance (times)/Required attendance (times)
Liu Xunfeng	No	4	4	0	0	0	No	1/1
Lu Guoqing	No	4	4	0	0	1	No	1/1
Chen Shanzhi	No	4	2	2	0	0	No	1/1
Yang Lumin	No	4	4	0	0	1	No	1/1
Huang Dengshan	No	1	1	0	0	0	No	0/0
Fan Ren Da Anthony	Yes	4	4	0	0	0	No	1/1
Liu Ming	Yes	4	3	1	0	0	No	1/1
Wu Hanming	Yes	4	3	1	0	0	No	1/1
Chen Xinyuan	Yes	1	1	0	0	0	No	0/0
Lau Lawrence Juen-Yee (retired)	Yes	2	2	0	0	0	No	1/1

Number of Board meetings held in the year 4
Including: Number of physical meetings 3
Number of meetings held by way of teleconference 0
Number of meetings held in combination of physical meetings and teleconference 1

### (II) INFORMATION ON THE BOARD MEETINGS CONVENED DURING THE REPORTING PERIOD

For the year ended December 31, 2024, the Company held 4 board meetings and made 5 written resolutions and reviewed the proposals mainly including:

- 2023 annual report and 2024 interim report
- quarterly financial results announcements and quarterly guidance and other related proposals
- 2024 CAPEX plan of the Group
- 2024 company targets
- 2024 annual budget
- annual bonuses and Hong Kong Stock grant for non-executive directors
- the revision of Audit Committee Charter, Compensation Committee Charter and Nomination Committee Charter
- change of principal place of business and authorized representative in Hong Kong
- formulation of the management system of external auditors
- proposal for the re-appointment of auditors for 2024
- formulation of the management system for financial derivatives transactions
- conducting hedging activities in 2024
- re-election of directors
- general mandate to issue and repurchase Hong Kong Shares
- proposals of 2024 Annual General Meeting
- amendments to information disclosure management system
- amendments to management system of investor relations
- increase in the membership of the Audit Committee

### VIII. SPECIAL COMMITTEES OF THE BOARD OF DIRECTORS

The Board has established four special committees, including the Audit Committee, the Compensation Committee, the Nomination Committee and the Strategic Committee. Each special committee performs its respective duties and authorities entrusted by the Board in accordance with the charters of each special committee. The Company has disclosed the charters of the Audit Committee, the Compensation Committee and the Nomination Committee on the websites of the Company and the Hong Kong Stock Exchange in accordance with the requirements of the Hong Kong Listing Rules.

### (I) AUDIT COMMITTEE

### The responsibilities of the Audit Committee

The Audit Committee shall be mainly responsible for (1) supervising the accounting and financial reporting system and procedures of the Company; (2) reviewing the Company's financial statements and related disclosures; (3) supervising and evaluating the work of the Company's internal audit department and external auditors; (4) supervising the Company's risk management and internal control system.

The Audit Committee has reviewed the annual results of the Group for the year ended December 31, 2024.

#### Performance of the Audit Committee

As of the publication date of this annual report, the members of the Company's audit committee (the "Audit Committee") are Professor Chen Xinyuan (chairman of the Audit Committee), Dr. Fan Ren Da Anthony, Academician Liu Ming and Academician Wu Hanming.

According to Rule 3.21 of the Hong Kong Listing Rules, the Audit Committee shall comprise a minimum of three members. During the reporting period, the number of members of the Audit Committee fell below the minimum number required under Rule 3.21 of the Hong Kong Listing Rules due to the retirement of Professor Lau Lawrence Juen-Yee. The Company has appointed Academician Wu Hanming as a member of the Audit Committee within three months and re-complied with Rule 3.21.

During the year ended December 31, 2024, the Audit Committee held a total of 4 meetings and made 2 written resolutions. Details of the Directors' attendance at the Audit Committee meetings and the main proposals reviewed are set forth below:

Audit Committee	Actual attendance/ Required attendance (times)	Note
Independent Non-executive Directors		
Chen Xinyuan	0/0	Appointed as the chairman of the Audit Committee on November 7, 2024
Fan Ren Da Anthony	4/4	
Liu Ming Wu Hanming	4/4 1/1	Appointed as a member of the Audit Committee on September 27, 2024. The meeting on November 6, 2024 was attended by Academician Liu Ming as a proxy on his behalf
Lau Lawrence Juen-Yee (retired)	2/2	Retired as a member of the Audit Committee on June 28, 2024
The reviewed proposals mainly include:		20, 2024
• 2023 annual report and 2024 inter	rim report	

- quarterly financial results announcements and guidance
- proposal for re-appointment of Ernst & Young to provide non-audit services
- the Audit Committee's annual duty performance report in 2023
- special report on the deposit and actual use of raised funds in 2023
- the Company's assessment report on the performance of accounting firms in 2023
- formulation of the management system of external auditors
- re-appointment of auditors in 2024
- conducting hedging activities in 2024
- internal audit reports for 2023 and 2024 interim
- quarterly external auditor's report and 2024 audit plan
- 2024 risk management report

### (II) COMPENSATION COMMITTEE

### The responsibilities of the Compensation Committee

The Compensation Committee is mainly responsible for evaluating and reviewing (1) the compensation plan of the Company's Directors and senior management and (2) the Company's share scheme matters.

### Performance of the Compensation Committee

As of the publication date of this annual report, the members of the Company's compensation committee (the "Compensation Committee") are Dr. Fan Ren Da Anthony (chairman of the Compensation Committee), Mr. Lu Guoqing, Academician Liu Ming and Professor Chen Xinyuan.

During the year ended December 31, 2024, the Compensation Committee held a total of 3 meetings. Details of the Directors' attendance at the Compensation Committee meetings and the main proposals reviewed are set forth below:

Compensation Committee	Actual attendance/ Required attendance (times)	Note
Independent Non-executive Directors Fan Ren Da Anthony Liu Ming Chen Xinyuan Lau Lawrence Juen-Yee (retired)		Appointed as a member of the Compensation Committee on November 7, 2024 Retired as a member of the Compensation Committee on June 28, 2024
Non-executive Director Lu Guoqing The reviewed proposals mainly include:	3/3	

- annual performance bonus and the Hong Kong Stock grant for executive Directors and senior management
- the Hong Kong Stock grant plan for employees
- annual bonuses and the Hong Kong Stock grant for non-executive Directors
- compensation proposal for Director's re-election and appointment

# Summary of material matters relating to the share scheme reviewed by the Compensation Committee

### Grant RSUs under the 2024 Equity Incentive Plan

There were 8,737,798 RSUs granted to 437 grantees (including Directors and senior management of the Group) and 47,008 RSUs granted to Dr. Fan Ren Da Anthony (an independent non-executive Director) by the Company under the 2024 Equity Incentive Plan on April 1, 2024 and July 1, 2024, respectively. The vesting period of all or part of RSUs granted is shorter than 12 months because such grant of RSUs formed part of the grantees' remuneration and such grant was subject to the fulfillment of the relevant performance targets for the year 2023 and such conditions had been fulfilled as at the grant date, or the grant of RSUs formed part of the grantees' remuneration and the date of such grant would have been earlier if not for certain administrative requirements. The Compensation Committee approved such arrangements and believed that such arrangements aligns with the purpose of the 2024 Equity Incentive Plan as it retains and motivates the relevant grantees (including Directors and senior management) of the Group for their contributions to the growth and profits of the Company.

### Performance Target

The grant of RSUs shall be conditional upon the achievement of certain targets based on both the Company's and individual performance indicators, including but not limited to revenue, profit, project completion status and other relevant indicators. Each target can be presented on an absolute and/or relative basis.

### Clawback Mechanism

Any unvested RSUs will automatically lapse immediately under all circumstances, including but not limited to: (i) the relevant grantee's employment or service with the Group terminates for any reason, save for retirement, death, and disability and other special circumstances; (ii) the portion of the awards subject to vesting which had not been vested due to the failure to achieve certain vesting condition; or (iii) the portion of the awards subject to vesting which had not been vested due to violation of the internal code of the Group and had been subject to internal disciplinary action.

For details of the above-mentioned grant, please refer to the announcements of the Company dated April 1, 2024 and July 1, 2024.

### (III) NOMINATION COMMITTEE

### The responsibilities of the Nomination Committee

The Nomination Committee shall be mainly responsible for (1) identifing and recommending candidates suitable for serving as Directors; (2) making recommendations to the Board on the appointment and succession of Directors; (3) ensuring the Company has a Board of an effective size, structure and composition.

### **Nomination Policy**

This policy sets out the principles which guide the Nomination Committee of the Company to identify and evaluate a candidate suitably qualified to become a director of the Board and make recommendations to the Board on the selection of candidates nominated for directorships with reference to the formulated criteria. The Board is ultimately responsible for selection and appointment of new Directors.

#### Nomination Criteria

The Nomination Committee shall consider a number of factors in making nominations in accordance with the relevant requirements under the Hong Kong Listing Rules, including but not limited to the following:

- Skills and Experience: The candidate should possess the skills, knowledge and experience which are relevant to the operations of the Company and its subsidiaries.
- Diversity: Candidates should be considered on merit and against objective criteria, with due regard to the diversity perspectives set out in the Board Diversity Policy of the Company and the balance of skills and experience in board composition.
- Commitment: The candidate should be able to devote sufficient time to attend board meetings and participate in
  induction, trainings and other board associated activities. In particular, if the proposed candidate will be nominated
  as an independent non-executive director ("INED") and will be holding his/her seventh (or more) listed company
  directorship, the Nomination Committee should consider the reason given by the candidate for being able to devote
  sufficient time to the Board.
- Standing: The candidate must satisfy the Board, Hong Kong Stock Exchange and SSE that he/she has the character, experience and integrity, and is able to demonstrate a standard of competence commensurate with the relevant position as a director of the Company.
- Independence: The candidate to be nominated as an INED must satisfy the independence criteria set out in Rule 3.13 of the Hong Kong Listing Rules.

### Nomination Procedures

- If the Nomination Committee determines that an additional or replacement director is required, the Committee
  may take such measures that it considers appropriate in connection with its identification and evaluation of a
  candidate.
- 2. The Nomination Committee may propose to the Board a candidate as a nominee for election to the Board.
- 3. The Board may appoint the candidate as director to fill a casual vacancy or as an addition to the Board or recommend.
- The shareholders of the Company approve the election of candidate, who stands for election at the next following annual general meeting, as a director.

### Performance of the Nomination Committee

As of the publication date of this annual report, the members of the Company's nomination committee (the "Nomination Committee") are Dr. Liu Xunfeng (chairman of the Nomination Committee), Mr. Huang Dengshan, Dr. Fan Ren Da Anthony, Academician Wu Hanming and Professor Chen Xinyuan.

During the year ended December 31, 2024, the Nomination Committee held 2 meetings. Details of Directors' attendance at the Nomination Committee meetings and the main proposals reviewed are set forth below:

Nomination Committee	Actual attendance/ Required attendance (times)	Note
Executive Director	(cililia)	
Liu Xunfeng	2/2	
Independent Non-executive		
Directors	2.42	
Fan Ren Da Anthony	2/2	
Wu Hanming	2/2	
Chen Xinyuan	0/0	Appointed as a member of the Nomination Committee
1	4.44	on November 7, 2024
Lau Lawrence Juen-Yee (retired)	1/1	Retired as a member of the Nomination Committee on June 28, 2024
Non-executive Director		
Huang Dengshan	0/0	Appointed as a member of the Nomination Committee on November 7, 2024
The reviewed proposals mainly include	:	
re-election of Directors		

 appointment of non-executive Director, independent non-executive Director and adjustment of composition of Board committees

### (IV) STRATEGIC COMMITTEE

### The responsibilities of the Strategic Committee

The purpose of the Strategic Committee is to assist the Board and the management of the Company to evaluate and consider various strategic alternatives. The main responsibilities of the Strategic Committee include, among other things: (1) evaluate and consider any strategic alternative of the Company; (2) make recommendations to the Board on major matters of the Company and major investment and financing options; (3) contribute and participate in discussions with potential strategic partners with respect to strategic alternative; and (4) make recommendations to the Board and the management of the Company with respect to strategic alternative.

### Performance of the Strategic Committee

As of the publication date of this annual report, the members of the Company's strategic committee (the "Strategic Committee") are Dr. Chen Shanzhi (chairman of the Strategic Committee), Mr. Yang Lumin, Academician Liu Ming and Academician Wu Hanming.

During the year ended December 31, 2024, the Strategic Committee held 1 meeting. Details of Directors' attendance at the Strategic Committee meeting and the main proposals reviewed are set forth below:

3		
Strategic Committee	Actual attendance/ Required attendance (times)	Note
<b>Non-executive Directors</b> Chen Shanzhi Yang Lumin	1/1 1/1	
Independent Non-executive Directors Liu Ming Wu Hanming Lau Lawrence Juen-Yee (retired)	1/1 1/1 0/0	Retired as a member of the Strategic Committee on June 28, 2024
The reviewed proposals mainly includ	e:	
• evaluated the Compamy's strateg	gic planning	
• made recommendations to the B	oard and the Company's r	nanagement on strategic planning

# IX. DIRECTORS' RESPONSIBILITY FOR FINANCIAL REPORTING IN RESPECT OF FINANCIAL STATEMENTS

The Directors acknowledge their responsibilities for the preparation of the financial statements of the Company and the Group. The Directors, having made appropriate enquiries, consider that the Group has adequate resources to continue in operational existence for the foreseeable future and that, for this reason, it is appropriate to adopt the going concern basis in preparing the consolidated financial statements.

The statement by the auditors of the Company regarding their reporting responsibilities is set out in the independent auditor's report.

### X. COMPANY SECRETARY

As of the publication date of this report, Ms. Guo Guangli acts as the Company Secretary of the Company. The biographical detail of Ms. Guo Guangli is set out in "V. (I) Changes in Shareholding of Current and Resigned Directors, Senior Management and Core Technicians and Their Remunerations during the Reporting Period" of this section.

The Company Secretary reports to the Chairman of the Board. All Directors have access to the Company Secretary, who is responsible for assisting the Board in complying with applicable procedures regarding compliance matters. The Company Secretary continuously updates all Directors on the latest development of the Hong Kong Listing Rules and other applicable regulatory requirements to assist the Company's compliance with and maintenance of good corporate governance practices.

Pursuant to Rule 3.29 of the Hong Kong Listing Rules, Ms. Guo Guangli had taken no less than 15 hours of relevant professional training for the year ended December 31, 2024.

### XI. PARTICULARS OF EMPLOYEES AT THE END OF THE REPORTING PERIOD

### (I) PARTICULARS OF EMPLOYEES

Number of in-service employees of the Company Number of in-service employees of major subsidiaries Total number of in-service employees The number of retired employees whose expenses are borne by the Company and major	1 19,185 19,186
subsidiaries	-

#### Composition of professions

Type of profession	Number of persons by profession
Operation and production staff Research and development staff Marketing and sales staff Platform and support staff	15,382 2,330 256 1,218
Total	19,186

#### **Education level**

Type of education level	Number of persons
Doctorate Master Bachelor Junior college and below	756 5,515 7,305 5,610
Total	19,186

#### Gender level

Gender	Percentage (%)
Male	65.3
Female	34.7

The Company firmly believes that employees are the core driving force of sustainable development. The Group provides every employee with the freedom and space to develop in a safe and stable workplace that has an equal and diversified working atmosphere. Meanwhile, adhering to the people-oriented philosophy, the Group cares for the well-being of the employees, continues to improve welfare system, builds training systems, and sets up various employee communication channels. The Group recruits excellent talents extensively from all over the world through diversified recruitment channels, providing employment opportunities for talents with or without disabilities from different countries, ethnic groups, and cultural backgrounds. The Group encourages gender diversity across its workplace with maintaining workplace gender equality while building talent teams and firmly believes that a diversified talent pipeline will help for fuel innovative capacity into corporate development, improve scientific research efficiency and better meet the complex and diverse customer demands, thus driving the business growth.

During the reporting period, the Board was not aware of any mitigating factors or circumstances which make achieving gender diversity across the workforce (including senior management) more challenging or less relevant.

### (II) REMUNERATION POLICY

The Group pays employees in the form of fixed salary and performance incentives, based on the positions, abilities and performance of employees. Among them, the fixed salary is the part that employees enjoy according to their position, and attendance, etc. The performance incentives shall be issued according to the company's business achievement and the individual performance, and it will be assessed according to the company policy. According to the relevant national and local regulations, the Group pays social insurance and housing provident fund for employees on the job, and also provides employees with rich benefits, including company welfare paid annual leave, commercial insurance, welfare rental, meal allowance, etc.

### (III) TRAINING PROGRAMS

Adhering to the talent management concept of "creating the future with SMIC", the Company is committed to creating a talent training and development system with the characteristics of the integrated circuit industry and highlighting corporate values. It focused on management and professional technical talents, implemented hierarchical and classified training, and developed a talent team with excellent leadership and strong professional and technical capabilities, which laid a solid talent foundation for the realisation of the Company's long-term goals and achieved the common development of the industry, the Company and employees.

The Company built an international, professional, and systematic talent training and development system with reference to domestic and foreign first-class enterprises, established a Company's key and core talent pool by defining talent standards, building a talent evaluation mechanism and promoting talent inventory, while providing targeted training programs and courses for talents with different characteristics. In 2024, the Company conducted diversified training projects and courses in combination with offline teaching, online learning and team building. Training was completed nearly 500,000 person-time, with online and offline coverage rate achieving 100%.

## XII. PROFIT DISTRIBUTION PLAN OR PLAN TO CONVERT CAPITAL RESERVE INTO SHARE CAPITAL

### (I) FORMULATION, IMPLEMENTATION AND ADJUSTMENT OF CASH DIVIDEND POLICIES

### 1. Formulation and adjustment of profit distribution policy

To further improve the profits distribution mechanism, ensure the stability of the Company's profit distribution policy, enhance the transparency and operability of profit distribution decisions and protect the rights and interests of shareholders, the Company considered and approved the "Profit Distribution Policy of Semiconductor Manufacturing International Corporation" at a special general meeting held on June 1, 2020 in accordance with relevant provisions of relevant laws, regulations and regulatory documents, including the Securities Law of the People's Republic of China, the Notice of CSRC on Further Implementation of Cash Dividends of Listed Companies, Guidelines No.3 on the Supervision and Administration of Listed Companies — Distribution of Cash Dividends of Listed Companies and the SSE STAR Market Listing Rules, in combination with the Memorandum of Association and Articles of Association of Semiconductor Manufacturing International Corporation and the Company's own conditions.

### 2. Implementation of the profit distribution

During the reporting period, the Company strictly followed the Company's profit distribution policy.

### (II) SPECIAL EXPLANATION OF CASH DIVIDEND POLICY

Whether it resolutio	is in line with the provisions of the Company's Articles of Association or requirement of ns of the general meeting of shareholders	Yes
Whether the Whether the Whether the Whether sr	e standard and proportion of dividends are clear e relevant decision-making procedures and system are complete e independent Directors have performed their duties and played their roles nall and medium shareholders have opportunities to fully express their opinions and , whether their legitimate rights have been adequately protected	Yes Yes Yes Yes

# (III) PROVIDED THAT THE COMPANY HAS MADE PROFITS AND ITS PROFITS DISTRIBUTABLE TO ORDINARY SHAREHOLDERS ARE POSITIVE DURING THE REPORTING PERIOD, BUT NO CASH PROFIT DISTRIBUTION PLAN FOR ORDINARY SHARES HAS BEEN PROPOSED, THE COMPANY SHALL DISCLOSE IN DETAIL THE REASONS THEREFOR AND THE PLAN FOR THE USE OF UNDISTRIBUTED PROFITS

The Company expects to maintain a significant capital expenditure in 2025, which is expected to exceed 30% of the Company's latest audited net assets. As to the high demand for funding, the Company needs to reserve sufficient funds to meet the expansion of production capacity and the development of core business, fully ensuring the stable operation and healthy development of the Company.

Undistributed profits are mainly used for capacity expansion and the development of the Company's core business.

### (IV) CASH DIVIDEND FOR THE LAST THREE FINANCIAL YEARS

	in USD'000
Profit for the year attributable to owners of the Company in the consolidated financial statement for the latest financial year	492,748
Retained earnings in the parent's financial statement for the latest financial year	6,173,075
Cumulative cash dividend amount over the last three financial years (tax inclusive) (1)	_
Cumulative amount repurchased and cancelled over the last three financial years (2)	_
Aggregate amount of cash dividend and amount repurchased and cancelled over the last three financial years (3)=(1)+(2)	_
Average profit attributable to owners of the Company for the last three financial years (4)	1,071,072
Cash dividend payout ratio over the last three financial years (%)(5)=(3)/(4)	_
Cumulative R&D costs over the last three financial years	2,205,650
Proportion of cumulative R&D costs to cumulative revenue over the last three financial years (%)	10.2

# XIII. INFORMATION ABOUT THE COMPANY'S STOCK INCENTIVE PLANS, EMPLOYEE EQUITY INCENTIVE PLAN OR OTHER EMPLOYEE INCENTIVE MEASURES AND THEIR IMPACTS

### (I) THE OVERALL INFORMATION OF STOCK INCENTIVE

### . Stock incentive plans during the reporting period

Name of plan	Incentive method	Number of target shares (share) <sup>(1)</sup>	Percentage of target shares (%)(2)	Number of participants <sup>(3)</sup>	Percentage of participants (%)(4)	Price of target shares granted <sup>(5)</sup>
2014 Stock Option Plan 2014 Equity Incentive Plan 2021 STAR Market Restricted Share Incentive Scheme	Stock option Restricted Share Units Type II Restricted Shares	320,737,712 80,184,428 75,650,400	4.02 1.01 0.95	1,995 2,399 4,616	10.40 12.50 24.06	HKD13.35 HKD0.031 RMB20
2024 Equity Incentive Plan	Restricted Share Units	596,812,206	7.48	437	2.28	HKD0.031

#### Notes:

- (1) The number of target shares is the maximum number of ordinary shares can be granted under the stock incentive plans;
- (2) The percentage of target shares is the proportion of the target shares to the total share capital of the Company as at the end of the reporting period;
- (3) The number of participants is the total number of participants after deducting the duplicate participants;
- (4) The percentage of participants is the proportion of the number of participants to the number of persons of the Company as at the end of the reporting period;
- (5) The price of target shares granted is the weighted average price of the accumulated target shares granted under the plan as of the end of the reporting period. For details of price for each grant under the respective plan, please refer to "V. (IV) The Equity Incentives Granted to the Directors, Senior Management and Core Technicians during the Reporting Period" and the below disclosure under this section.

### 2. Implementation progress of the stock incentive during the reporting period

Unit: Share

Name of plan	Number of Stock Incentives granted at the beginning of the year	Number of newly granted Stock Incentives during the reporting period	Number of Stock Incentives to be vested/ exercised during the reporting period	Number of vested/ exercised Stock Incentives during the reporting period	Grant price/ exercise price	Number of Stock Incentives granted at the end of the year	Number of vested/ exercised Stock Incentives at the end of the year
2014 Stock Option Plan	66,879,993	-	18,778,001	4,940,425	Note <sup>(1)</sup>	66,879,993	30,236,519
2014 Equity Incentive Plan	71,928,257	-	4,888,123	4,888,123	HKD0.031	71,928,257	54,113,397
2021 STAR Market Restricted Share Incentive Scheme	64,787,032	-	14,788,120	14,749,957	RMB20	63,049,849	49,896,129
2024 Equity Incentive Plan	-	8,784,806	4,372,532	4,372,532	HKD0.031	8,784,806	4,372,532

### Note:

(1) The details of grant prices of each period are set out in the following information: 2014 Stock Option Plan.

As the 2004 Stock Option Plan was terminated on November 15, 2013, and the 2014 Stock Option Plan and the 2014 Equity Incentive Plan were terminated on November 10, 2023, there have been no stock options or awards available for grant under the respective plan since its termination. In addition, the Company had undertaken not to issue or grant further restricted shares under the 2021 STAR Market Restricted Share Incentive Scheme upon the effective date of the 2024 Equity Incentive Plan (i.e. November 10, 2023). Accordingly, under the aforesaid shares schemes, there were no stock options or awards available for grant at the beginning and the end of this period. Under the 2024 Equity Incentive Plan, there were 596,812,206 RSUs available for grant at the beginning of this period, and there were 588,027,400 RSUs available for grant at the end of this period.

There were no stock options available for exercise under the 2004 Stock Option Plan at the beginning of this period, therefore the Hong Kong Shares to be issued in accordance with such plan was nil.

During the year, the number of Hong Kong Shares that may be issued in respect of all options and awards granted under all Hong Kong Share schemes (including the 2014 Stock Option Plan, the 2014 Equity Incentive Plan and the 2024 Equity Incentive Plan) of the Company divided by the weighted average number of Hong Kong Shares in issue at the end of this period is 0.41%.

During the year, the number of A Shares that may be issued in respect of the awards granted under the A Share scheme (i.e. the 2021 STAR Market Restricted Share Incentive Scheme) of the Company divided by the weighted average number of A Shares in issue for this period is 0.66%.

During the year, there were no options or awards granted under the 2014 Stock Option Plan, the 2014 Equity Incentive Plan and the 2021 STAR Market Restricted Share Incentive Scheme. There were 8,737,798 RSUs granted under the 2024 Equity Incentive Plan on April 1, 2024 with fair value of HKD15.13 which was based on ordinary share price on the grant date. Such RSUs granted had been or will be vested in accordance with the vesting period as disclosed in the Company's announcement dated April 1, 2024. There were 47,008 RSUs granted under the 2024 Equity Incentive Plan on July 1, 2024 with fair value of HKD17.09, which was based on ordinary share price on the grant date. Such RSUs granted will be vested in accordance with the vesting period as disclosed in the Company's announcement dated July 1, 2024. For the performance targets for the RSUs granted during this period, please refer to "VIII. (II) Compensation Committee" in this section.

Please refer to Notes 4 and 35 to the consolidated financial statements for the relevant accounting standards and policies adopted for options and RSUs and the fair value on the grant date.

### (1) 2014 Stock Option Plan – Hong Kong Share

The Company's shareholders adopted the 2014 Stock Option Plan that became effective on November 15, 2013 when the 2014 Stock Option Plan was registered with the PRC State Administration of Foreign Exchange.

Movement of the options granted to employees of the Group (except Directors of the Company) under the 2014 Stock Option Plan during the year ended December 31, 2024 is as follows:

Unit: Share

Options grant date	Exercise price at grant date per share (HKD)	Unexercised number as of 1/1/24	Number of new grants during the reporting period	Lapsed number during the reporting period	Cancelled number during the reporting period		Weighted average closing price of Hong Kong Shares immediately before exercise dates (HKD)	number	Closing price of Hong Kong Shares immediately before grant dates (HKD)	Exercisable period
6/12/2014	6.40 8.50	9,167	-	167	-	9,000	16.70	-	6.40	6/12/2014-6/11/2024 11/17/2014-11/16/2024
11/17/2014 5/20/2015	8.30	727,921 35,916	_	74,440	_	653,481 33,000	24.08 17.22	2,916	8.60 8.20	5/20/2015-5/19/2025
5/25/2016	6.42	30,450	_	-	_	-		30,450	6.50	5/25/2016-5/24/2026
5/22/2017	8.48	6,937	-	-	-	-	-	6,937	8.35	5/22/2017-5/21/2027
9/7/2017	7.90	1,687,500	-	-	-	-	-	1,687,500	7.83	9/7/2017-9/6/2027
5/23/2018	10.51	3,922,970	-	61,200	-	1,213,850	25.40	2,647,920	10.40	5/23/2018-5/22/2028
9/12/2019	9.82	65,500	-	101 516	_	65,500	25.54	2 010 174	9.70	9/12/2019-9/11/2029
5/25/2020 9/9/2020	18.10 22.05	4,990,745	-	101,516	-	971,055	27.22	3,918,174	16.92 18.80	5/25/2020-5/24/2030 9/9/2020-9/8/2030
11/23/2020	23.00	8,851 2,371,581	_	8,851 87,725	_	619,223	27.96	1,664,633	22.75	11/23/2020-11/22/2030
5/31/2021	24.50	3,330,469	_	304,561	_	569,455	28.18	2,456,453	24.15	5/31/2021-5/30/2031
9/15/2021	23.18	262,000	_	-	_	81,600	26.11	180,400	22.95	9/15/2021-9/14/2031
11/19/2021	22.41	3,234,194	-	209,504	-	724,261	28.53	2,300,429	22.35	11/19/2021-11/18/2031
Total		20,684,201	-	847,964	-	4,940,425		14,895,812		

In accordance with the terms of the 2014 Stock Option Plan, the Board and the Compensation Committee may respectively approve to accelerate the vesting period of the stock options granted to the Directors of the Company and employees of the Group.

As the 2024 Equity Incentive Plan has been approved at the annual general meeting held on June 28, 2023 and the Board has resolved to terminate the 2014 Stock Option Plan, the 2014 Stock Option Plan shall become expired on the effective date of the 2024 Equity Incentive Plan. Upon termination of the 2014 Stock Option Plan, no further options may be offered, but the options granted before the termination shall be retained and continue to vest in accordance with, and subject to the terms of the 2014 Stock Option Plan.

Summary of the 2014 Stock Option Plan is as follows:

### **Purpose**

The purposes of the 2014 Stock Option Plan are to attract, retain and motivate employees and Directors of the Company; to provide a means of long-term incentives for their contributions to the growth and profits of the Company; and to allow such employees and Directors to participate in such growth and profitability.

### **Participants**

The Company's 2014 Stock Option Plan is administered by the Company's Compensation Committee. The Company's 2014 Stock Option Plan provides for the grant of options to the Company's employees, officers or Directors, or to a trust established in connection with any employee benefit plan of the Company.

Options granted under the 2014 Stock Option Plan may not be transferred in any manner other than by will or by the laws of descent and distribution, or pursuant to a domestic relations order or as determined by the Compensation Committee.

### Maximum number of shares

The number of Ordinary Shares available for issue under the 2014 Stock Option Plan shall not, in aggregate, exceed 320,737,712 Ordinary Shares (as adjusted according to the impact of the Share Consolidation), representing 4.02% of the issued Ordinary Shares as at the date of the annual report.

### Total number of shares available for issue

As at the date of the annual report, the total number of shares available for issue under the 2014 Stock Option Plan was 14,020,198 shares, representing approximately 0.18% of the issued shares of the Company.

### Maximum entitlement of each participant

The total number of options (including both exercised and outstanding) granted in any 12-month period to each participant may not exceed at any time 1% of the then issued and outstanding Ordinary Shares.

### Exercise period

The stock options granted shall be exercised within ten years from the grant date, subject to changes under the Hong Kong Listing Rules, as determined by the Compensation Committee of the Company.

### Vesting period

Options granted under the 2014 Stock Option Plan vest over a four-year period.

Options granted before January 1, 2018 and issued to new employees and then-existing employees available for subscription generally vest at a rate pursuant to which 25% of the shares shall vest on the first anniversary of the vesting commencement date, an additional 1/36 of the remaining shares shall vest monthly upon the second, third and fourth anniversary of the vesting commencement date, respectively.

Options granted after January 1, 2018 and issued to new employees and existing employees available for subscription generally vest at a rate of 25% upon the first, second, third and fourth anniversary of the vesting commencement date, respectively.

### Acceptance and payments

2014 Stock Option Plan does not provide for any payment upon application or acceptance of an option.

### Exercise price and the determination basis

The exercise price of stock options must be at least equal to the fair market value of the Ordinary Shares on the date of grant. Such fair market value will be the higher of (i) the closing price of the shares on the Hong Kong Stock Exchange's daily quotation sheet on the applicable date of grant (which must be a business day), and (ii) the average closing price of the shares on the Hong Kong Stock Exchange (as stated in the relevant daily quotation sheets of the Hong Kong Stock Exchange) for the five business days immediately preceding the date of grant subject to such changes from time to time to applicable Hong Kong Listing Rules, as determined by the Compensation Committee.

### Remaining life of the scheme

The 2014 Stock Option Plan will terminate ten years from the date of registration of the Plan with the PRC State Administration of Foreign Exchange, unless it is terminated earlier by the Board. The Board may amend or terminate the 2014 Stock Option Plan at any time without necessary of asking for shareholders' approval of the amendment unless required by applicable law. As the 2024 Equity Incentive Plan has taken effect on November 10, 2023, the 2014 Stock Option Plan was terminated on the same date.

### (2) 2014 Equity Incentive Plan – Hong Kong Share

The Company's shareholders adopted the 2014 Equity Incentive Plan that became effective on November 15, 2013 when the 2014 Equity Incentive Plan was registered with the PRC State Administration of Foreign Exchange.

Movement of the RSUs granted to employees of the Group (except Directors of the Company) under the 2014 Equity Incentive Plan during the year ended December 31, 2024 is as follows:

Unit: Share

RSUs grant date	Purchase price per share (HKD)	Unvested number as of 1/1/24	Number of new grants during the reporting period	Lapsed number during the reporting period	Cancelled number during the reporting period	number during the reporting	Weighted average closing price of Hong Kong Shares immediately before vesting dates (HKD)	as of	Closing price of Hong Kong Shares immediately before grant dates (HKD)	Vesting period
5/25/2020	0.031	355,750	-	2,816	-	352,934	16.80	-	16.92	3/1/2019-3/1/2024
11/23/2020	0.031	285,864	-	966	-	284,898	16.82	-	22.75	3/1/2020-9/29/2024
5/31/2021	0.031	690,810	-	37,963	-	337,088	16.71	315,759	24.15	10/16/2020-3/1/2025
9/15/2021	0.031	51,000	-	-	-	25,500	16.30	25,500	22.95	4/1/2021-6/10/2025
11/19/2021	0.031	778,489	-	39,360	-	384,395	16.77	354,734	22.35	3/1/2021-9/27/2025
4/8/2022	0.031	3,894,406	-	126,641	-	1,288,889	16.79	2,478,876	16.80	11/1/2021-3/1/2026
5/20/2022	0.031	89,978	-	-	-	29,993	16.45	59,985	15.88	1/4/2022-2/9/2026
9/5/2022	0.031	130,208	-	-	-	43,403	16.26	86,805	15.00	4/1/2022-6/28/2026
11/18/2022	0.031	375,256	-	26,820	-	125,086	16.84	223,350	17.40	8/29/2022-9/27/2026
4/1/2023	0.031	2,896,466	-	59,172	-	1,675,612	15.67	1,161,682	18.60	10/9/2022-1/16/2027
Total		9,548,227	-	293,738	-	4,547,798		4,706,691		

In accordance with the terms of the 2014 Equity Incentive Plan, the Compensation Committee may approve to accelerate the vesting period of the RSUs granted to the Directors of the Company and the employees of the Group.

As the 2024 Equity Incentive Plan has been approved at the annual general meeting held on June 28, 2023 and the Board has resolved to terminate the 2014 Equity Incentive Plan, the 2014 Equity Incentive Plan shall become expired on the effective date of the 2024 Equity Incentive Plan. Upon termination of the 2014 Equity Incentive Plan, no further RSUs may be offered, but RSUs granted before the termination shall be retained and continue to vest in accordance with, and subject to the terms of the 2014 Equity Incentive Plan.

Summary of the 2014 Equity Incentive Plan is as follows:

### Purpose

The purposes of the 2014 Equity Incentive Plan are to attract, retain and motivate employees and Directors of the Company, to provide a means of long-term incentives for their contributions to the growth and profits of the Company, and to allow such employees and Directors to participate in such growth and profitability.

### **Participants**

The Company's 2014 Equity Incentive Plan is administered by the Company's Compensation Committee. The Company's 2014 Equity Incentive provides for the grant of awards to the Company's employees, officers or Directors, or to a trust established in connection with any employee benefit plan of the Company.

Awards granted under the 2014 Equity Incentive Plan may not be transferred in any manner other than by will or by the laws of descent and distribution, or pursuant to a domestic relations order or as determined by the Compensation Committee.

### Maximum number of shares

The aggregate number of the Ordinary Shares available for award under the 2014 Equity Incentive Plan may not exceed 80,184,428 Ordinary Shares (as adjusted according to the impact of the Share Consolidation), representing 1.01% of the issued Ordinary Shares as at the date of the annual report.

#### Total number of shares available for issue

As at the date of the annual report, the total number of shares available for issue under the 2014 Equity Incentive Plan was 17,814,860 shares, representing approximately 0.22% of the issued shares of the Company.

### Maximum entitlement of each participant

The total number of RSUs (including both vested and outstanding) granted in any 12-month period to each participant may not exceed at any time 1% of the then issued and outstanding Ordinary Shares.

### Vesting period

Awards granted under the 2014 Equity Incentive Plan vest over a four-year or three-year period. Awards may vest based on time or achievement of performance conditions.

The RSUs issued before April 1, 2023 to new employees and existing employees generally vest at a rate of 25% upon the first, second, third and fourth anniversary of the vesting commencement date, respectively.

The RSUs issued after April 1, 2023 (included) to existing employees generally vest at a rate of 50%, 30%, 20% on the vesting commencement date and on the subsequent first and second anniversary, respectively.

### Acceptance and payments

Save as the purchase price below, the 2014 Equity Incentive Plan does not provide for any payment upon application or acceptance of RSUs.

### Purchase price and the determination basis

The purchase price of HKD0.031 per share awarded by vesting of the RSUs was determined by the Compensation Committee of the Company and subject to the applicable Cayman Islands laws.

### Remaining life of the scheme

The Board may amend or terminate the 2014 Equity Incentive Plan at any time without necessary of asking for shareholders' approval of the amendment unless otherwise required by applicable law. As the 2024 Equity Incentive Plan has taken effect on November 10, 2023, the 2014 Stock Option Plan was terminated on the same date.

### (3) 2021 STAR Market Restricted Share Incentive Scheme – A Share

On June 25, 2021, the Company's general meeting adopted the 2021 STAR Market Restricted Share Incentive Scheme.

Movement of restricted shares granted under the 2021 STAR Market Restricted Share Incentive Scheme to employees of the Group (except Directors of the Company) during the year ended December 31, 2024 is as follows:

Unit: Share

Restricted Shares grant date	Grant price per share (RMB)	Unvested number as of 1/1/24	Number of new grants during the reporting period	Lapsed number during the reporting period	Cancelled number during the reporting period	Vested number during the	Weighted average closing price of A Shares immediately before vesting dates (RMB)	Unvested number as of	Closing price of A Shares immediately before grant dates (RMB)	Vesting period
7/19/2021 6/21/2022	20 20	24,966,540 4,674,320	-	- -	1,309,263 427,920	13,210,397 1,539,560	45.62 49.77	10,446,880 2,706,840	54.86 45.68	7/20/2022-7/17/2026 6/22/2023-6/18/2027
Total		29,640,860	-	-	1,737,183	14,749,957		13,153,720		

Summary of the 2021 STAR Market Restricted Share Incentive Scheme is as follows:

### **Purpose**

The purposes of the scheme are to improve the Company's long-term incentive mechanism, attract and retain outstanding personnel, fully mobilise the enthusiasm of the Company's employees, effectively bond the interests of shareholders, the Company and core teams together, enable all parties to jointly pay attention to the long-term development of the Company.

### Scope of awardees

The total number of awardees for the first grant and reserved grant proposed under the Scheme represents approximately 24.06% of the Company's employees as of December 31, 2024. The Awardees include Directors, senior management, core technicians, middle and senior business management and key technical and business staff of the Company.

### Source of the restricted shares to be granted

The form of incentive adopted under the Scheme is Type II Restricted Shares. The source of all Restricted Shares under the Scheme will be A-share ordinary listed on the STAR market of the Shanghai Stock Exchange shares to be issued by the Company to the awardees.

### Number of restricted shares to be granted

The total amount of restricted shares available for award under the Scheme will not exceed 75,650,400 A-share ordinary shares, representing approximately 0.95% of the total issued share capital of the Company as at the date of the annual report. Among them, 67,535,200 restricted shares were granted as the first grant, representing approximately 90.00% of the total number of restricted shares under the Scheme and approximately 0.85% of the total issued share capital of the Company as at the date of the annual report. 8,115,200 restricted shares were reserved for the reserved grant, representing approximately 10.00% of the total number of restricted shares under the Scheme and approximately 0.10% of the total issued share capital of the Company as at the date of the annual report.

### Total number of shares available for issue

As at the date of the annual report, the total number of shares available for issue under the 2021 STAR Market Restricted Share Incentive Scheme was 13,153,720 shares, representing approximately 0.16% of the issued shares of the Company.

### Maximum entitlement of each awardee

The cumulative amount of the Company's shares granted to each awardee through all valid equity incentive plans shall not exceed 1% of the total share capital of the Company.

### Attribution arrangements under the scheme

The restricted shares granted under the scheme may be vested in tranches as per the agreed proportions of 30%, 25%, 25%, 20% upon the awardees satisfying the corresponding vesting conditions. A vest date must be a trading day within the validity period of the scheme, and shall not fall within the lock-up periods.

### Acceptance and payment

Save as the grant price below, the 2021 STAR Market Restricted Share Incentive Scheme does not provide for any payment upon application or acceptance of the Restricted Shares granted.

### Grant price and the determination basis

The grant price of the restricted shares for the first grant shall be RMB20 per Share. An awardee who has satisfied the conditions for grant and attribution may purchase A-share ordinary shares issued by the Company at such price. The grant price of the restricted shares for the reserved grant shall be the same as the grant price of the restricted shares for the first grant, i.e. RMB20 per share. The grant price was determined by comprehensive methodology which included the then average trading price of the RMB Shares listed on the STAR Market, the relevant PRC regulations and requirements on price determination and the incentive needs of the Company at the material time. For details of the determination basis, please further refer to the Company's circular dated June 8, 2021.

### Validity period of the scheme

The validity period of the scheme will commence from the grant date of the first grant, until the date on which all restricted shares granted to awardees have been vested or lapsed, such period shall not exceed 72 months.

### Performance assessment requirements at the Company level

The Company has selected the average revenue and the average EBITDA from 2018 to 2020 as the performance basis, and the growth rate of the definite proportion of the cumulative revenue and the cumulative EBITDA in 2021, 2022, 2023 and 2024 to the performance basis, the target value shall not be less than 22%, 152%, 291% and 440% respectively, the trigger value is not less than 19%, 145%, 276% and 415%.

Assessment model of comprehensive weight and stepped vesting is set accordingly, and the company-level vesting ratios in each year are comprehensively calculated based on the coefficients corresponding to the completion of the above two indicators.

### Performance assessment requirements at awardee's individual level

The assessment result of an awardee consists of two parts: personal punishment verification and personal performance assessment. Then, the number of shares for the year actually attributed to the Awardee will be determined as per the corresponding individual attribution ratio in the following assessment rating table:

Punishment verification results			No punishment record of demerit or above		nent record demerit or above
Individual attribution ratio			100%		0%
Performance assessment results	Α	В	C	C-	D\E
Individual attribution ratio	100%	100%	100%	80%	0%

For details of the STAR Market Incentive Scheme, please refer to the 2021 STAR Market Restricted Share Incentive Scheme (Draft) dated May 20, 2021 and the Announcement on Adjustment of Matters related to the 2021 STAR Market Restricted Share Incentive Scheme dated July 20, 2021 published on the website of SSE (https://www.sse.com.cn/).

### (4) 2024 Equity Incentive Plan – Hong Kong Share

The Company's shareholders adopted the 2024 Equity Incentive Plan that became effective on November 10, 2023 when the 2024 Equity Incentive Plan was registered with the PRC State Administration of Foreign Exchange.

Movement of the RSUs granted to employees of the Group (except Directors of the Company) under the 2024 Equity Incentive Plan during the year ended December 31, 2024 is as follows:

Unit: Share

RSUs grant date	Consideration for the grant per share (HKD)	Unvested number as of 1/1/24	Number of new grants during the reporting period	Lapsed number during the reporting period	Cancelled number during the reporting period		Weighted average closing price of Hong Kong Shares immediately before vesting dates (HKD)	number as of	Closing price of Hong Kong Shares immediately before grant dates (HKD)	Vesting period
4/1/2024	0.031	-	8,315,970	232,248	-	4,158,080	15.16	3,925,642	15.16	4/1/2024-4/1/2026
Total		-	8,315,970	232,248	-	4,158,080		3,925,642		

According to the terms of the 2024 Equity Incentive Plan, the Compensation Committee may approve the acceleration of the vesting period of RSUs granted to Directors of the Company and employees of the Group.

Summary of the 2024 Equity Incentive Plan is as follows:

### Purpose

The purposes of the 2024 Equity Incentive Plan are to attract, retain and motivate employees and Directors of the Company, to provide a means of long-term incentives for their contributions to the growth and profits of the Company, and to allow such employees and Directors to participate in such growth and profitability.

### **Participants**

The Company's 2024 Equity Incentive Plan is administered by the Company's Compensation Committee. The Company's 2024 Equity Incentive provides for the grant of awards to the Company's employees, officers or Directors, or to a trust established in connection with any employee benefit plan of the Company.

Awards granted under the 2024 Equity Incentive Plan may not be transferred in any manner other than by will or by the laws of descent and distribution, or pursuant to a domestic relations order or as determined by the Compensation Committee

### Maximum number of shares

The aggregate number of the Ordinary Shares available for award under the 2024 Equity Incentive Plan may not exceed 596,812,206 Ordinary Shares (as adjusted according to the impact of the Share Consolidation), representing 7.48% of the issued Ordinary Shares as at the date of the annual report.

### Total number of shares available for issue

As at the date of the annual report, the total number of shares available for issue under the 2024 Equity Incentive Plan was 592,439,674 shares, being the total number of (i) 4,412,274 shares to be issued upon 4,412,274 RSUs granted but not yet vested and (ii) 588,027,400 shares to be issued upon 588,027,400 RSUs that may be granted, which represented approximately 7.43% of the issued shares of the Company.

### Maximum entitlement of each participant

The total number of RSUs (including both vested and outstanding) granted in any 12-month period to each participant may not exceed at any time 1% of the then issued and outstanding Ordinary Shares.

### Vesting period

Awards granted under the plan shall vest no earlier than the first anniversary of the date on which the Award is granted. However, subject to the terms of the plan and the relevant rules under the compensation committee charter, the Compensation Committee may determine a shorter vesting period for such award at its discretion.

Part of employees of the Group participate in the Company's 2024 Equity Incentive Plan. The RSUs issued to participants by the Group generally vest at a rate of 50%, 30%, 20% on the vesting commencement date and on the subsequent first and second anniversary, respectively.

### Acceptance and payments

An award of RSUs shall consist of a promise of the Company to pay or deliver one or more Hong Kong Share(s) on a specified date for a consideration equivalent to the aggregate par value of the number of Hong Kong Share(s) granted to the eligible participants (the "Consideration") and the provision of services or such minimum payment as may be required by the applicable laws and rules or for such other consideration as the Compensation Committee may specify in connection with the grant. The Consideration shall be payable upon the acceptance of the grant of the RSUs but in any event no later than the date of vesting of the RSUs.

### Purchase price and the determination basis

The 2024 Equity Incentive Plan does not provide any purchase price for each Hong Kong Share awarded.

### Remaining life of the scheme

The 2024 Equity Incentive Plan will terminate ten years from the date of registration of the plan with the PRC State Administration of Foreign Exchange, unless it is terminated earlier by the Board. The Board may amend or terminate the 2024 Equity Incentive Plan at any time without necessary of asking for shareholders' approval of the amendment unless required by applicable law. As at the date of the annual report, the remaining life of the 2024 Equity Incentive Plan is approximately 8 years and 7 months.

### 3. Completion of stock incentive assessment indicators and the share-based payment recognised during the reporting period

in USD'000

Name of plan	Completion of assessment indicators at the Company level during the reporting period	Total share- based payment recognised during the reporting period
2014 Stock Option Plan 2014 Equity Incentive Plan 2021 STAR Market Restricted Share Incentive Scheme 2024 Equity Incentive Plan	N/A N/A 100% N/A	1,299 8,520 28,536 12,151
Total		50,506

### (II) RELEVANT SHARE INCENTIVE EVENTS THAT HAVE BEEN DISCLOSED IN THE PROVISIONAL ANNOUNCEMENTS AND WITH NO PROGRESS OR CHANGE IN SUBSEQUENT IMPLEMENTATION

### Summary of the event

Issue of ordinary shares pursuant to exercise of Restricted Share Units granted under the 2014 Equity Incentive Plan (adopted on June 13, 2013) other than by Directors of the Company on January 5, 2024. Issue of ordinary shares pursuant to exercise of Restricted Share Units

granted under the 2014 Equity Incentive Plan (adopted on June 13, 2013) other than by Directors of the Company on February 26, 2024 Issue of ordinary shares pursuant to exercise of Restricted Share Units

granted under the 2014 Equity Incentive Plan (adopted on June 13, 2013) other than by Directors of the Company on March 27, 2024. On April 1, 2024, the Company granted Restricted Share Units under the 2024 Equity Incentive Plan.

Issue of ordinary shares pursuant to exercise of Restricted Share Units granted under the 2014 Equity Incentive Plan (adopted on June 13, 2013) by Directors and non-directors of the Company on April 3, 2024.

Issue of ordinary shares pursuant to exercise of Restricted Share Units granted under the 2024 Equity Incentive Plan (adopted on June 28, 2023) other than by Directors of the Company on April 24, 2024.

Issue of ordinary shares pursuant to exercise of Restricted Share Units granted under the 2024 Equity Incentive Plan (adopted on June 28, 2023) by Directors and non-directors of the Company on May 28, 2024; Issue of ordinary shares pursuant to exercise of Restricted Share Units granted under the 2014 Equity Incentive Plan (adopted on June 13, 2013) other than by Directors of the Company on May 28, 2024.

Issue of ordinary shares pursuant to exercise of Restricted Share Units granted under the 2014 Equity Incentive Plan (adopted on June 13, 2013) other than by Directors of the Company on June 19, 2024.

On July 1, 2024, the Company granted Restricted Share Units under the 2024 Equity Incentive Plan.

Issue of ordinary shares pursuant to exercise of Restricted Share
Units granted under the 2024 Equity Incentive Plan (adopted on
June 28, 2023) by Directors of the Company on July 4,2024; Issue
of ordinary shares pursuant to exercise of Restricted Share Units
granted under the 2014 Equity Incentive Plan (adopted on June 13,
2013) other than by Directors of the Company on July 4, 2024.

2013) other than by Directors of the Company on July 4, 2024. On July 23,2024, the Board of Directors of the Company considered and approved the Proposal on the Third Attribution Period of the First Grant that Complies with the Attribution Conditions under the Company's 2021 STAR Market Restricted Share Incentive Scheme, the Proposal on the Second Attribution Period of the Reserved Grant that Complies with the Attribution Conditions under the Company's 2021 STAR Market Restricted Share Incentive Scheme and the Proposal on Lapsed Part of Restricted Shares under the 2021 STAR Market Restricted Share Incentive Scheme by way of written resolutions.

Issue of ordinary shares pursuant to exercise of Restricted Share Units granted under the 2014 Equity Incentive Plan (adopted on June 13, 2013) by Directors of the Company on September 4, 2024; Issue of ordinary shares pursuant to exercise of Restricted Share Units granted under the 2014 Equity Incentive Plan (adopted on June 13, 2013) other than by Directors of the Company on September 4, 2024.

On September 5, 2024, the Company completed the registration of shares of the Third Attribution Period of the First Grant and the Second Attribution Period of the Reserved Grant under the Company's 2021 STAR Market Restricted Share Incentive Scheme. The date of listing and circulation of the vested shares is September 11, 2024.

#### Inquiry index

Next day disclosure return on the Hong Kong Stock Exchange: January 5, 2024

Next day disclosure return on the Hong Kong Stock Exchange: February 26, 2024

Next day disclosure return on the Hong Kong Stock Exchange: March 27, 2024

For details, please see the GRANT OF RESTRICTED SHARE UNITS as disclosed on the website of the Hong Kong Stock Exchange (www.hkexnews.hk) on April 1, 2024

Next day disclosure return on the Hong Kong Stock Exchange: April 3, 2024

Next day disclosure return on the Hong Kong Stock Exchange: April 24, 2024

Next day disclosure return on the Hong Kong Stock Exchange: May 28, 2024

Next day disclosure return on the Hong Kong Stock Exchange: June 19, 2024

For details, please see the GRANT OF RESTRICTED SHARE UNITS as disclosed on the website of the Hong Kong Stock Exchange (www.hkexnews.hk) on July 1, 2024

Next day disclosure return on the Hong Kong Stock Exchange: July 4, 2024

For details, please see the Announcement on the Third Attribution Period of the First Grant and the Second Attribution Period of the Reserved Grant that Complies with the Attribution Conditions under the Company's 2021 STAR Market Restricted Share Incentive Scheme (2024-015), and the Announcement on the Void of Certain Restricted Shares under the 2021 STAR Market Restricted Share Incentive Scheme (2024-016), as disclosed on the website of the Shanghai Stock Exchange (www.sse.com.cn) on July 24, 2024

Next day disclosure return on the Hong Kong Stock Exchange: September 4, 2024

For details, please see the Announcement on the Vesting Results of the Third Vesting Period of the First Grant and the Second Vesting Period of the Reserved Grant of the 2021 STAR Market Restricted Share Incentive Scheme and Listing of Shares (2024-018), as disclosed on the website of the Shanghai Stock Exchange (www.sse. com.cn) on September 7, 2024,and Next day disclosure return on the Hong Kong Stock Exchange: September 6, 2024

Summary of the event	Inquiry index
Issue of ordinary shares pursuant to exercise of Restricted Share Units granted under the 2014 Equity Incentive Plan (adopted on June 13, 2013) other than by Directors of the Company on September 30, 2024.	Next day disclosure return on the Hong Kong Stock Exchange: September 30, 2024
Issue of ordinary shares pursuant to exercise of Restricted Share Units granted under the 2014 Equity Incentive Plan (adopted on June 13, 2013) other than by Directors of the Company on October 21, 2024.	Next day disclosure return on the Hong Kong Stock Exchange: October 21, 2024
Issue of ordinary shares pursuant to exercise of Restricted Share Units granted under the 2024 Equity Incentive Plan (adopted on June 28, 2023) other than by Directors of the Company on November 27, 2024; Issue of ordinary shares pursuant to exercise of Restricted Share Units granted under the 2014 Equity Incentive Plan (adopted on June 13, 2013) other than by Directors of the Company on November 27, 2024.	Next day disclosure return on the Hong Kong Stock Exchange: November 27, 2024
Issue of ordinary shares pursuant to exercise of Restricted Share Units granted under the 2014 Equity Incentive Plan (adopted on June 13, 2013) other than by Directors of the Company on December 9, 2024.	Next day disclosure return on the Hong Kong Stock Exchange: December 9, 2024

## XIV. CONSTRUCTION AND IMPLEMENTATION OF INTERNAL CONTROL SYSTEM DURING THE REPORTING PERIOD

### (I) RISK MANAGEMENT AND INTERNAL CONTROL

The Board is responsible for ensuring that the Group maintains sound and effective risk management and internal control systems and for overseeing management in the operating of such systems on an ongoing basis. The Internal Audit Department is responsible for evaluating the adequacy and effectiveness of the risk management and internal control structure of the Company. Under the Corporate Governance Code issued by the Hong Kong Stock Exchange, management should provide a confirmation to the Board on the effectiveness of such systems. The Group's risk management and internal control systems are designed to ensure the achievement of business objectives in operations, reliability and completeness of financial reporting and compliance with applicable laws and regulations. They are also designed to manage, rather than completely eliminate, risks impacting the Group's ability to achieve its business objectives. Accordingly, these systems can only provide reasonable but not absolute assurance that the financial statements do not contain a material misstatement or omission.

The Board supervises the management's designing, implementing and monitoring the risk management system to ensure the effectiveness of the risk management system. The implementation methods of the management are as follows:

- identifying risks, such as operational risk, strategy risk, market risk, legal risk and financial risk, etc.;
- assessing the identified risks by considering the impacts (including financial, reputation, business continuity & operational) and likelihoods of their occurrence; and
- designing, operating and monitoring internal control systems, and evaluating the effectiveness of implementation to mitigate and control such risks.

The Audit Committee under the Board has reviewed the effectiveness of risk management and internal control systems of the Group once a year and has required strengthening the comprehensive anti-fraud mechanism ensured that the risk management and internal control systems in place are effective.

### (II) INTERNAL AUDIT

Internal audit is an independent and objective assessment function to evaluate the effectiveness of and contribute to the improvement of risk management, internal control, and governance systems. The person in charge of the Internal Audit Department shall draw up the annual audit plan based on the risk assessment and submit the plan, the budget and the staffing plan to the Audit Committee and the Chairman for approval.

The Internal Audit Department shall check and investigate major problems identified by senior managers. Major internal control audit results, the management's corrective measures and the follow-ups of these measures will be reported to the Audit Committee, the Chairman and the Co-Chief Executive Officers. The audit report is reported to the Audit Committee semi-annually, and the Annual Internal Audit Plan shall be submitted to the Audit Committee within two months after each fiscal year end.

Responsibilities of the internal audit include:

- reviewing the management's internal control measures, providing reasonable assurance of the authenticity, accuracy
  and integrity of financial and operational information and ensuring the reliability and soundness of approaches for
  identification, measurement, classification and reporting;
- reviewing the internal control systems established or to be established, ensuring that the Company is currently
  in compliance with plans, procedures, systems, regulations and laws that have a significant impact on operations
  and reporting;
- reviewing the means of asset protection and verifying the existence of assets when appropriate;
- identifying major risks affecting the Company's achievement of business objectives, reporting related risks to the management and supervising the management to take appropriate protective measures;
- reviewing whether internal control measures supporting operation of the Company are effective, and putting forward suggestions on problems detected;
- ensuring that the work of internal and external auditors on internal control is coordinated; and
- assisting in establishing and improving the anti-fraud mechanism, identifying the key areas, key links and main contents of anti-fraud, and rationally concerning and reviewing possible fraud in the internal audit process.

The Internal Audit Department shall have an independent status within the Company and shall not be involved in the day-to-day operation management of the Company. The Internal Audit Department has no operating responsibility or authority over the departmental operations that it audits.

In conducting these audits, the Internal Audit has free and full access to all necessary functions, records, properties and personnel.

After completing the audit, all audit results shall be reported to the management, and the management will determine and implement necessary corrective measures to eliminate defects of the internal control system.

The person in charge of the Internal Audit Department may meet privately with the members of the Audit Committee, without the presence of members of the Company's management or the external auditors.

### (III) INSIDE INFORMATION

The Company formulated the Disclosure Management System for Information Disclosure, Management System and Implementation Rules for Insiders (the "Systems and Rules"). According to the Systems and Rules, the Company maintains and regularly reviews a scope list identifying factors which are likely to give rise to the emergence of inside information. The Company ensures that confidentiality agreements are signed by all relevant parties to a transaction that is likely to give rise to the emergence of inside information. The Company also adopts appropriate measures to maintain the confidentiality of the sensitive information, such as using project codes and restricting access to such information to a limited group of recipients on a need-to-know basis. The Company organizes periodic training as it deems necessary for employees who, because of their office or employment, are likely to be in possession of inside information in relation to the Company, to help them understand the Company's policies and procedures as well as their relevant disclosure duties and obligations.

# XV. THE MANAGEMENT AND CONTROL ON THE COMPANY'S SUBSIDIARIES DURING THE REPORTING PERIOD

The Company implements group integrated management, and uniformly manages the Company's standardized operation, personnel management, financial management, operation management, major event reporting and other matters.

### XVI. EXPLANATION OF THE INTERNAL CONTROL AUDIT REPORT

The Company will disclose the internal control audit report in accordance with the requirements of relevant laws, regulations and normative documents before April 30, 2025. Please take a notice on the relevant documents disclosed by the Company on the Shanghai Stock Exchange website (https://www.sse.com.cn) in the future.

### XVII. ETHICS COMPLIANCE

The Company's Code of Business Conduct and Ethics ("Ethics Code") applies to all employees, directors, contractors, consultants, agents and business partners, to ensure the company to comply with all applicable laws, regulations and standards of business conduct. The Company's Ethics Code is committed to anti-fraud, anti-corruption, compliance with public interest, protection of intellectual property, safety and environmental protection, etc.

The Ethics Compliance Office ("ECO") is an independent department under the Audit Committee of the Board, which is responsible for ethics compliance management and independent investigation, providing channels for reporting any potential violation on anonymous basis. The ECO reports to the Audit Committee from time to time.

The responsibilities of the ECO are formulating ethics compliance related policies and procedures, monitoring and ensuring that the professional ethics and business practices of the Company and its employees comply with the Company's Ethics Code, managing and maintaining the hotline clues, timely investigating any evidence of fraud, if there is suspect of illegal or criminal activities, pursuing legal action. The ECO is also responsible for organizing employees' ethics compliance training, improving their awareness of ethics compliance, and promoting ethics hotline.

### SECTION 7 • ENVIRONMENTAL, SOCIAL RESPONSIBILITY AND OTHER CORPORATE GOVERNANCE

## I. STATEMENT FROM THE BOARD ON THE ENVIRONMENTAL, SOCIAL RESPONSIBILITY AND OTHER CORPORATE GOVERNANCE

### **RESPONSIBILITY OF THE BOARD**

As a responsible corporate citizen, SMIC fully recognises the importance of environment, social and governance ("ESG") on the path to a shared development, and joins hands with all stakeholders to make the world a better place. SMIC's Board undertakes the ultimate responsibility for the ESG governance system, and is accountable for developing the Company's ESG strategy, goal setting and progress, as well as ESG performance.

An ESG Steering Committee is set under the Board to be responsible for the Company's ESG management. It formulates ESG strategy, objectives and direction by analyzing the internal and external environments, and deliberating corporate development strategy. The ESG Steering Committee leads and guides the ESG Committee in discussing, planning and promoting ESG-related issues, supervises ESG implementation across functional departments, so as to ensure legally compliant operation, and assists the Company in achieving ESG goals, reflecting how the Company cares for people, the environment and society. The ESG Steering Committee reviews the annual ESG Report and submits it to the Board for approval.

#### **ISSUE ANALYSIS**

Keeping abreast of the external environment and peer performance, the ESG Committee communicates closely with our internal and external stakeholders, identifies and assesses material issues, develops working plans based on ESG objectives, and reviews relevant progress regularly.

The ESG Committee is responsible for identifying, managing, overseeing and controlling the Company's ESG-related risks, as well as facilitating the decision-making of the Board by providing risk analysis. The Board of Directors is responsible for overseeing material issues.

### **DAILY IMPLEMENTATION**

An ESG Office has been set up at SMIC to optimize the ESG information collection system. Based on the nature of our business, the ESG Office analyses and formulates corresponding strategies, goals and action plans to promote a companywide ESG strategy and integrate it into our daily operation, thereby continuously improving our ESG governance ability.

### II. OVERALL ESG WORK ACHIEVEMENTS

### (I) ESG PRACTICES WITH INDUSTRY CHARACTERISTICS DURING THE YEAR

SMIC places a high priority on ESG information disclosure, adhering to industry-relevant ESG information disclosure standards. The Company prepares and publishes comprehensive ESG reports in alignment with international standards and industry guidelines, such as the Global Reporting Initiative (GRI) Sustainability Reporting Standards issued by the GRI and the Guidelines for Social Responsibility in the Electronics and Information Industry issued by China Electronics Standardization Association. Furthermore, SMIC actively supports and complies with the Responsible Business Alliance Code of Conduct, which is designed to ensure a safe working environment across the electronics supply chain, respectful and responsible treatment of employees, and environmentally accountable production processes.

SMIC is actively engaged in ESG-related initiatives within the industry, contributing to the green development of the semiconductor sector. For instance, the Company has actively embraced the United Nations Sustainable Development Goals, positioning green development as a core driver of its sustainable growth. Beyond its commitment to technological innovation and operational efficiency, SMIC takes energy conservation, emission reduction, and environmental protection as integral responsibilities, embedding these principles into every aspect of its daily operations.

Additionally, SMIC actively participates in industry seminars and collaborative exchanges, working with partners across the supply chain to reflect on past experiences and chart a roadmap for the industry's future. In these forums, SMIC actively shares its ESG practices and achievements while learning from the best practices of other companies, collectively advancing the ESG performance of the semiconductor industry.

### (II) ESG RATING PERFORMANCE DURING THE YEAR

ESG rating system	ESG rating agencies	Rating results of the Company for the current year
HSI ESG Index Wind ESG	Hang Seng Indexes Company Limited Wind Information Co., Ltd.	A+
China Securities Index	China Securities Index Co., Ltd.	A
CNI Index	Shenzhen Securities Information Co., Ltd.	AAA

### (III) TRACKING BY ESG THEMED INDEX FUNDS DURING THE YEAR

During the year, SMIC was included in the Hang Seng Corporate Sustainability Index, CSI 300 ESG Index and others. Funds tracking the relevant indices include Hang Seng Corporate Sustainability Index Fund, CSI 300 ESG Benchmark ETF and others.

### III. ENVIRONMENTAL INFORMATION

Whether relevant mechanisms for environmental protection have been established	Yes
Environmental protection funds invested in the reporting period	US\$296 million

### SECTION 7 ENVIRONMENTAL, SOCIAL RESPONSIBILITY AND OTHER CORPORATE GOVERNANCE

# (I) ENVIRONMENTAL PROTECTION STATUS OF THE COMPANY AND ITS MAJOR SUBSIDIARIES CLASSIFIED AS THE KEY POLLUTANT DISCHARGING COMPANIES ANNOUNCED BY THE ENVIRONMENTAL PROTECTION AUTHORITY

SMIC's subsidiaries including SMIC Shanghai, SMIC Beijing, SMIC Tianjin, SMIC Shenzhen, SMNC, SMSC, SMBC and SMOC are the key pollutant discharging companies.

### 1. Information on pollutant discharging

In 2024, none of the above companies have excessive emissions.

		Exhaust Gases			
Methods of emission	Discharged after treati	nent up to standard	Number and distribution of outlets	398 outlets on the roo	of and ground
Region	Туре	Name of main pollutants	Maximum emission concentration of exhaust gases (mg/m³)	Emission standard (mg/m³)	Compliance
Shanghai Region	Acid exhaust  Alkaline exhaust	Nitrogen oxides Fluoride Ammonia	17.3 1.46 22.5	150 1.5 No concentration limit	Achieve Achieve Achieve
Beijing Region	Organic exhaust Acid exhaust Alkaline exhaust	Non-methane hydrocarbon Nitrogen oxides Fluoride Ammonia	53.6 13.1 0.4 3.3	70 50 3 10	Achieve Achieve Achieve Achieve
Tianjin Region	Organic exhaust Acid exhaust	Non-methane hydrocarbon Nitrogen oxides Fluoride	2.7 37.2 1.0	10 50 9	Achieve Achieve Achieve
Shenzhen Region	Alkaline exhaust Organic exhaust Acid exhaust	Ammonia Non-methane hydrocarbon Nitrogen oxides Fluoride	1.5 13.8 18.0 0.6	100 20 120 9	Achieve Achieve Achieve Achieve
	Alkaline exhaust Organic exhaust	Ammonia Non-methane hydrocarbon	16.6 11.9	No concentration limit 20	Achieve Achieve

	Wastewater			
Methods of emission	Discharged through the pipe after treatment up to standard	Number and distribution of outlets	22 outlets in workshop	and non-workshop
Region	Name of main pollutants	Maximum emission concentration of wastewater (mg/L)	Emission standard (mg/L)	Compliance
Shanghai Region	Fluoride	12.1	20	Achieve
	Chemical Oxygen Demand (COD)	302.4	500	Achieve
	Ammonia nitrogen	32.2	45	Achieve
	Arsenic	0.0101	0.2	Achieve
Beijing Region	Fluoride	9.4	10	Achieve
	Chemical Oxygen Demand (COD)	239.0	500	Achieve
	Ammonia nitrogen	20.5	45	Achieve
	Arsenic	0.0323	0.1	Achieve
Tianjin Region	Fluoride	12.4	20	Achieve
	Chemical Oxygen Demand (COD)	229.0	500	Achieve
	Ammonia nitrogen	7.7	35	Achieve
Shenzhen Region	Fluoride	15.1	20	Achieve
	Chemical Oxygen Demand (COD)	244.7	500	Achieve
	Ammonia nitrogen	19.7	45	Achieve

### 2. Construction and operation of pollution prevention and control facilities

In 2024, SMIC can treat 194,169 m³ of wastewater and 550,675,920 m³ of exhaust gas per day, all pollution prevention and control facilities are in normal operation. 22 sets of acid exhaust treatment equipment, 7 sets of alkaline exhaust treatment equipment, 5 sets of organic exhaust treatment equipment and 3 sets of arsenic-containing exhaust treatment equipment are under construction. 1 set of ammonia-containing wastewater treatment system is under construction.

### 3. Environmental impact assessment and other administrative permissions for environmental protection of construction projects

The construction projects of all key pollutant discharging companies have completed the environmental impact assessment, and obtained the required environmental protection administrative permits according to the construction progress.

### 4. Environmental emergencies during the reporting period

To ensure environmental compliance, we regularly conduct external environmental audits and annual environmental monitoring. In addition, each plant has prepared a response plan for environmental emergencies and filed it with the local government, and regularly carried out environmental emergency drills according to the response plan. During the reporting period, SMIC had no environmental violations or was not fined for environmental violations.

# 5. Response plan for environmental emergencies

In accordance with the requirements of the environmental protection department, the above key pollutant discharging companies have all completed the preparation and filing of the Emergency Response Plan for Environmental Incidents (the "Plan"). All these units have carried out emergency drills for environmental emergencies in accordance with the requirements of the Plan.

# 6. Environmental self-monitoring program

The above key pollutant discharging companies have completed the preparation of the self-monitoring program in accordance with the requirements and completed regular monitoring according to the Plan. As of the end of the reporting period, the emission indicators of all units have reached the standard.

#### 7. Other environmental information that should be disclosed

The above key pollutant discharging companies have achieved certification of ISO 14001 environmental management system, ISO 14064 greenhouse gas emission verification system, ISO 50001 energy management system, and IECQ QC 080000 hazardous substance management system, and have effectively implemented them in accordance with the system requirements.

# (II) ADMINISTRATIVE PENALTY FOR ENVIRONMENTAL PROBLEMS DURING THE REPORTING PERIOD

None of the above key pollutant discharging companies were subject to administrative penalties for environmental problems during the reporting period.

# (III) THE INFORMATION OF RESOURCE ENERGY CONSUMPTION AND EMISSIONS

The following is the resource energy consumption and emissions information.

### 1. Emission of greenhouse gas

In 2024, total GHG emissions of the Group reached 3,009,944 tons of equilvalent CO<sub>2</sub>. The GHG emissions of per standard logic 8-inch equivalent wafer photomask layer reached 9.8 kg of equilvalent CO<sub>2</sub> in emission intensity.

# 2. Consumption of energy resource

In 2024, the total electricity consumption of the Group was 4,065 million kWh, and the energy consumption intensity was 12.08 kWh per standard logic 8-inch equivalent wafer photomask layer; the total natural gas consumption of the Group was 23,986 thousand m³, and the energy consumption intensity was 76.89 m³ per standard logic 8-inch equivalent wafer photomask layer; the total steam consumption of the Group was 282 thousand tons, and the energy consumption intensity was 0.86 kg per standard logic 8-inch equivalent wafer photomask layer; the total water consumption of the Group was 31,946 thousand tons, and the energy consumption intensity was 0.093 tons per standard logic 8-inch equivalent wafer photomask layer.

# 3. Discharge of waste and pollutants

In 2024, the Group have disposed 72,579 tons of general industrial solid waste, 94,876 tons of hazardous waste and 3,854 tons of domestic waste. The emission concentration and total amount of various pollutants have met the requirements of environmental permit.

# 4. The environmental management system of the Company

SMIC not only focuses on enterprise development and economic value creation, but also on environmental protection and making good use of resources and energy. We continue to implement improvement measures, fulfill our environmental protection responsibilities, and adhere to sustainable development.

Since the founding, we have set up the Environment/Safety/Hygiene Department, formulated the environmental protection, safety and health policy with reference to the ISO 14001 Environmental Management System, established the environmental protection management system, and implemented ISO 14001 Environmental Management System as well.

In accordance with laws, regulations and standards, and guided by environmental management policies, SMIC has systematically and normatively integrated environmental management practice into overall production and operations in aspects such as organizational structure, document control, operation control, supervision management, and continual improvement by planning, implementing, and operating environmental management projects.

We comply with over 100 applicable environmental protection laws or standards including the Environmental Protection Law of the People's Republic of China, the Water Pollution Prevention and Control Law of the People's Republic of China, the Law of the People's Republic of China on the Prevention and Control of Atmospheric Pollution, the Law of the People's Republic of China on Prevention and Control of Environmental Pollution by Solid Waste, and the Law of the People's Republic of China on Environmental Impact Assessment.

# (IV) MEASURES TAKEN TO REDUCE CARBON EMISSIONS DURING THE REPORTING PERIOD AND EFFECTS

Whether carbon reduction measures have been taken  $\mathsf{CO}_2$  equivalent reduction

Type of carbon reduction measures (such as the use of clean energy for power generation, the use of carbon reduction technology in the production process, and the development and production of new products that contribute to carbon reduction)

23,192 tons

44 projects including the upgrade project of organic waste gas treatment system, the replacement project of fans with low-energy motors, the system upgrade project of the ice machine, the optimization project of the fresh air system in humidification method, the cleaning project of the PCW system plate heat exchanger, the installation project of frequency converters on motors, and the energy-saving transformation project of the lighting system

# (V) RELEVANT INFORMATION THAT IS CONDUCIVE TO PROTECTING ECOLOGY, PREVENTING POLLUTION, AND FULFILLING ENVIRONMENTAL RESPONSIBILITIES

The environmental protection policy of SMIC emphasizes the optimal use of resources and energy, and the reduction of exhaust gas, greenhouse gases and hazardous waste emissions. We continue to implement improvement measures and the concept of sustainable development and fulfill environmental responsibility, to minimise the impact on the ecological environment. In 2024, SMIC Shanghai has obtained the title of "Shanghai Water Saving Enterprise", SMIC Tianjin has passed the "No Waste Factory" evaluation, SMNC has obtained the "Star of No Waste" certificate from the Beijing Economic-Technological Development Area, SMOC has obtained the logo of "Green 3-Star Certification" and SMIC Beijing has obtained the title of "Green Electricity Consumption Demonstration Enterprise" from the Beijing Economic-Technological Development Area.

# (VI) MEASURES TAKEN TO ADDRESS GLOBAL CLIMATE CHANGE AND THEIR EFFECTS

In the international context of increasingly severe global climate change, actively responding to climate change has become the key to achieving sustainable development of enterprises. SMIC adhered to the International Task Force on Climate-related Financial Disclosures guidelines and conducted a comprehensive and in-depth assessment of the Company's climate risks. We not only identified the potential impact of climate change on our operations, supply chain stability and long-term financial performance, but also developed a transition plan to address climate-related risks and opportunities, and implemented a series of concrete and effective responses.

As a leader in the semiconductor industry, SMIC has always regarded green development as the core driving force for its sustainable development. The Company actively practices the concept of green operation, not only committed to technological innovation and production efficiency improvement, but also regards energy conservation, emission reduction and environmental protection as its own responsibility, deeply integrating them into every aspect of our daily operation. By adopting advanced energy-saving technologies and equipment and optimizing production processes, SMIC has effectively reduced energy consumption and carbon emissions, demonstrating its strong determination to combat climate change.

# IV. PERFORMANCE OF SOCIAL RESPONSIBILITIES

#### (I) PRINCIPAL BUSINESS SOCIAL CONTRIBUTION AND INDUSTRY KEY INDICATORS

# 1. Principal business social contribution

In terms of logic IC, SMIC is representing the leading level of independent R&D of integrated circuit manufacturing technology in Chinese Mainland. In terms of specialty technologies, SMIC has successively launched the leading specialty technologies for segmented market in Chinese Mainland, and cooperated closely with customers, effectively understood the demands and development of end-user companies and the entire system industry, and has done its best to meet customer demand.

In addition to the IC foundry business, SMIC is also committed to creating a platform-based ecological service model, providing customers with one-stop supporting services such as design services and IP support, photomask manufacturing, and promoting the upstream and downstream cooperation of the integrated circuit industry chain, so as to provide customers with a full range of integrated circuit solutions together with partners in all links of the industry chain.

With excellent R&D technical strength, strong manufacturing capability, well-established supporting service system, and rich market practical experience, SMIC has formed prominent brand effects, obtained sound industry recognition, and accumulated a wide range of domestic and foreign customer resources. The Company has carried out in-depth cooperation with many well-known IC design companies and system manufacturers at home and abroad, and has won general recognition and good feedback from customers.

# 2. Industry key indicators

### (1) Number of intellectual property

By the end of 2024, SMIC filed 20,108 patent applications in total, of which 13,964 were granted. SMIC is leading the Chinese Mainland semiconductor industry in terms of the numbers of applied and granted patents.

# (2) Shipments, wafer production capacity

In 2024, the Group's shipments were 8,021 thousand standard logic 8-inch equivalent wafers and the monthly capacity reached 947,625 standard logic 8-inch equivalent wafers by the end of 2024.

# (II) PROMOTION OF SCIENTIFIC AND TECHNOLOGICAL INNOVATION

SMIC consistently regarded scientific and technological innovation and technology research and development as the core driving force for enterprise development. We formulated a clear and forward-looking R&D innovation strategy and set clear innovation R&D goals. By continuously investing in R&D resources and strengthening technological innovation, we made substantial progress in driving industry technological advancements. Meanwhile, we actively identified and rigorously assessed risks in the R&D innovation process, clarified their impact on the Company, and formulated management strategies based on assessment results, effectively mitigating potential risks in the R&D innovation process. To realize the standardization, normalization, and professionalization of innovation management, we have established a comprehensive and efficient innovation management system consisting of internal training, external cooperation, and innovation practice.

We have implemented a comprehensive R&D management process and assembled a professional R&D team, and we are committed to fostering in-depth research and development of application platforms to strengthen our technological foundation and construct a robust technological barrier for protection. During the reporting period, SMIC continued to increase its investment in R&D. The number of R&D personnel comprised 12.1% of the Company's total workforce, and the total R&D costs amounted to US\$765 million, representing 9.5% of revenue. As of the end of the reporting period, SMIC obtained 13,964 authorized patents in total, including 12,112 inventions and 1,852 utility model patents; and obtained 94 layout design rights in total.

Please refer to "II. Principal Business, Business Model, Industry Overview and R&D During the Reporting Period" in "Section 4 Management Discussion and Analysis" for details of core technologies and R&D progress.

# (III) COMPLIANCE WITH SCIENTIFIC AND TECHNOLOGICAL ETHICS

As an integrated circuit manufacturing enterprise, SMIC's primary business is to provide chip manufacturing services to customers. During the reporting period, the Company's main operations did not involve scientific research activities in areas sensitive to technology ethics. Nevertheless, we continued to monitor global governance developments in scientific and technological ethics with caution and strictly complied with relevant requirements.

# (IV) DATA SECURITY AND PRIVACY PROTECTION

SMIC places great importance on information security and customer privacy protection. It strictly complies with the requirements of relevant national laws and regulations such as the Cybersecurity Law of the People's Republic of China. By establishing a comprehensive internal management system and conducting a wide range of safety education and training activities, SMIC ensures efficient and controllable management in all aspects, including information collection, security maintenance, and data processing.

SMIC has established a comprehensive information security protection system, which encompasses independent and secure data storage facilities and network environments, ensuring strict monitoring and management of information usage throughout the production process. Moreover, SMIC extends the scope of information security management to all third – party partners, including suppliers, customers, and visitors, thereby achieving physical security, data security, production area security, and personal information security. Meanwhile, SMIC has constructed a thorough confidential information technology protection and monitoring system, including data classification protection strategies, zoned storage management, collection procedures, regular inspection mechanisms, real – time monitoring measures, and audit procedures, to fully safeguard the security and compliance of confidential information. During the reporting period, SMIC did not experience any material cybersecurity or commercial information leakage incidents. As of the end of the reporting period, SMIC's main operation sites have been accredited by the ISO 27001: 2022 Information Security Management System.

### (V) TYPE AND CONTRIBUTIONS OF PUBLIC CHARITY ACTIVITIES ENGAGED

Туре	Amount/Number	Descriptions
Donation funds for charities The person of salvage	RMB2.44 million 111 persons	SMIC Liver Transplant Program for Children

# 1. SPECIFIC CONDITIONS OF PUBLIC CHARITY ACTIVITIES ENGAGED

#### Public charity

In 2013, SMIC launched the "SMIC Liver Transplant Program for Children" charity project. The project collaborating with suppliers has donated a total of nearly RMB50 million over the past twelve years. By the end of 2024, 943 children from the Chinese Mainland had been helped.

### SMIC's responsibility in the community

As the Group grows and prospers, so do the communities where we operate. We also serve them as neighbors through the scores of programs and activities held on our own campuses. We also encourage individual efforts by our employees, who support local charities, to lecture at local universities, finance rural schools, provide disaster relief, and volunteer for projects throughout the region, focusing on community development and environmental preservation.

# Support for education

The Company invests in the establishment of high-quality schools to give priority to the children of employees in order to erase the employees' worries about their children's future and open the schools to the society, sharing quality educational resources and serving children whose parents are not our employees with quality resources and competitive fees. The Company and employees also support education in other ways. For example, we participate in external charity projects, such as donating books, winter clothing bags, schoolbags and other learning supplies to children in impoverished condition.

### (VI) PROTECTION OF THE INTEREST OF SHAREHOLDERS AND CREDITORS

In order to effectively protect the legitimate rights and interests of shareholders and investors, in accordance with the requirements of applicable laws, regulations and regulatory documents, the Company has formulated the Articles of Association, the Rules of Procedures for General Meetings (《股東大會議事規則》), the Management System for Information Disclosure (《信息披露事務管理制度》) and the Management System for Investor Relations (《投資者關係管理制度》), in order to ensure the good communication among the Company and shareholders and investors, continue to complete the corporate governance structure, establish and improve the internal control system, implement a solid financial policy, and standardise the Company's operating, increase shareholders', investors' and creditors' understanding, trust and recognition of the Company, further improve the level of corporate governance, maximise the Company's value and protect the legitimate rights and interests of shareholders, investors and creditors.

Furthermore, in order to strengthen the Company's market value management, promote the enhancement of the Company's investment value, increase investor returns, and safeguard investor interests, the Company has formulated the Market Value Management System (《市值管理制度》) in accordance with the China Securities Regulatory Commission's "Regulatory Guidelines for Listed Companies No. 10 – Market Value Management" and other relevant laws and regulations. This system was approved by the Board through a written resolution on March 27, 2025.

### (VII) PROTECTION OF THE INTEREST OF EMPLOYEES

In accordance with international and domestic legal requirements, protection of the rights and interests of employees is the minimum standard commitment that SMIC keeps. We give employees more rights and interests according to the Company's development strategy, so that employees enjoy common development and benefit with the Company.

SMIC provides a comprehensive salary and benefit system that includes short-term and long-term incentives such as salaries, bonuses, stock options, as well as social security, commercial insurance, paid vacations and other welfare and security that facilitate life.

# Employee health & safety

SMIC has been committed to creating a healthy and safe working environment for employees. When the Company was founded, we set up a special management department and established occupational health and safety management procedures in accordance with OHSAS 18001 (renamed ISO 45001) occupational health and safety management system, to systematically control health and safety risks. In accordance with the national occupational disease prevention and control law, SMIC organizes occupational health examinations for employees who are exposed to occupational hazards. The Company has a health center in the factory, equipped with experienced medical employees and adequate facilities. The Company established the three-level defense process and system from "entry psychological screening", "psychological crisis prevention by early finding, early diagnosis and early treatment" to "psychological crisis management" to defend against psychological crisis. The Company has a psychological counseling room with a 24-hour psychological assistance hotline to help employees cope with multiple pressures from work, family and individuals.

# Employee care

SMIC provides employees with convenient living service and facilities. In addition to the housing and schooling described above, our employees and their families enjoy good health insurance as well as access to the professionally staffed health service in the manufacturing sites, residential campuses and schools. We also care for our employees through on-the-job training, subsidize university continuing education, athletic and recreational facilities, transportation and catering facilities, and strive to enrich the lives of employees.

# Employee shareholding

Number of employees holding shares (person) Proportion of employee shareholding in the total number of employees (%) Number of shares held by employees (million shares)	3,716 19.37 114.26
Proportion of employee shareholding in total share capital (%)	1.43

Note: The number of employees and the number of shares held by employees are the number of active employees of the Company vested under stock incentives plans and the total number of shares held by themselves as at the end of the year, excluding the shares of the Company held by employees in the secondary market.

# (VIII) THE PROTECTION OF THE INTEREST OF SUPPLIERS, CUSTOMERS AND CONSUMERS

Based on the concept of achieving a win-win cooperation with suppliers, SMIC strives to help improve the social responsibility management capabilities of enterprises in the supply chain. We conduct rigorous supplier audits and implement a hierarchical management model that covers the entire life cycle of the supply chain. We have established and continuously improved supplier management systems and processes. In addition, SMIC has formulated detailed requirements for all key aspects of supplier management, including entry, evaluation, and daily operations.

Customer service is one of the core values of SMIC's corporate culture. SMIC strictly complies with domestic and international laws and regulations on consumer safety and product performance, and continuously promotes technological innovation to create higher value for customers and seek long-term development. We have a professional customer service team that spans across multiple countries and regions, including Shanghai, Beijing, Tianjin, Shenzhen, Taiwan, China, California, USA, Munich, Germany, Milan, Italy, and Tokyo, Japan, providing customers with comprehensive and multi-layered premium services. SMIC has established an efficient and sound system for tracking and addressing customer complaints, arranging relevant departments to investigate any customer complaints and handle them in a timely manner according to the procedures, to achieve enhanced customer satisfaction.

### (IX) ASSURANCE OF THE PRODUCT SAFETY

SMIC has established rigorous and strict product quality identification and product recall procedures. We adhere to the Hazardous Substance Process Management System (QC 080000) to control the safety and health risks associated with our products, ensuring the products comply with both domestic and international regulations as well as customer requirements.

# (X) INTELLECTUAL PROPERTY PROTECTION

SMIC attached great importance to the protection of intellectual property rights, and established a professional team for intellectual property protection and management. In accordance with laws and regulations, based on the actual situation, combined with the progress of technological innovation and the needs of the market environment, the Company flexibly formulated intellectual property protection strategies suitable for the Company's development, so as to protect and utilize technological innovation achievements reasonably while continuously improving its own competitiveness, and protect the high-quality development of the Company.

# (XI) OTHER SITUATION IN TERMS OF SOCIAL RESPONSIBILITY

At SMIC, we comply with strict legal requirements for corporate governance, financial accounting, and transparent reporting. Our business practices are also ethical, safe, environmental friendly, and fair to our employees, in accordance with the laws, rules, and regulations applicable in the countries where we operate. In addition to obeying applicable legal duties and obligations, we continue to practice and strive for corporate social responsibility. Through our CSR Program (https://www.smics.com/en/site/responsibility\_social), we hope to promote social, environmental, and ethical responsibility according to internationally recognised standards.

To achieve the following goals:

- Declare our support for the Responsible Business Alliance (Formerly the Electronic Industry Citizenship Coalition)
  ("RBA") Code of Conduct (https://www.smics.com/en/site/responsibility\_criterion) and will actively pursue
  conformance to the Code and participation by our suppliers.
- Uphold the human rights of our staff and the highest standards of business integrity, as required by the RBA Code, the SMIC Code of Business Conduct & Ethics (https://www.smics.com/uploads/ethic\_codebusiness.pdf), SMIC Human Resources policies, and all other SMIC policies.

- Strive to maintain a safe workplace for our employees and a healthy environment for the public while minimising adverse
  effects on the community, environment, and natural resources, consistent with our Environmental Protection, Safety
  & Health Policy and our related ISO and other international certifications (https://www.smics.com/en/site/about\_HSE).
- Develop and maintain management systems to implement this CSR Policy with continual improvement as part of a holistic CSR Program. See our latest ESG Report at: https://www.smics.com/en/site/responsibility\_report\_honor.

In the practices of fulfilling CSR, we comply with the laws applicable in the place where we operate and align with the leading international standards for our industry. Our CSR practices have led to our Company to be awarded with HSI ESG rating A+, while continuing to be included in the Hang Seng Corporate Sustainability Index. Given our outstanding performance in environmental, social and governance aspects, SMIC has been newly included in the HSI ESG Enhanced Index and HSI ESG Enhanced Select Index. For details, please refer to https://www.hsi.com.hk.

# V. OTHER CORPORATE GOVERNANCE

# (I) INVESTOR RELATIONS AND PROTECTION

(I) INVESTOR RELATIONS AND PROTECTION		
Туре	Times	Relevant information
Convening the earnings calls/webcasts	4	Hold earnings calls/webcasts regularly to facilitate shareholders and investors to have a more comprehensive and timely in-depth understanding of the Company's operating performance, and answer questions from investors, fund managers and analysts.
Conducting investor relations management activities by virtue of new media	13	Distribute annual report and quarterly earnings report summary (four times a year), press releases of the Company achieving certifications, participation in industrial exhibitions and public welfare activities, etc., through the Company's WeChat public account.
Setting up investor relations column on the official website	Yes	Set up the investor relations section on the Company's official website to comprehensively display information of interest to investors, fund managers, analysts, etc.

# Specific details of investor relations management and protection

SMIC has established a department of investor relations, with specialized staff dedicated to carrying out investor relations management work, strengthening communication with investors, and enhancing investors' understanding and recognition of the Company through facilitating the exercise of shareholders' rights, information disclosure, interactive communications and the handling of requests etc., in order to improve the Company's governance and overall value as well as to realize the goal of respecting, rewarding and protecting our investors.

# Other ways to communicate with investors

SMIC carries out investor relations management work through multiple channels, platforms and methods. We maintain communication with investors, fund managers, analysts and others through the Company's official website, WeChat official account, investor hotline and e-mail box, stock exchange investor relations interactive platform, announcements, general meetings of shareholders, earnings calls/webcasts, roadshows, reverse roadshows, Investor and broker research, brokerage conferences, promotional materials, media interviews, and other legally effective channels, platforms and methods.

### (II) TRANSPARENCY OF INFORMATION DISCLOSURE

In order to standardize the information disclosure, promote the standardized operation, and safeguard the legitimate rights and interests of the shareholders of the Company, especially the public shareholders, the Company has revised the Management System for Information Disclosure (《信息披露事務管理制度》) and the Management System for Investor Relations (《投資者關係管理制度》) on November 7, 2024, in accordance with the Administrative Measures for Information Disclosure of Listed Companies (《上市公司信息披露管理辦法》) and other relevant laws, regulations and normative documents to ensure that shareholders and investors can obtain timely, truthful, accurate and complete materials and information related to the Company.

# (III) PARTICIPATION OF INSTITUTIONAL INVESTORS IN CORPORATE GOVERNANCE

During the reporting period, institutional investors expressed their views through voting at general meeting of shareholders held by the Company and increased their monitoring of the Company's management. In addition, the Company also increased institutional investors' participation in corporate governance by maintaining continuous two-way communication, listening carefully, engaging in substantive dialogue on business performance and strategy, and collecting their suggestions on corporate governance, ESG and etc.

# (IV) OPERATION OF ANTI-COMMERCIAL BRIBERY AND ANTI-CORRUPTION MECHANISMS

SMIC integrates integrity and compliance management into daily operations. Under the Audit Committee of the Board of Directors, an independent Ethics and Compliance Office (the "Ethics Office") is established to take full responsibility for formulating and effectively implementing policies related to ethics and compliance, preventing and managing compliance risks. Through regular risk assessments and audits, the Company ensures its legal and compliant operations. Meanwhile, the Company strengthens compliance training to enhance employees' compliance awareness and capabilities, and promotes the ethics whistle-blowing hotline. To reinforce the prevention and control of integrity risks, the Company conducts an annual assessment on risks such as commercial bribery and occupational embezzlement and formulates corresponding prevention and control measures and training plans based on the assessment results to ensure the integrity and compliance of its operations.

# I. PERFORMANCE OF UNDERTAKINGS

(I) UNDERTAKINGS OF THE DE FACTO CONTROLLER OF THE COMPANY, SHAREHOLDERS, RELATED PARTIES, ACQUIRER AND THE COMPANY DURING OR SUBSISTING TO THE REPORTING PERIOD

Background of the undertaking	Type of the undertaking	Undertaking party	Details of the undertaking	Time of the undertaking	Term of the undertaking	Whether there is a term for performance	Whether performed timely and strictly	Specific reasons for the failure to timely honor the undertaking	Further plans in the event of failing to timely honor the undertaking
Commitments in relation to the initial public offering	Resolve peer competition	Substantial shareholders, domestic shareholders indirectly holding over 5% of shares	See note 1	July 16, 2020	Effective for a long time	No	Yes	N/A	N/A
	Resolve related (connected) transaction	The Company, substantial shareholders, domestic shareholders indirectly holding over 5% of shares, Directors and senior management personnel	See note 2	July 16, 2020	Effective for a long time	No	Yes	N/A	N/A
	Other (share repurchase and commitment on share repurchase)	The Company	See note 3	July 16, 2020	Effective for a long time	No	Yes	N/A	N/A
	Other (share repurchase commitment for fraudulent offering and listing)	The Company, substantial shareholders, domestic shareholders indirectly holding over 5% of shares	See note 4	July 16, 2020	Effective for a long time	No	Yes	N/A	N/A
	Other (commitment to remedy diluted immediate returns)	The Company, Directors and senior management personnel	See note 5	July 16, 2020	Effective for a long time	No	Yes	N/A	N/A
	Dividends	The Company	See note 6	July 16, 2020	Effective for a long time	No	Yes	N/A	N/A
	Other (commitment to bear compensation or liability according to law)	The Company, substantial shareholders, domestic shareholders indirectly holding over 5% of shares, Directors and senior management personnel	See note 7	July 16, 2020	Effective for a long time		Yes	N/A	N/A
	Other (binding measures should the commitments be violated)	The Company, substantial shareholders, domestic shareholders indirectly holding over 5% of shares, Directors and senior management personnel	See note 8	July 16, 2020	Effective for a long time	No	Yes	N/A	N/A
	Other (commitments on applicable laws and competent courts)	The Company, Directors and senior management personnel	See note 9	July 16, 2020	Effective for a long time	No	Yes	N/A	N/A

#### Note 1:

#### Commitments by substantial shareholders and domestic shareholders indirectly holding over 5% of shares

- 1. As of the date of this undertaking, the Company and subsidiaries directly or indirectly controlled by the Company have not, directly or indirectly, engaged in any business in any way within or outside China that constitutes peer competition or potential peer competition with the principal business of the issuer or its subsidiaries, including but not limited to develop, operate or assist in operating, participating in, and engaging in relevant businesses, not independently or in conjunction with, on behalf of any person, firm or company (enterprise, unit).
- 2. As of the date of this undertaking, the Company undertakes that it will not: (1) independently or with a third party, in the form of direct or indirect control, engage in a business or activity that constitutes peer competition or potential peer competition with issuer's or its subsidiaries' principal business that has a significant adverse impact ("competitive business"); (2) if the Company and its subsidiaries directly or indirectly controlled by the Company obtained new investment opportunities in any way to own the controlling shares, equity or interests of companies engaged in competitive business with the issuer and its subsidiaries, the Company will notify the issuer in writing. If within the reasonable period specified in the notice, the issuer makes a written reply that it is willing to accept the new investment opportunity, the Company or its subsidiaries directly or indirectly controlled by the Company (except the issuer and its subsidiaries) will procure as permitted by law that these new investment opportunities to be first provided to the issuer or its subsidiaries on reasonable and fair terms and conditions.
- 3. The undertaking takes effect from the date of making the undertaking until any of the following occurs: (1) the Company and parties acting in concert (if any) directly or indirectly hold less than 5% (exclusive) of the issuers' shares; (2) the issuer's shares are terminated from listing on the Shanghai Stock Exchange (except for the suspension of trading of the issuer's shares for any reason); (3) when there is no statutory requirement for the content of a certain undertaking, the relevant part shall be automatically terminated.
- 4. For any party of the letter of undertaking, "subsidiaries" shall mean any other enterprise or entity (1) holds or controls 50% or more issued share capital or 50% or more voting rights, if applicable; or (2) is entitled 50% or more profits after tax; or (3) has the right to control the composition of the board of directors or control in any other form, regardless of whether it has legal personality or not, and the subsidiaries of the enterprise or entity.

If the Company fails to perform such obligations under the commitments above, the Company shall bear corresponding liabilities in accordance with the binding measures applicable to the failure of performance.

# Note 2:

#### Commitments by the Company

- 1. To implement the statutory approval procedures for related (connected) transaction in strict accordance with the relevant laws and regulations of the place of listing, and strictly implement the related (connected) transaction avoidance system;
- 2. To ensure that independent non-executive Directors exercise their powers according to law, ensure the fairness of prices of related (connected) transactions and the compliance of approval procedures, and protect the interests of other shareholders to the maximum;
- 3. Where there are related (connected) transactions between the Company's substantial shareholders and affiliates and the Company, it will perform related (connected) transaction decision-making procedures, and disclose information in a timely manner to ensure not to harm the legitimate rights and interests of the Company and other shareholders by virtue of such related (connected) transactions in strict accordance with the requirements of relevant laws, regulations and regulatory documents.

If the Company fails to perform such obligations under the commitments above, the Company shall bear corresponding liabilities in accordance with the binding measures applicable to the failure of performance.

#### Commitments by substantial shareholders and domestic shareholders indirectly holding over 5% of shares

- 1. Without adversely affecting the interests of the issuer and other shareholders, the Company will take measures to regulate and minimize related (connected) transactions with the issuer.
- 2. For related (connected) transactions required in normal course of business, the Company will sign a standardised transaction agreement with the issuer according to law, fulfill or cooperate with the issuer to perform review and approval procedures and avoidance of voting and information disclosure obligations in accordance with relevant laws, regulations, regulatory documents and the requirements of issuer's internal control systems including the Memorandum of Association and Articles of Association of Semiconductor Manufacturing International Corporation applicable after the A Share offering, and guarantee such related (connected) transactions will be implemented based on the basic principles of related (connected) transactions, such as fairness, impartiality and openness.
- 3. Undertakes not to harm the interests of the issuer and other shareholders by virtue of the related (connected) transactions.

If the Company fails to perform such obligations under the commitments above, the Company shall bear corresponding liabilities in accordance with the binding measures applicable to the failure of performance.

#### Commitments by Directors and senior management personnel

- 1. Without adversely affecting the interests of the issuer and other shareholders, I will take measures to regulate and minimize related (connected) transactions with the issuer.
- 2. For related (connected) transactions in normal course of business or unavoidable for other reasonable reasons, I will sign a regulated transaction agreement with the issuer according to law, fulfill review and approval procedures and avoidance of voting and information disclosure obligations in accordance with relevant laws, regulations, regulatory documents, the issuer's Memorandum of Association and Articles of Association of Semiconductor Manufacturing International Corporation applicable after the A Share offering and the requirements of relevant internal control systems, and guarantee such related (connected) transactions will be implemented based on the principles of related (connected) transactions.
- 3. Undertakes not to harm the interests of the issuer and other shareholders by virtue of the related (connected) transactions.

The commitments made by me shall comply with applicable laws, regulations and regulatory documents, as well as the regulatory requirements of the securities regulatory authority and other competent authorities. In violation of the above-mentioned commitment, I will undertake corresponding obligations in accordance with the Letter of Commitment of Directors and Senior Management Personnel of Semiconductor Manufacturing International Corporation on Binding Measures when Failing to Fulfill Relevant Commitments.

### Note 3:

#### Commitments by the Company

- 1. If securities regulatory departments or other competent departments determine that there is any misrepresentation, misleading statement or material omission in the contents contained in the Prospectus for the A Share offering such that there is a material and substantial impact on determining whether the Company meets the conditions for issuance as specified in laws, and the Company has obtained registration of the issuance by fraud and has the shares listed, the Company hereby undertakes to repurchase all new shares issued under the A Share offering in accordance with laws.
- 2. When the triggering condition for stabilizing the share price as specified in the Company's plan for Stabilisation of the Price of RMB Ordinary Shares (A Shares) for the Three Years after the Initial Public Offering and Listing on the STAR Market of the Shanghai Stock Exchange of Semiconductor Manufacturing International Corporation is satisfied, the Company will perform its obligations to repurchase the shares in accordance with the provisions in such plan.

In violation of the above-mentioned commitments, the Company will undertake corresponding liabilities in accordance with its Letter of Commitment of Semiconductor Manufacturing International Corporation on Binding Measures when Failing to Fulfill Relevant Commitments.

#### Note 4:

#### Commitments by the Company

- 1. The Company undertakes that the A Share offering by the issuer is not fraudulent.
- 2. If the Company obtains registration of the issuance by fraud, and has issued and listed shares when it does not meet the conditions for issuance and listing, the Company will start share repurchase procedures to repurchase all new shares issued under the A Share offering within 5 working days after being confirmed by the China Securities Regulatory Commission and other competent departments.

If the Company fails to perform such obligations under the commitments above, the Company shall bear corresponding liabilities in accordance with the binding measures applicable to the failure of performance.

#### Commitments by the substantial shareholders and domestic shareholders indirectly holding over 5% of shares

- 1. Undertake that the Company's A Share issuance is not fraudulent.
- 2. If the Company obtains registration of the issuance by fraud, and has issued and listed shares when it does not meet the conditions for issuance and listing, urge the Company to start share repurchase procedures to repurchase all new shares issued under the A Share offering within 5 working days after being confirmed by the China Securities Regulatory Commission and other competent departments.

If the Company fails to perform such obligations under the commitments above, the Company shall bear corresponding liabilities in accordance with the binding measures applicable to the failure of performance.

#### Note 5:

# Commitments by the Company

The Company will take active measures in compensation for the diluted immediate return. If it violates the relevant commitments, it will undertake corresponding liabilities in accordance with its Letter of Commitment of Semiconductor Manufacturing International Corporation on Binding Measures when Failing to Fulfill Relevant Commitments. In the meantime, the Company shall make supplementary or substitutive commitments to the investors, so as to protect the investors' interests to the greatest extent possible. Such supplementary or substitutive commitments shall be fulfilled after being considered and approved at a general meeting.

#### Commitments by Directors and senior management personnel

- I will not transfer any interests to other entities or individuals without consideration or with unfair conditions, nor otherwise damage the interests of the Company.
- 2. I will impose constraints on position-related consumption behavior.
- 3. I will not make any investment or consumption activity irrelevant to my performance of duties using the Company's assets.
- 4. I will propel to link the remuneration policy formulated by the Board or the Compensation Committee with the implementation of the issuer's remedial measures for diluted immediate returns.
- 5. In the case that any equity incentive scheme is introduced hereafter, I will actively support to link the vesting conditions of equity incentive with the implementation of the issuer's remedial measures for diluted immediate returns.
- 6. During the date of this commitment to the completion of the A Share offering, if China Securities Regulatory Commission or the Shanghai Stock Exchange issue other new regulatory provisions on the remedial measures for diluted immediate returns and its commitments, and when the above commitments fail to meet the aforementioned requirements, I will make supplementary commitments in accordance with the aforementioned provisions.
- 7. I undertake to conscientiously fulfill the measures formulated by the issuer's remedial measures for diluted immediate returns and any commitments made thereon regarding remedial measures for diluted immediate returns, in breach of such commitments and resulting in losses to the issuer or investors, I am willing to bear the compensation liability to the issuer or investor according to law.

The commitments I made shall comply with applicable laws, regulations and regulatory documents, as well as the regulatory requirements of the securities regulatory authorities and other competent authorities. In violation of the above-mentioned commitment, I will undertake corresponding obligations in accordance with the Letter of Commitment of Directors and Senior Management Personnel of Semiconductor Manufacturing International Corporation on Binding Measures when Failing to Fulfill Relevant Commitments.

Note 6:

#### Commitments by the Company

The Company will implement the profit distribution policy strictly in accordance with the Notice on Further Implementation of Cash Dividends of Listed Companies issued by the China Securities Regulatory Commission, the Memorandum of Association and Articles of Association of Semiconductor Manufacturing International Corporation, and the Profit Distribution Policy and Dividend Return Plan for the Three Years after the Initial Public Offering and Listing of RMB Ordinary Shares (A Shares) on the STAR Market of the Shanghai Stock Exchange of Semiconductor Manufacturing International Corporation applicable after the A Share offering.

In violation of the above-mentioned commitments, the Company will undertake corresponding liabilities in accordance with its Letter of Commitment of Semiconductor Manufacturing International Corporation on Binding Measures when Failing to Fulfill Relevant Commitments.

Note 7:

#### Commitments by the Company

- Contents contained in the Prospectus for the A Share offering have no misrepresentation, misleading statement or material omission, and the Company will be liable for the truthfulness, accuracy and completeness of the contents contained in the Prospectus.
- 2. If the China Securities Regulatory Commission or other competent departments determine(s) that there is any misrepresentation, misleading statement or material omission in the contents contained in the prospectus such that there is a material and substantial impact on determining whether the Company meets the conditions for issuance as specified in laws, and the Company has obtained registration of the issuance by fraud and has the shares listed, the Company hereby undertakes to repurchase all new shares issued under the A Share offering in accordance with laws.
- 3. In case any misrepresentation, misleading statement or material omission in the contents contained in the Prospectus leads to any losses of investors in securities transactions, the Company will compensate for their losses in accordance with laws. The specific procedures are as follows:
  - (1) When securities regulatory departments or other competent departments determine that there is any misrepresentation, misleading statement or material omission in the contents contained in the Prospectus such that the Company shall be liable, the Company will initiate relevant procedures to compensate for the losses of investors within five working days after receiving such written confirmation;
  - (2) The Company will communicate with the relevant intermediaries and investors actively to negotiate and confirm the scope, sequence, amount and form of compensation;
  - (3) After confirming the compensation amount through the above-mentioned method, or by securities regulatory departments or other competent departments, the Company will make compensation in the form confirmed through the above-mentioned method or such other forms required by laws.

In violation of the above-mentioned commitments, the Company will undertake corresponding liabilities in accordance with its Letter of Commitment of Semiconductor Manufacturing International Corporation on Binding Measures when Failing to Fulfill Relevant Commitments.

### Commitments by substantial shareholders

 Contents contained in the Prospectus for the A Share offering have no misrepresentation, misleading statement or material omission, and the Company will be liable for the truthfulness, accuracy and completeness of the contents contained in the Prospectus.

- 2. In case any misrepresentation, misleading statement or material omission in the contents contained in the Prospectus leads to any losses of investors in securities transactions, the Company will compensate for their losses in accordance with laws. The specific procedures are as follows:
  - (1) When securities regulatory departments or judicial authority determine that there is any misrepresentation, misleading statement or material omission in the contents contained in the Prospectus such that the Company shall be liable, the Company will initiate relevant procedures to compensate for the losses of investors within ten working days after receiving such written confirmation;
  - (2) The Company will communicate with the investors actively to negotiate and confirm the scope, sequence, amount and form of compensation;
  - (3) After confirming the compensation amount through the above-mentioned method, or by securities regulatory departments or the judicial authority, the Company will make compensation accordingly.

If the Company fails to perform such obligations under the commitments above, the Company shall bear corresponding liabilities in accordance with the binding measures applicable to the failure of performance.

#### Commitments by domestic shareholders indirectly holding over 5% of shares

- Contents contained in the Prospectus for the A Share offering have no misrepresentation, misleading statement or material omission, and the Company will be liable for the truthfulness, accuracy and completeness of the contents contained in the Prospectus.
- 2. In case any misrepresentation, misleading statement or material omission in the contents contained in the Prospectus leads to any losses of investors in securities transactions, the Company will compensate for their losses in accordance with laws. The specific procedures are as follows:
  - (1) When securities regulatory departments or judicial authority determine that there is any misrepresentation, misleading statement or material omission in the contents contained in the Prospectus such that the Company shall be liable, the Company will initiate relevant procedures to compensate for the losses of investors within three working days after receiving such written confirmation;
  - (2) The Company will communicate with the investors actively to negotiate and confirm the scope, sequence, amount and form of compensation:
  - (3) After confirming the compensation amount through the above-mentioned method, or by securities regulatory departments or the judicial authority, the Company will make compensation accordingly.

If the Company fails to perform such obligations under the commitments above, the Company shall bear corresponding liabilities in accordance with the binding measures applicable to the failure of performance.

# Commitments by Directors and senior management personnel

- Contents contained in the Prospectus for the A Share offering and other application documents have no misrepresentation, misleading statement or material omission, and I will be liable for the truthfulness, accuracy and completeness of the contents contained in the Prospectus.
- 2. In case any misrepresentation, misleading statement or material omission in the contents contained in the Prospectus and other application documents leads to any losses of investors in securities transactions, I will compensate for their losses in accordance with laws. The specific procedures are as follows:
  - (1) When securities regulatory departments or other competent authorities determine that there is any misrepresentation, misleading statement or material omission in the contents contained in the Prospectus and other application documents such that I shall be liable, I will initiate relevant procedures to compensate for the losses of investors within three working days after receiving such written confirmation;
  - (2) I will communicate with the issuer, other intermediaries and the investors actively to negotiate and confirm the scope, sequence, amount and form of compensation;
  - (3) After confirming the compensation amount through the above-mentioned method, or by securities regulatory departments or the judicial authority, I will make compensation in the form confirmed through the above-mentioned method or such other forms required by laws.

The commitments made by me shall comply with applicable laws, regulations and regulatory documents, as well as the regulatory requirements of the securities regulatory authority and other competent authorities. In violation of the above-mentioned commitments, I will undertake corresponding obligations in accordance with the Letter of Commitment of Directors and Senior Management Personnel of Semiconductor Manufacturing International Corporation on Binding Measures when Failing to Fulfill Relevant Commitments.

Note 8:

#### Commitments by the Company

- 1. All public commitments made by the Company in the course of the A Share offering (hereinafter referred to as the "Company Commitments") are true and binding on the Company. The Company voluntarily accepts the supervision by regulatory authorities, self-regulatory organisations and the public. The Company will perform all obligations and take all responsibilities under the Company Commitments strictly.
- 2. If the Company fails to fulfill the Company Commitments fully and effectively for reasons except force majeure, the Company hereby undertakes to adopt the following binding measures:
  - (1) Taking corresponding remedial measures or making new commitments (such commitments shall fulfill relevant approval and information disclosure procedure in accordance with laws, regulations, regulatory documents, the Memorandum of Association and Articles of Association of Semiconductor Manufacturing International Corporation, and the provisions in relevant internal control policy);
  - (2) Within 30 days after securities regulatory departments or other competent departments determine that the Company breaks or fails to fulfill the Company Commitments, or 30 days after determining that the investors suffer losses in securities transactions due to the Company's breaking of or failure to fulfill the Commitments, the Company will compensate for the losses of the investors in accordance with laws. The compensation amounts shall be negotiated and confirmed by and between the Company and the investors, or decided or determined by means as permitted by securities regulatory departments or other competent departments.

# Commitments by substantial shareholders and domestic shareholders indirectly holding over 5% of shares

- All public commitments made by the Company in the course of the A Share offering of issuers (hereinafter referred to as the
  "Shareholders Commitments") are true and binding on the Company. The Company voluntarily accepts the supervision by regulatory
  authorities, self-regulatory organisations and the public. The Company will perform all obligations and take all responsibilities under
  the Shareholders Commitments strictly.
- 2. If the Company fails to fulfill the Shareholders Commitments fully and effectively for reasons except force majeure, the Company hereby undertake to adopt the following binding measures:
  - (1) Taking corresponding remedial measures or making new commitments (such commitments shall fulfill relevant approval and information disclosure procedure in accordance with laws, regulations, regulatory documents, the Articles of Association, and the provisions in relevant internal control policy);
  - (2) If securities regulatory departments or judicial authority determine that the Company break or fail to fulfill foregoing Shareholders Commitments and shall assume corresponding responsibility, the Company will assume corresponding responsibility in accordance with laws.

### Commitments by Directors and senior management personnel

- All public commitments made by me in the course of the A Share offering (hereinafter referred to as the "Individual Commitments")
  are true and binding on me. I voluntarily accept the supervision by regulatory authorities, self-regulatory organisations and the
  public. I will perform all obligations and take all responsibilities under the Individual Commitments strictly.
- 2. If I fail to fulfill the Individual Commitments fully and effectively for reasons except force majeure, I hereby undertake to adopt the following binding measures:
  - (1) Taking corresponding remedial measures or making new commitments (such commitments shall fulfill relevant approval and information disclosure procedure in accordance with laws, regulations, regulatory documents, the Memorandum of Association and Articles of Association of Semiconductor Manufacturing International Corporation, and the provisions in relevant internal control policy);

(2) Within 30 days after securities regulatory departments or other competent departments determine that I break or fail to fulfill foregoing Individual Undertakings, or 30 days after determining that the investors suffer losses in securities transactions due to my breaking of or failure to fulfill the Individual Commitments, I voluntarily compensate investors in advance from all salary and/or allowances I received from the issuer.

Note 9:

#### Commitments by the Company

- 1. Any dispute arising from the initial public offering and listing of RMB Ordinary Shares (A Shares) on the STAR Market of the Shanghai Stock Exchange and during the listing period of the Company on STAR Market shall be governed by the laws of the People's Republic of China (excluding Hong Kong Special Administrative Region, Macao Special Administrative Region and Taiwan) (hereinafter referred to as "China"), and be adjudicated by competent courts in China. The Company will not raise any objection to the above-mentioned applicable law and competent court.
- 2. The "disputes" stipulated in foregoing paragraph 1 shall include:
  - (1) where Directors or senior management personnel violate laws and regulations or the Company's Articles of Association in performing their duties and cause losses to the Company, or others infringe on the legal rights and interests of the Company and cause losses to the Company, derivative litigation filed by shareholders who individually or collectively hold more than 1% of the Company's RMB Ordinary Shares (A Shares) for more than 180 consecutive days;
  - (2) where the Company fails to disclose information in accordance with regulations, or there is misrepresentation, misleading statement or material omission in securities issuance documents, regular reports, interim reports and other information disclosure materials, which causes holders of RMB Ordinary Shares (A Shares) to suffer losses in securities transactions, civil lawsuits filed by holders of RMB Ordinary Shares (A Shares) against the issuer and other responsible persons.

#### Commitments by Directors and senior management personnel

- Any dispute arising from and during the A Share offering and listing and during the listing period of the Company on STAR Market shall be governed by the laws of the People's Republic of China (excluding Hong Kong Special Administrative Region, Macao Special Administrative Region and Taiwan) (hereinafter referred to as "China"), and be adjudicated by competent courts in China.
- 2. I will not raise any objection to the above-mentioned applicable law and competent court.

# II. THE APPOINTMENT AND DISMISSAL OF ACCOUNTING FIRMS

in USD'000

	Current appointment
Name of domestic accounting firm	Ernst & Young Hua Ming LLP (Special General Partnership)
Remuneration of domestic accounting firm Number of years of audit by domestic accounting firm	588
Number of years of addit by domestic accounting film	4 years
Name of certified public accountants of the domestic accounting firm	Meng Dong, Gu Fan
Accumulated term of auditing service of certified public accountants of domestic accounting firm	: Meng Dong (4 years), Gu Fan (2 years)
Name of overseas accounting firm	Ernst & Young
Remuneration of overseas accounting firm	843
Number of years of audit by overseas accounting firm	4 years
Name of certified public accountant of the overseas	Ng Cheung
accounting firm	4
Term of auditing of certified public accountant of the overseas accounting firm	4 years

# III. MATERIAL LITIGATION AND ARBITRATION

On May 7, 2020, SMIC New Technology, a subsidiary of the Company, received an arbitration notice issued by the Hong Kong International Arbitration Center, stating that PDF filed an arbitration request with the Hong Kong International Arbitration Center. PDF disputed the rights and obligations of both parties under a series of agreements it entered into with SMIC New Technology. PDF required SMIC New Technology to pay the relevant fees under the agreements. SMIC New Technology has formally responded to the Hong Kong International Arbitration Center and opined that the fees it owed to PDF had already been fully paid in accordance with the contractual obligations and no additional fee is required. The arbitration is still ongoing.

# IV. SIGNIFICANT RELATED (CONNECTED) TRANSACTIONS

# (I) NON-EXEMPT CONTINUING CONNECTED TRANSACTIONS DISCLOSED UNDER THE HONG KONG LISTING RULES

### Datang Holdings Framework Agreement - 2022 to 2024

Datang Holdings is the holding company of Datang HK, which is a substantial shareholder of the Company. Datang Holdings is therefore an associate of Datang HK and hence a connected person of the Company under Chapter 14A of the Hong Kong Listing Rules.

On February 10, 2022, the Company entered into a renewed framework agreement with Datang Holdings for a term of three years commencing on January 1, 2022 and ended on December 31, 2024 (the "Datang Holdings Framework Agreement"). For details of the transactions under the Datang Holdings Framework Agreement, please refer to the announcement of the Company dated February 10, 2022.

On May 12, 2022, the Directors approved to revise and adjust the annual cap for the year ended December 31, 2022 under the Datang Holdings Framework Agreement from US\$181 million to US\$266 million due to the further increase in demand of Datang Holdings for the foundry services. Save for the aforesaid revision, all other terms and conditions under the Datang Holdings Framework Agreement remain unchanged. For details of the revision, please refer to the announcement of the Company dated May 12, 2022.

In 2024, the annual cap and actual transaction amounts generated by the Group under the Datang Holdings Framework Agreement are set out below.

Transactions	Annual caps in 2024 (USD in million)	Actual amount during the reporting period (USD in million)
The revenue generated by the Group under the Datang Holdings Framework Agreement	187	12

# Conclusion

The Company has confirmed that the execution and enforcement of the agreement under the continuing connected transactions disclosed above in the section headed "(I) Non-exempt Continuing Connected Transactions Disclosed under the Hong Kong Listing Rules" have followed the relevant pricing principles of such continuing connected transactions. None of the transaction amounts exceeded the annual caps in 2024.

The independent non-executive Directors of the Company have confirmed to the Board that they have reviewed all non-exempt continuing connected transactions and are of the view that:

- (a) those transactions were entered into in the ordinary and usual course of business of the Group;
- (b) those transactions were conducted on normal commercial terms or better; and
- (c) those transactions were conducted in accordance with the relevant agreement governing them on terms that were fair and reasonable and in the interests of the shareholders of the Company as a whole.

# Auditor review of continuing connected transactions

The auditor of the Company was engaged to report on the Group's continuing connected transactions in accordance with the Hong Kong Standard on Assurance Engagements 3000 "Assurance Engagements Other Than Audits or Reviews of Historical Financial Information" and with reference to Practice Note 740 "Auditor's Letter on Continuing Connected Transactions under the Hong Kong Listing Rules" issued by the Hong Kong Institute of Certified Public Accountants. The auditor has issued its unqualified letter containing its conclusions in accordance with Rule 14A.56 of the Hong Kong Listing Rules and confirmed that the aforesaid continuing connected transactions:

- (a) have been approved by the Board;
- (b) were in all material respects, in accordance with the pricing policies of the Group if the transactions involved the provision of goods or services by the Group;
- (c) were entered into, in all material respects, in accordance with the relevant agreements governing the transactions;
- (d) have not exceeded the annual caps.

# (II) RELATED PARTY TRANSACTIONS IN RELATION TO DAILY OPERATION

Matters that have been disclosed in provisional announcements and have developments or changes in subsequent implementation

Summary of the event	Inquiry index
On March 28, 2024, the Board of the Company reviewed and approved the Proposal on Forecast of Daily Related Transaction Quota in 2024.	For details, please refer to the Announcement on Forecast of Daily Related Transaction Quota in 2024 dated March 29, 2024 published on Shanghai Securities News, China Securities Journal, Securities Times, Securities Daily, and on the website of SSE (https://www.sse.com.cn).

The actual amounts during the reporting period of the daily related transactions, of which estimated amount in RMB are approved in the year and disclosed on the Shanghai Stock Exchange, are as follows:

Related party	Related transaction	Estimated amount for 2024 (RMB'000)	Actual amount during the reporting period (RMB'000)	Percentage in the amount of similar transactions (%)
Semiconductor Global Solutions Corporation	Purchase of goods Receiving services	460 300	2,165 -	0.0 0.0
("SGS") (Note)	Leasing assets to the related party	2,291	1,686	0.9
	Purchase of machinery and equipment from the related party	33,950	5,110	0.0
	Subtotal	37,001	8,961	
China Fortune-Tech Capital Co., Ltd. ("China Fortune-Tech")	Receiving services Leasing assets to the related party	2,406 3,727	3,465 6,627	8.9 3.6
( Cililla Fortune-recit )	Subtotal	6,133	10,092	
Toppan Sensing Electronics (Shanghai) Co., Ltd. ("Toppan")	Purchase of goods Leasing assets to the related party	52,329 33,705	68,189 38,700	0.5 21.1
co., Ltd. ( Toppan )	Subtotal	86,034	106,889	
Brite Semiconductor (Shangan) Co., Ltd.	Sales of goods Rendering services	520,000	382,915 192	0.7 0.0
("Brite")	Subtotal	520,000	383,107	
	Total	649,168	509,049	

Note: Semiconductor Global Solutions Corporation is no longer a related party of the Company under the SSE STAR Market Listing Rules since June 2024.

The actual amounts during the reporting period of the daily related transactions, of which annual caps in USD are approved in the previous year and disclosed on the Shanghai Stock Exchange and the Hong Kong Stock Exchange, are as follows:

		Annual caps in 2024	Actual amount during the reporting period
Related party	Related transaction	(USD in million)	(USD in million)
Datang Holdings and its related parties	Sales of goods and services	187	12

# V. MATERIAL CONTRACTS AND THE IMPLEMENTATION THEREOF

# (I) GUARANTEES

in USD'000

External guarantees provided by the Company (excluding guarantees provided for its subsidiaries)	
Total guarantees incurred during the reporting period (excluding those provided for subsidiaries)  Total balance of guarantees as at the end of the reporting period (A) (excluding those	-
provided for subsidiaries)	-

Guarantees provided by the Company and its subsidiaries for its subsidiaries	
Total guarantees to subsidiaries incurred during the reporting period	267,078
Total balance of guarantees to subsidiaries as at the end of the reporting period (B)	2,846,037

Aggregate guarantees of the Company (including those provided for subsidiaries)	
Aggregate guarantees (A+B) Percentage of aggregate guarantees to equity attributable to owners of the Company (%)	2,846,037 13.8
Including: Amount of guarantees provided for shareholders, de facto controller and related parties (C) Amount of debt guarantees directly or indirectly provided for guaranteed parties with gearing ratio over 70% (D) Excess amount of aggregate guarantees over 50% of equity attributable to owners of the	103,632
Company (E) Aggregate amount of the above three categories (C+D+E)	103,632

# (II) ENTRUSTED CASH ASSET MANAGEMENT

# 1. Entrusted wealth management

in USD'000

Туре	Sources of funds	Amount in current period <sup>(Note)</sup>	Outstanding balance	Amounts overdue but not yet recovered
Structural deposits	Self-owned funds	466,919	466,919	-
Monetary funds	Self-owned funds	99,366	79,193	-
Private equity funds	Self-owned funds	90,533	67,068	-

Note: Amount in current period is the highest daily number of such entrusted wealth management during the reporting period.

# **SECTION 9 • CHANGES IN SHARES AND INFORMATION OF SHAREHOLDERS**

# I. CHANGES IN SHARES

# (I) TABLE OF CHANGES IN SHARES

# 1. Table of changes in Shares

Unit: Share

		Prior to the change			Increase/(decrease) in the change				After the change		
		Number	Proportion (%)	Issuance of new shares	Shares dividend	Conversion of capital reserves into share capital	Others	Sub-total	Number	Proportion (%)	
l. II	Tradable shares not subject to selling restrictions 1. RMB Ordinary Shares 2. Overseas-listed foreign shares (2) Total shares	7,946,555,760 1,973,609,172 5,972,946,588 7,946,555,760	100.00 24.84 75.16 100.00	14,749,957 14,749,957 - 14,749,957	- - -	-	14,844,249 - 14,844,249 14.844,249	29,594,206 14,749,957 14,844,249 29,594,206	7,976,149,966 1,988,359,129 5,987,790,837 7,976,149,966	100.00 24.93 75.07 100.00	

#### Notes:

- (1) This table does not include the impact of refinancing business on share changes.
- (2) Overseas-listed foreign shares in this table are ordinary shares listed on the Hong Kong Stock Exchange.

# 2. Description of changes in shares

- (1) The change of the Company's A-share capital is due to the listing and trading of 14,749,957 Restricted Shares vested during the third vesting period of the first grant and the second attribution period of the reserved grant of the 2021 STAR Market Restricted Share Incentive Scheme of the Company on September 11, 2024. For details, please refer to the Announcement on the Vesting Results of the Third Vesting Period of the First Grant and the Second Vesting Period of the Reserved Grant of the 2021 STAR Market Restricted Share Incentive Scheme and the Listing of Shares of SMIC (2024-018) on September 7, 2024.
- (2) During the reporting period, the number of Hong Kong shares increased by 14,844,249 shares due to the new shares issued under the Hong Kong share incentive plans.

# 3. The impact (if any) of share changes on financial indicators, such as earnings per share and equity per share for the most recent year and period

During the reporting period, the Company's share capital increased due to the vesting of STAR Market restricted shares and the new shares issued under the Hong Kong share incentive plans. The change has no significant impact on financial indicators, such as earnings per share and net assets per share.

# (II) REPURCHASE, SALE OR REDEMPTION OF LISTED SECURITIES OF THE COMPANY

During the reporting period, neither the Company nor its subsidiaries had conducted any repurchase, sale or redemption of any ordinary shares (including sale of treasury shares, as defined under the Hong Kong Listing Rules). As at December 31, 2024, there were no treasury shares held by the Company.

# II. ISSUANCE AND LISTING OF SECURITIES

### (I) ISSUANCE OF SECURITIES DURING THE REPORTING PERIOD

Unit: Share

Type of shares and derivative securities	Issue date	Issue price	Issue amounts	Listing date	Amounts approved for listing	Ending date for transaction
RMB Ordinary Shares (A Shares)	September 6, 2024	RMB20	14,749,957	September 11, 2024	14,749,957	1

The above table only lists the issurance of the Company's A Shares. For details on the changes in the total number of the Company's shares, please refer to "I. Changes in Shares" in this section.

# (II) CHANGES IN THE TOTAL NUMBER OF SHARES AND SHAREHOLDER STRUCTURE OF THE COMPANY AND CHANGES IN THE COMPANY'S ASSET AND LIABILITY STRUCTURE

For details on the changes in the total number of the Company's shares, please refer to "I. Changes in Shares" in this section.

# SECTION 9 CHANGES IN SHARES AND INFORMATION OF SHAREHOLDERS

# III. PARTICULARS OF SHAREHOLDERS AND DE FACTO CONTROLLERS

# (I) TOTAL NUMBER OF SHAREHOLDERS

Total number of shareholders of ordinary shares as of the end of the reporting period <sup>(1)</sup>	263,374
Total number of shareholders of ordinary shares as at the end of the month preceding the day when the annual report was disclosed <sup>(2)</sup>	248,801

#### Notes:

- (1) As at the end of the reporting period, 263,374 registered shareholders consist of 251,964 shareholders holding A Shares and 11,410 shareholders holding Hong Kong Shares.
- (2) As of February 28, 2025, 248,801 registered shareholders consist of 237,788 shareholders holding A Shares and 11,013 shareholders holding Hong Kong Shares.

# (II) SUBSTANTIAL SHAREHOLDERS

As at December 31, 2024, the following persons (other than the Directors and chief executives of the Company) had interests or short positions in 5% or more of the issued shares and underlying shares which are required to be disclosed to the Company pursuant to the provisions of Divisions 2 and 3 of Part XV of the SFO or which are recorded in the register required to be kept by the Company under Section 336 of the SFO:

Unit: Share

Name of shareholders	Nature of interests	Long/short position		of ordinary s held	Percentage of ordinary shares held to total issued share capital <sup>(1)</sup>	Derivatives	Total interests	Percentage of total interests to total issued share capital <sup>(1)</sup>
			Held directly	Held indirectly				
China Information and Communication Technology Group Co., Ltd. and related stakeholders China Information and Communication Technology Group Co., Ltd.		Long Position	72,470,855(2)	1,116,852,595 <sup>(2)</sup>	14.91%	-	1,189,323,450	14.91%
Datang Holdings (Hongkong) Investment Company Limited	Beneficial owner	Long Position	1,116,852,595 <sup>(2)</sup>	-	14.00%	-	1,116,852,595	14.00%
China Integrated Circuit Industry Investment Fund Co., Ltd. and related stakeholders								
China Integrated Circuit Industry Investment Fund Co., Ltd.	Interest of corporation controlled	Long Position	-	617,214,804 <sup>(3)</sup>	7.74%	-	617,214,804	7.74%
Xinxin (Hongkong) Capital Co., Ltd.	Beneficial owner	Long Position	617,214,804 <sup>(3)</sup>	-	7.74%	-	617,214,804	7.74%

#### Notes:

- (1) Based on 7,976,149,966 shares in issue as at December 31, 2024.
- (2) 1,116,852,595 shares are held by Datang HK which is a wholly-owned subsidiary of Datang Holdings, which in turn is wholly-owned by CICT. In addition, CICT directly holds 72,470,855 Ordinary Shares denominated in RMB, for a total of 1,189,323,450 shares.
- (3) 617,214,804 shares are held by Xinxin HK, a wholly-owned subsidiary of Xunxin (Shanghai) Investment Co., Ltd., which in turn is wholly-owned by China IC Fund.

# (III) PARTICULARS OF SHAREHOLDINGS OF THE TOP TEN SHAREHOLDERS AND THE TOP TEN FLOATING SHAREHOLDERS (OR SHAREHOLDERS NOT SUBJECT TO SELLING RESTRICTIONS) AS OF THE END OF THE REPORTING PERIOD

- As of the end of the reporting period, the Company had issued 5,987,790,837 shares in Hong Kong, accounting for approximately 75.07% of the total share capital of the Company and 1,988,359,129 shares in SSE STAR Market, accounting for approximately 24.93% of the total share capital of the Company.
- 2. The Company's register of members in Hong Kong consists of HKSCC NOMINEES LIMITED and other registered shareholders, among which, shares held by HKSCC NOMINEES LIMITED on behalf of non-registered shareholders account for approximately 99.8% of the Company's Hong Kong Shares; shares held by other registered shareholders account for approximately 0.2% of the Company's Hong Kong Shares.
- 3. Pursuant to the Hong Kong Securities and Futures Ordinance, shareholders holding interests in 5% or more of any class of voting shares of the Company are required to make their own declaration of interests. According to the declaration of shareholders' interests, Datang HK held 1,116,852,595 Hong Kong Shares and Xinxin HK held 617,214,804 Hong Kong Shares. The Company has excluded the number of shares held by the aforesaid shareholders from the number of shares held by HKSCC NOMINEES LIMITED.

# **SECTION 9 CHANGES IN SHARES AND INFORMATION OF SHAREHOLDERS**

4. Nature of A shareholders is reported according to the nature of holders of shares as set out in the A Share register of China Clearing.

Unit: Share

							UIIIL. SIIAIE
Particulars of shareholdings	of top 10 shar	eholders (exclud	ing shares lent	t through securi	ities financing)		
Name of shareholders	Increase/ (decrease) during the reporting period	Number of shares held at the end of the reporting period	Percentage (%)	Number of shares held with selling restrictions	Pledged, mark Status of shares		Nature of shareholders
HKSCC NOMINEES LIMITED Datang Holdings (Hongkong) Investment Company Limited Xinxin (Hongkong) Capital Co., Ltd. China Integrated Circuit Industry Investment Fund (Phase II) Co., Ltd. China Merchants Bank Co., Ltd. – ChinaAMC SSE STAR 50 Exchange	14,887,764 - - (93,762,559)	4,241,825,322 1,116,852,595 617,214,804 127,458,120 114,589,555	53.18 14.00 7.74 1.60 1.44	- - -	Nil Nil Nil Nil Nil	-	Unknown Overseas legal person Overseas legal person Others Others
Traded Funds* (華夏上證科創板50成份交易型開放式指數證券投資基金) China Information and Communication Technology Group Co., Ltd. Industrial and Commercial Bank of China Limited — E Fund SSE STAR	13,386,547	72,470,855 68,896,936	0.91 0.86	- -	Nil Nil	-	State-owned legal person Others
50 Exchange Traded Funds* (易方達上證科創板50成份交易型開放 式指數證券投資基金) Hong Kong Securities Clearing Company Ltd. Industrial and Commercial Bank of China – SSE 50 Exchange-Traded	32,372,345 13,309,286	39,681,173 37,356,723	0.50 0.47	- -	Nil Nil	-	Others Others
Open-End Index Securities Investment Fund* (上證50交易型開放 式指數證券投資基金) Industrial and Commercial Bank of China Limited – Huatai-PineBridge CSI 300 Exchange-traded Open-ended Index Securities Investment Fund* (華泰柏瑞滬深300交易型開放式指數證券投資基金)	19,549,800	34,399,236	0.43	-	Nil	-	Others

Particulars of shareholding of top 10 shareholders not subject to selling restrictions (excluding shares lent through securities financing)									
		Number of tradable shares held	Type and number of share						
Name of shareholders		without selling restrictions	Туре	Number					
HKSCC NOMINEES LIMITED Datang Holdings (Hongkong) Investment Company Limited Xinxin (Hongkong) Capital Co., Ltd. China Integrated Circuit Industry Investment Fund (Phase II) Co., Ltd. China Merchants Bank Co., Ltd. – ChinaAMC SSE STAR 50 Exchange Traded Funds* (華夏上證科創板50成份交易型開放式指數證券投資基金)		4,241,825,322 1,116,852,595 617,214,804 127,458,120 114,589,555	Overseas listed foreign shares Overseas listed foreign shares Overseas listed foreign shares RMB Ordinary Shares RMB Ordinary Shares	4,241,825,322 1,116,852,595 617,214,804 127,458,120 114,589,555					
China Information and Communication Technology Group Co., Ltd. Industrial and Commercial Bank of China Limited – E Fund SSE STAR 50 Exchange Traded Funds* (易方達上證科創板50成份交易型開放式指數證券投資基金)		72,470,855 68,896,936	RMB Ordinary Shares RMB Ordinary Shares	72,470,855 68,896,936					
Hong Kong Securities Clearing Company Ltd. Industrial and Commercial Bank of China – SSE 50 Exchange-Traded Open-End Index Securities Investment Fund* (上證50交易型開放式指數證券投資基金)		39,681,173 37,356,723	RMB Ordinary Shares RMB Ordinary Shares	39,681,173 37,356,723					
Industrial and Commercial Bank of China Limited – Huatai-PineBridge CSI 300 Exchange-traded Open-ended Index Securities Investment Fund* (華泰柏瑞 滬深300交易型開放式指數證券投資基金)		34,399,236	RMB Ordinary Shares	34,399,236					
Explanations on affiliated relationship or parties acting in concert among the abovementioned shareholders	1.	Datang HK is a wholly-owned subsidiary of	CICT.						
abovementative statements	2.	Xinxin HK is a wholly-owned subsidiary of C	China IC Fund.						
	3.	China IC Fund, also serve as the directors of	Xuefeng (唐雪峰) and Yang Gaofeng (楊高峰), f China IC Fund II. Supervisors Qin Bin (秦娥) ar i, and director Fan Bing (范冰) also serves as the	nd Lu Wei (盧偉)					
	4.	As the fund manager, Sino IC Capital Co., I with the respective entrusted management	td. manages China IC Fund and China IC Fund agreements.	II in accordance					
	5.	China IC Fund and China IC Fund II have so	me of the same shareholders.						
	6.	HKSCC NOMINEES LIMITED is a wholly-own	ed subsidiary of Hong Kong Securities Clearing	Company Ltd.					
		part from these, the Company does not know ationship or parties acting in concert.	whether the other shareholders mentioned abo	ove have affiliated					

# SECTION 9 CHANGES IN SHARES AND INFORMATION OF SHAREHOLDERS

Shares lent th	Shares lent through securities refinancing by shareholders holding over 5% of shares, top 10 shareholders and top 10 shareholders holding unrestricted tradable shares										
			beginning of the period and holdings a			credit account the end of g period	Shares lent through securities financing a the end of the period a have not been returned				
Name of shareholders	Total number of shares	Percentage (%)	Total number of shares	Percentage (%)	Total number of shares	Percentage (%)	Total number of shares	Percentage (%)			
China Merchants Bank Co., Ltd. – ChinaAMC SSE STAR 50 Exchange Traded Funds* (華夏上 證科創版50成份交易型開放式指數 證券投資基金)	208,352,114	2.62	2,708,300	0.03	114,589,555	1.44	-	-			
Industrial and Commercial Bank of China Limited – E Fund SSE STAR 50 Exchange Traded Funds* (易方達上證科創板50成份交易型 開放式指數證券投資基金)	55,510,389	0.70	566,300	0.01	68,896,936	0.86	-	-			
Industrial and Commercial Bank of China – SSE 50 Exchange- Traded Open-End Index Securities Investment Fund* (上證50交易型 開放式指數證券投資基金)	24,047,437	0.30	169,900	0.002	37,356,723	0.47	-	-			
Industrial and Commercial Bank of China Limited – Huatai- PineBridge CSI 300 Exchange- traded Open-ended Index Securities Investment Fund* (華 泰柏瑞滬深300交易型開放式指數 證券投資基金)	14,849,436	0.19	10,500	0.0001	34,399,236	0.43	-	-			

# (IV) STRATEGIC INVESTORS OR GENERAL LEGAL PERSONS BECOMING TOP 10 SHAREHOLDERS BECAUSE OF THE NEW SHARE PLACING/DEPOSITARY RECEIPTS

Name of strategic investors or general legal persons	Stipulated start date of shareholding	Stipulated end date of shareholding
China Integrated Circuit Industry Investment Fund (Phase II) Co., Ltd.	July 16, 2020	Nil
China Information and Communication Technology Group Co., Ltd.	July 16, 2020	Nil
Explanation on agreed shareholding period of strategic investors or general legal persons participating in placing of new shares	The lock-up period was within of initial public offering of s Market.	twelve months from the date hares and listing on SSE STAR

# IV. CONTROLLING SHAREHOLDER AND DE FACTO CONTROLLER

During the reporting period, the shareholding of any single shareholder of the Company is below 30%. The number of Directors nominated by each shareholder is less than 1/2 of the total number of Directors. There are no circumstances in which a single shareholder may determine the selection of more than half of the Company's Board by actually controlling the voting rights of the Company's shares, or has a significant impact on the resolutions of the general meeting, and there is no relationship or concerted relationship between the substantial shareholders of the Company. Therefore, the Company does not have a controlling shareholder or a de facto controller.

# V. OTHER LEGAL PERSON SHAREHOLDERS HOLDING 10% OR MORE OF SHARES

Name of legal person shareholder	Person in charge or legal representative of the unit	Date of establishment	Organization code	Registered capital	Principal activities or management activities
China Information and Communication Technology Group Co., Ltd.	Lu Guoqing	August 15, 2018	91420100MA4L0GG411	RMB30 billion	Information and Communication
Datang Holdings (Hongkong) Investment Company Limited	Xiaoxia Shao	December 3, 2008	N/A	HKD1,000	Investment holding

Note: For details of shareholding, please refer to "III. (II) Substantial shareholders" in this section.

# SECTION 10

# FINANCIAL REPORT



# INDEPENDENT AUDITOR'S REPORT



Ernst & Young 27/F, One Taikoo Place 979 King's Road Quarry Bay, Hong Kong

安永會計師事務所 香港鰂魚涌英皇道979號 太古坊一座27樓 Tel 電話: +852 2846 9888 Fax 傳真: +852 2868 4432

ey.com

To the shareholders of Semiconductor Manufacturing International Corporation (Incorporated in the Cayman Islands with limited liability)

# **OPINION**

We have audited the consolidated financial statements of Semiconductor Manufacturing International Corporation (the "Company") and its subsidiaries (the "Group") set out on pages 95 to 156, which comprise the consolidated statement of financial position as at December 31, 2024, and the consolidated statement of profit or loss and other comprehensive income, the consolidated statement of changes in equity and the consolidated statement of cash flows for the year then ended, and notes to the consolidated financial statements, including material accounting policy information.

In our opinion, the consolidated financial statements give a true and fair view of the consolidated financial position of the Group as at December 31, 2024, and of its consolidated financial performance and its consolidated cash flows for the year then ended in accordance with International Financial Reporting Standards ("IFRSs") issued by the International Accounting Standards Board ("IASB") and have been properly prepared in compliance with the disclosure requirements of the Hong Kong Companies Ordinance.

# BASIS FOR OPINION

We conducted our audit in accordance with International Standards on Auditing ("ISAs") issued by the International Auditing and Assurance Standards Board. Our responsibilities under those standards are further described in the *Auditor's responsibilities* for the audit of the consolidated financial statements section of our report. We are independent of the Group in accordance with the *Code of Ethics for Professional Accountants* (the "Code") issued by the Hong Kong Institute of Certified Public Accountants, and we have fulfilled our other ethical responsibilities in accordance with the Code. We believe that the audit evidence we have obtained is sufficient and appropriate to provide a basis for our opinion.

# **KEY AUDIT MATTERS**

Key audit matters are those matters that, in our professional judgement, were of most significance in our audit of the consolidated financial statements of the current period. These matters were addressed in the context of our audit of the consolidated financial statements as a whole, and in forming our opinion thereon, and we do not provide a separate opinion on these matters. For each matter below, our description of how our audit addressed the matter is provided in that context.

We have fulfilled the responsibilities described in the *Auditor's responsibilities for the audit of the consolidated financial statements* section of our report, including in relation to these matters. Accordingly, our audit included the performance of procedures designed to respond to our assessment of the risks of material misstatement of the consolidated financial statements. The results of our audit procedures, including the procedures performed to address the matters below, provide the basis for our audit opinion on the accompanying consolidated financial statements.

# **INDEPENDENT AUDITOR'S REPORT**

#### Key audit matter

#### How our audit addressed the key audit matter

# Fair value measurement of a joint venture and associates' portfolio investments

Acting as a limited partner, the Group has invested in a number of portfolio investments through several investment funds, which were accounted for as investments in a joint venture or associates using equity method. The investment funds measured their portfolio investments at fair value.

The valuation of such portfolio investments is primarily based on a combination of adoption of applicable valuation methodology and application of appropriate assumptions in the valuation. The Group has applied various valuation techniques to determine the fair values of portfolio investments. These valuation techniques, particularly those requiring significant unobservable inputs, usually involve management's judgement and assumptions. Valuation results can vary significantly when different valuation techniques and assumptions are applied.

Due to the significance of the balance of the investment funds, the quantity of the Group's joint venture and associates' portfolio investments, the degree of complexity involved in valuing portfolio investments and the significant degree of judgement exercised by management in determining the valuation methodology and assumptions used in the valuation process, fair value measurement of a joint venture and associates' portfolio investments is considered a key audit matter.

Relevant disclosures are included in Note 4, Note 5 and Note 20 to the consolidated financial statements.

Our audit procedures included, among others,

Obtaining an understanding of the management's internal control and assessment process of fair value measurement of a joint venture and associates' portfolio investments, evaluating the design and operating effectiveness of key controls over the valuation of fair value measurement of a joint venture and associates' portfolio investments;

Evaluating the Group's methodology valuing the investment funds and the significant assumptions used with the assistance of our valuation specialists, and testing the accuracy of mathematical calculation applied in the valuation models. We performed the following procedures on a sample basis:

- for portfolio investments that traded in active markets, we assessed the fair values by comparing the fair value of the investments with publicly available market data;
- for portfolio investments that had recent equity transactions, we assessed the fair values by reading the recent investment agreements, understanding the relevant investment terms and comparing the fair values of investments with the transaction prices specified in the related agreements;
- for portfolio investments that did not have direct open market value or recent equity transaction, we assessed the appropriateness of the valuation methodology (e.g., market approach) adopted and the key assumptions in the valuation based on our industry knowledge as well as the information of comparable companies.

# OTHER INFORMATION INCLUDED IN THE ANNUAL REPORT

The directors of the Company are responsible for the other information. The other information comprises the information included in the Annual Report, other than the consolidated financial statements and our auditor's report thereon.

Our opinion on the consolidated financial statements does not cover the other information and we do not express any form of assurance conclusion thereon.

In connection with our audit of the consolidated financial statements, our responsibility is to read the other information and, in doing so, consider whether the other information is materially inconsistent with the consolidated financial statements or our knowledge obtained in the audit or otherwise appears to be materially misstated. If, based on the work we have performed, we conclude that there is a material misstatement of this other information, we are required to report that fact. We have nothing to report in this regard.

# RESPONSIBILITIES OF DIRECTORS AND THOSE CHARGED WITH GOVERNANCE FOR THE CONSOLIDATED FINANCIAL STATEMENTS

The directors of the Company are responsible for the preparation of the consolidated financial statements that give a true and fair view in accordance with IFRSs issued by IASB and the disclosure requirements of the Hong Kong Companies Ordinance, and for such internal control as the directors determine is necessary to enable the preparation of consolidated financial statements that are free from material misstatement, whether due to fraud or error.

In preparing the consolidated financial statements, the directors of the Company are responsible for assessing the Group's ability to continue as a going concern, disclosing, as applicable, matters related to going concern and using the going concern basis of accounting unless the directors of the Company either intend to liquidate the Group or to cease operations or have no realistic alternative but to do so.

The directors of the Company are assisted by the Audit Committee in discharging their responsibilities for overseeing the Group's financial reporting process.

# INDEPENDENT AUDITOR'S REPORT

# AUDITOR'S RESPONSIBILITIES FOR THE AUDIT OF THE CONSOLIDATED FINANCIAL STATEMENTS

Our objectives are to obtain reasonable assurance about whether the consolidated financial statements as a whole are free from material misstatement, whether due to fraud or error, and to issue an auditor's report that includes our opinion. Our report is made solely to you, as a body, and for no other purpose. We do not assume responsibility towards or accept liability to any other person for the contents of this report.

Reasonable assurance is a high level of assurance, but is not a guarantee that an audit conducted in accordance with ISAs will always detect a material misstatement when it exists. Misstatements can arise from fraud or error and are considered material if, individually or in the aggregate, they could reasonably be expected to influence the economic decisions of users taken on the basis of these consolidated financial statements.

As part of an audit in accordance with ISAs, we exercise professional judgement and maintain professional scepticism throughout the audit. We also:

- Identify and assess the risks of material misstatement of the consolidated financial statements, whether due to fraud or error, design and perform audit procedures responsive to those risks, and obtain audit evidence that is sufficient and appropriate to provide a basis for our opinion. The risk of not detecting a material misstatement resulting from fraud is higher than for one resulting from error, as fraud may involve collusion, forgery, intentional omissions, misrepresentations, or the override of internal control.
- Obtain an understanding of internal control relevant to the audit in order to design audit procedures that are appropriate in the circumstances, but not for the purpose of expressing an opinion on the effectiveness of the Group's internal control.
- Evaluate the appropriateness of accounting policies used and the reasonableness of accounting estimates and related disclosures made by the directors.
- Conclude on the appropriateness of the directors' use of the going concern basis of accounting and, based on the audit
  evidence obtained, whether a material uncertainty exists related to events or conditions that may cast significant doubt
  on the Group's ability to continue as a going concern. If we conclude that a material uncertainty exists, we are required
  to draw attention in our auditor's report to the related disclosures in the consolidated financial statements or, if such
  disclosures are inadequate, to modify our opinion. Our conclusions are based on the audit evidence obtained up to the
  date of our auditor's report. However, future events or conditions may cause the Group to cease to continue as a going
  concern.
- Evaluate the overall presentation, structure and content of the consolidated financial statements, including the disclosures, and whether the consolidated financial statements represent the underlying transactions and events in a manner that achieves fair presentation.
- Plan and perform the group audit to obtain sufficient appropriate audit evidence regarding the financial information of the entities or business units within the Group as a basis for forming an opinion on the consolidated financial statements. We are responsible for the direction, supervision and review of the audit work performed for purposes of the group audit. We remain solely responsible for our audit opinion.

We communicate with the Audit Committee regarding, among other matters, the planned scope and timing of the audit and significant audit findings, including any significant deficiencies in internal control that we identify during our audit.

We also provide the Audit Committee with a statement that we have complied with relevant ethical requirements regarding independence and to communicate with them all relationships and other matters that may reasonably be thought to bear on our independence, and where applicable, actions taken to eliminate threats or safeguards applied.

From the matters communicated with the Audit Committee, we determine those matters that were of most significance in the audit of the consolidated financial statements of the current period and are therefore the key audit matters. We describe these matters in our auditor's report unless law or regulation precludes public disclosure about the matter or when, in extremely rare circumstances, we determine that a matter should not be communicated in our report because the adverse consequences of doing so would reasonably be expected to outweigh the public interest benefits of such communication.

The engagement partner on the audit resulting in this independent auditor's report is Cheung Ng.

**Ernst & Young** *Certified Public Accountants* 

Hong Kong March 27, 2025

# SEMICONDUCTOR MANUFACTURING INTERNATIONAL CORPORATION CONSOLIDATED STATEMENT OF PROFIT OR LOSS AND OTHER COMPREHENSIVE INCOME For the year ended December 31, 2024

(In USD'000, except per share data)

	Notes	2024	2023
Revenue	6	8,029,921	6,321,560
Cost of sales		(6,581,953)	(5,103,816)
Gross profit		1,447,968	1,217,744
Research and development expenses		(765,279)	(707,275)
Selling and marketing expenses		(39,847)	(36,162)
General and administration expenses		(580,041)	(482,262)
Impairment losses on financial assets, net	36	(107)	1,255
Other operating income	7	411,206	364,447
Profit from operations		473,900	357,747
Interest income		546,061	736,591
Finance costs	8	(297,111)	(209,424)
Foreign exchange gain		11,261	11,155
Other gains, net	9	96,837	262,591
Share of profit of associates and a joint venture		28,610	28,789
Profit before tax		859,558	1,187,449
Income tax expense	10	(129,565)	(62,514)
Profit for the year	11	729,993	1,124,935
Other comprehensive income			
Items that may be reclassified to profit or loss in subsequent periods			
Exchange differences on translating foreign operations		(8,481)	(35,068)
Cash flow hedges	28	(92,569)	(80,633)
Total comprehensive income for the year		628,943	1,009,234
Profit for the year attributable to:			
Owners of the Company		492,748	902,526
Non-controlling interests		237,245	222,409
		729,993	1,124,935
Total comprehensive income for the year attributable to:			
Owners of the Company		391,704	786,893
Non-controlling interests		237,239	222,341
		628,943	1,009,234
Earnings per share			
Basic	14	\$0.06	\$0.11
Diluted	14	\$0.06	\$0.11

# SEMICONDUCTOR MANUFACTURING INTERNATIONAL CORPORATION **CONSOLIDATED STATEMENT OF FINANCIAL POSITION**As of December 31, 2024

	Notes	2024	2023
Assets			
Non-current assets			
Property, plant and equipment	16	28,092,037	23,944,961
Right-of-use assets	17	432,148	473,797
Intangible assets	18	24,268	33,662
Investments in associates	20	1,252,507	2,042,671
Investment in a joint venture	20	13	2,295
Deferred tax assets	10	29,212	13,194
Financial assets at fair value through profit or loss	21	427,373	481,969
Financial assets at amortised cost	21	3,747,134	6,891,233
Derivative financial instruments	21	-	12,087
Restricted cash	23	372,514	256,071
Other assets		327	209
Total non-current assets		34,377,533	34,152,149
Current assets			
Inventories	24	2,958,350	2,735,921
Prepayment and prepaid operating expenses		56,394	106,154
Trade and other receivables	25	840,153	1,170,008
Financial assets at fair value through profit or loss	21	272,257	214,629
Financial assets at amortised cost	21	4,206,926	2,948,991
Derivative financial instruments	21	66,054	42,836
Restricted cash	23	_	179,536
Cash and cash equivalents	21	6,364,189	6,215,058
		14,764,323	13,613,133
Assets classified as held-for-sale	26	19,392	22,030
Total current assets		14,783,715	13,635,163
Total assets		49,161,248	47,787,312

# SEMICONDUCTOR MANUFACTURING INTERNATIONAL CORPORATION CONSOLIDATED STATEMENT OF FINANCIAL POSITION

As of December 31, 2024

	Notes	2024	2023
Equity and liabilities			
Capital and reserves			
Ordinary shares	27	31,905	31,786
Share premium	27	14,266,359	14,117,072
Other reserves	28	142,470	286,917
Retained earnings	29	6,173,075	5,680,327
Equity attributable to owners of the Company		20,613,809	20,116,102
Non-controlling interests		11,255,849	10,729,514
Total equity		31,869,658	30,845,616
Non-current liabilities			
Borrowings	30	8,038,148	8,334,648
Lease liabilities	17	7,751	26,280
Bonds payable	31	-	599,115
Deferred tax liabilities	10	73,627	38,913
Deferred income	32	374,801	306,611
Derivative financial instruments	22	37,576	34,547
Total non-current liabilities		8,531,903	9,340,114
Current liabilities			
Trade and other payables	33	3,280,365	3,727,922
Contract liabilities	6	1,185,932	2,053,222
Borrowings	30	2,926,311	1,216,283
Lease liabilities	17	18,529	32,340
Bonds payable	31	605,258	-
Deferred income	32	198,645	173,097
Accrued liabilities	34	361,954	298,022
Derivative financial instruments	22	97,865	90,180
Current tax liabilities		84,828	10,516
Total current liabilities		8,759,687	7,601,582
Total liabilities		17,291,590	16,941,696
Total equity and liabilities		49,161,248	47,787,312

# SEMICONDUCTOR MANUFACTURING INTERNATIONAL CORPORATION CONSOLIDATED STATEMENT OF CHANGES IN EQUITY For the year ended December 31, 2024

	Ordinary shares (Note 27)	Share premium (Note 27)	Equity-settled employee benefit reserve (Note 28)	Foreign currency translation reserve (Note 28)	
As at January 1, 2023	31,651	13,963,465	142,754	(102,325)	
Profit for the year Other comprehensive income for the year	-	- -	-	– (35,000)	
Total comprehensive income for the year	_	-	-	(35,000)	
Issue of shares under share incentive plans Share-based compensation Share of other capital reserve of associates Capital injection from non-controlling interests Dilution of interests in subsidiaries	135 - - - -	153,607 - - - -	(96,965) 75,192 – – –	- - - -	
Subtotal	135	153,607	(21,773)	_	
As at December 31, 2023 and January 1, 2024	31,786	14,117,072	120,981	(137,325)	
Profit for the year Other comprehensive income for the year	- -	- -	- -	– (8,475)	
Total comprehensive income for the year	_	-	-	(8,475)	
Issue of shares under share incentive plans Share-based compensation Share of other capital reserve of associates	119 - -	149,287 - -	(97,209) 44,846 –	- - -	
Capital injection from non-controlling interests Dilution of interests in subsidiaries Payments for non-controlling interest	- - -	- - -	- - -	- - -	
Subtotal	119	149,287	(52,363)	_	
As at December 31, 2024	31,905	14,266,359	68,618 <sup>(1)</sup>	(145,800)(1)	

These reserve accounts comprise the other reserves of US\$142,470 thousand (December 31, 2023: US\$286,917 thousand) in the consolidated statement of financial position. (1)

# SEMICONDUCTOR MANUFACTURING INTERNATIONAL CORPORATION CONSOLIDATED STATEMENT OF CHANGES IN EQUITY

For the year ended December 31, 2024

Cash flow hedges reserve (Note 28)	Others	Retained earnings (Note 29)	Equity attributable to owner of the Company	Non-controlling interests	Total equity
94,933	241,697	4,777,801	19,149,976	9,811,445	28,961,421
_ (80,633)	-	902,526 –	902,526 (115,633)	222,409 (68)	1,124,935 (115,701)
(80,633)	_	902,526	786,893	222,341	1,009,234
	- - 6,204	- -	56,777 75,192 6,204	- 11,693	56,777 86,885 6,204
- - -	41,060	- - -	41,060	725,095 (41,060)	725,095
	47,264	-	179,233	695,728	874,961
14,300	288,961	5,680,327	20,116,102	10,729,514	30,845,616
– (92,569)	-	492,748 -	492,748 (101,044)	237,245 (6)	729,993 (101,050)
(92,569)	_	492,748	391,704	237,239	628,943
- - -	- - 17,481	- - -	52,197 44,846 17,481	- 5,660 -	52,197 50,506 17,481
- - -	(8,521) –	- - -	- (8,521) -	281,865 8,521 (6,950)	281,865 - (6,950)
-	8,960	-	106,003	289,096	395,099
(78,269) <sup>(1)</sup>	297,921(1)	6,173,075	20,613,809	11,255,849	31,869,658

# SEMICONDUCTOR MANUFACTURING INTERNATIONAL CORPORATION CONSOLIDATED STATEMENT OF CASH FLOWS For the year ended December 31, 2024

	Notes	2024	2023
Operating activities			
Profit for the year		729,993	1,124,935
Adjustments for:			
Income tax expense	10	129,565	62,514
Depreciation and amortisation	11	3,223,063	2,667,291
Equity-settled share-based payment expense	11	50,506	86,885
Interest income		(546,061)	(736,591)
Finance costs	8	297,111	209,424
Gain on disposal of property, plant and equipment and assets			
classified as held-for-sale	7	(18,513)	(858)
Gain on disposal of associates	9	(95,668)	(216,967)
Recognition of impairment losses	11	74,269	188,283
Fair value gains, net and dividend income from financial assets	9	(2,090)	(51,265)
Net loss on foreign exchange from non-operating activities		13,930	259,936
Share of profit of associates and a joint venture		(28,610)	(28,789)
Others		7,204	965
		3,834,699	3,565,763
Adjustments for the movements in working capital:			
Decrease/(increase) in trade and other receivables		323,804	(30,608)
Increase in inventories		(296,590)	(1,013,972)
Decrease in restricted cash relating to operating activities		46	23,575
Decrease in other operating assets		49,642	49,882
(Decrease)/increase in trade and other payables		(88,874)	465,987
(Decrease)/increase in contract liabilities		(867,290)	76,164
Increase/(decrease) in deferred income		93,738	(70,907)
Increase/(decrease) in other operating liabilities		75,976	(10,217)
Cash generated from operations		3,125,151	3,055,667
Interest paid		(205,958)	(210,951)
Interest received		304,667	496,399
Income taxes (paid)/returned		(48,305)	17,179
Net cash generated from operating activities		3,175,555	3,358,294

# SEMICONDUCTOR MANUFACTURING INTERNATIONAL CORPORATION CONSOLIDATED STATEMENT OF CASH FLOWS

For the year ended December 31, 2024

	2024	2023
Investing activities		
Acquisition of financial assets at fair value through profit or loss	(807,401)	(1,213,359)
Proceeds from sale of financial assets at fair value through profit or loss	795,377	1,124,834
Acquisition of financial assets at amortised cost	(855,710)	(6,610,647)
Proceeds from maturity of financial assets at amortised cost	2,939,764	7,836,620
Acquisition of property, plant and equipment	(7,664,215)	(7,630,407)
Proceeds from disposal of property, plant and equipment and assets		
classified as held-for-sale	29,205	3,590
Acquisition of intangible assets	(5,592)	(2,222)
Acquisition of land-use right	(84)	(818)
Capital injection in associates	(74,516)	(110,052)
Proceeds from sale of equity interests in associates and a joint venture	1,006,426	208,544
Dividends received from associates	2,985	8,934
Guarantee deposits refunded/(paid)	24,136	(24,168)
Proceeds from settlement of derivative financial instruments	91,188	201,579
Net cash used in investing activities	(4,518,437)	(6,207,572)
Financing activities		
Proceeds from borrowings	3,412,203	4,657,043
Repayment of borrowings	(1,873,404)	(2,918,575)
Repayment of the principal portion of the lease liabilities	(32,345)	(51,981)
Proceeds from issue of shares under share incentive plans	52,197	56,777
Capital injection from non-controlling interests	281,865	725,095
Payments for non-controlling interest	(6,950)	_
Guarantee deposits refunded	-	21,032
Payments for settlement of derivative financial instruments	(225,230)	(23,053)
Net cash generated from financing activities	1,608,336	2,466,338
Net increase/(decrease) in cash and cash equivalents	265,454	(382,940)
Cash and cash equivalents at the beginning of the year	6,215,058	6,932,587
Effects of exchange rate changes on cash and cash equivalents	(116,323)	(334,589)
Cash and cash equivalents at the end of the year	6,364,189	6,215,058

For the year ended December 31, 2024

# 1. GENERAL INFORMATION

The Company was established under the laws of the Cayman Islands on April 3, 2000. The Company's ordinary shares are listed on the mainboard of Stock Exchange of Hong Kong Limited and the SSE STAR Market, respectively. The address of the principal place of business is 18 Zhangjiang Road, Pudong New Area, Shanghai, China, 201203. The registered address is at Cricket Square, Hutchins Drive, P.O. Box 2681, Grand Cayman, KY1-1111 Cayman Islands.

The Company is an investment holding company. The subsidiaries of the Company are engaged in the manufacture and testing of integrated circuits wafer (silicon wafers and various compound semiconductors), the rendering of the development, design and technical services related to integrated circuits, the manufacture of photomask, the testing and sale of self-produced products, and other services. The subsidiaries and their activities are set out in Note 19.

# 2. BASIS OF PREPARATION

These financial statements have been prepared in accordance with all applicable International Financial Reporting Standards ("IFRSs") issued by the International Accounting Standards Board ("IASB") and the disclosure requirements of the Hong Kong Companies Ordinance. They have been prepared under the historical cost convention, except for certain equity investments, monetary funds and derivative financial instruments which have been measured at fair value. Assets classified as held-for-sale are stated at the lower of their carrying amounts and fair values less costs to sell as further explained in Note 4.

These financial statements are presented in United States dollars ("USD") and all values are rounded to the nearest thousand except when otherwise indicated.

#### BASIS OF CONSOLIDATION

The consolidated financial statements include the financial statements of the Company and its subsidiaries (the "Group") for the year ended December 31, 2024. A subsidiary is an entity (including a structured entity), directly or indirectly, controlled by the Company. Control is achieved when the Group is exposed, or has rights, to variable returns from its involvement with the investee and has the ability to affect those returns through its power over the investee (i.e., existing rights that give the Group the current ability to direct the relevant activities of the investee).

Generally, there is a presumption that a majority of voting rights results in control. When the Company has less than a majority of the voting or similar rights of an investee, the Group considers all relevant facts and circumstances in assessing whether it has power over an investee, including:

- the contractual arrangement with the other vote holders of the investee;
- rights arising from other contractual arrangements; and
- the Group's voting rights and potential voting rights.

The financial statements of the subsidiaries are prepared for the same reporting period as the Company, using consistent accounting policies. The results of subsidiaries are consolidated from the date on which the Group obtains control, and continue to be consolidated until the date that such control ceases.

Profit or loss and each component of other comprehensive income are attributed to the owners of the parent of the Group and to the non-controlling interests, even if this results in the non-controlling interests having a deficit balance. All intra-group assets and liabilities, equity, income, expenses and cash flows relating to transactions between members of the Group are eliminated in full on consolidation.

The Group reassesses whether or not it controls an investee if facts and circumstances indicate that there are changes to one or more of the three elements of control described above. A change in the ownership interest of a subsidiary, without a loss of control, is accounted for as an equity transaction.

If the Group loses control over a subsidiary, it derecognises the related assets (including goodwill), liabilities, any non-controlling interest and the exchange fluctuation reserve; and recognises the fair value of any investment retained and any resulting surplus or deficit in profit or loss. The Group's share of components previously recognised in other comprehensive income is reclassified to profit or loss or retained profits, as appropriate, on the same basis as would be required if the Group had directly disposed of the related assets or liabilities.

# 3. CHANGES IN ACCOUNTING POLICIES AND DISCLOSURES

# IFRSS MANDATORILY EFFECTIVE FOR THE YEAR

The Group has adopted the following revised IFRSs for the first time for the current year's financial statements.

Amendments to IFRS 16

Lease Liability in a Sale and Leaseback

Amendments to IAS 1

Classification of Liabilities as Current or Non-current
(the "2020 Amendments")

Amendments to IAS 1

Non-current Liabilities with Covenants
(the "2022 Amendments")

Amendments to IAS 7 and IFRS 7

Supplier Finance Arrangements

For the year ended December 31, 2024

# 3. CHANGES IN ACCOUNTING POLICIES AND DISCLOSURES (continued)

#### IFRSS MANDATORILY EFFECTIVE FOR THE YEAR (continued)

The nature and the impact of the revised IFRSs are described below:

Amendments to IFRS 16 specify the requirements that a seller-lessee uses in measuring the lease liability arising in a sale and leaseback transaction to ensure the seller-lessee does not recognise any amount of the gain or loss that relates to the right of use it retains. Since the Group has no sale and leaseback transactions with variable lease payments that do not depend on an index or a rate occurring from the date of initial application of IFRS 16, the amendments did not have any impact on the financial position or performance of the Group.

The 2020 Amendments clarify the requirements for classifying liabilities as current or non-current, including what is meant by a right to defer settlement and that a right to defer must exist at the end of the reporting period. Classification of a liability is unaffected by the likelihood that the entity will exercise its right to defer settlement. The amendments also clarify that a liability can be settled in its own equity instruments, and that only if a conversion option in a convertible liability is itself accounted for as an equity instrument would the terms of a liability not impact its classification. The 2022 Amendments further clarify that, among covenants of a liability arising from a loan arrangement, only those with which an entity must comply on or before the reporting date affect the classification of that liability as current or non-current. Additional disclosures are required for non-current liabilities that are subject to the entity complying with future covenants within 12 months after the reporting period. The Group has reassessed the terms and conditions of its liabilities as at 1 January 2023 and 2024 and concluded that the classification of its liabilities as current or non-current remained unchanged upon initial application of the 2020 Amendments and 2022 Amendments. Accordingly, the amendments did not have any impact on the financial position or performance of the Group.

Amendments to IAS 7 and IFRS 7 clarify the characteristics of supplier finance arrangements and require additional disclosure of such arrangements. The disclosure requirements in the amendments are intended to assist users of financial statements in understanding the effects of supplier finance arrangements on an entity's liabilities, cash flows and exposure to liquidity risk. As the Group does not have supplier finance arrangements, the amendments did not have any impact on the Group's financial statements.

# IFRSS ISSUED BUT NOT YET EFFECTIVE

The Group has not applied the following new and revised IFRSs, which have been issued but are not yet effective, in these financial statements. The Group intends to apply these new and revised IFRSs, if applicable, when they become effective.

IFRS 18

Presentation and Disclosure in Financial Statements<sup>(3)</sup>

Subsidiaries without Public Accountability: Disclosures<sup>(3)</sup>

Amendments to IFRS 9 and IFRS 7

Amendments to the Classification and Measurement of Financial Instruments<sup>(2)</sup>

Amendments to IFRS 10 and IAS 28

Sale or Contribution of Assets between an Investor and its Associate or Joint Venture<sup>(4)</sup>

Amendments to IAS 21

Lack of Exchangeability<sup>(1)</sup>

Amendments to IFRS 1, IFRS 7, IFRS 9, IFRS 10 and IAS 7(2)

Standards – Volume 11

Annual Improvements to IFRS Accounting

Effective for annual periods beginning on or after January 1, 2025
Effective for annual periods beginning on or after January 1, 2026
Effective for annual/reporting periods beginning on or after January 1, 2027

No mandatory effective date yet determined but available for adoption

Further information about those IFRSs that are expected to be applicable to the Group is described below.

IFRS 18 replaces IAS 1 *Presentation of Financial Statements*. While a number of sections have been brought forward from IAS 1 with limited changes, IFRS 18 introduces new requirements for presentation within the statement of profit or loss, including specified totals and subtotals. Entities are required to classify all income and expenses within the statement of profit or loss into one of the five categories: operating, investing, financing, income taxes and discontinued operations and to present two new defined subtotals. It also requires disclosures about management-defined performance measures in a single note and introduces enhanced requirements on the grouping (aggregation and disaggregation) and the location of information in both the primary financial statements and the notes. Some requirements previously included in IAS 1 are moved to IAS 8 *Accounting Policies, Changes in Accounting Estimates and Errors,* which is renamed as IAS 8 *Basis of Preparation of Financial Statements.* As a consequence of the issuance of IFRS 18, limited, but widely applicable, amendments are made to IAS 7 *Statement of Cash Flows,* IAS 33 *Earnings per Share* and IAS 34 *Interim Financial Reporting.* In addition, there are minor consequential amendments to other IFRSs. IFRS 18 and the consequential amendments to other IFRSs are effective for annual periods beginning on or after January 1, 2027 with earlier application permitted. Retrospective application is required. The Group is currently analysing the new requirements and assessing the impact of IFRS 18 on the presentation and disclosure of the Group's financial statements.

For the year ended December 31, 2024

# 3. CHANGES IN ACCOUNTING POLICIES AND DISCLOSURES (continued)

# **IFRSS ISSUED BUT NOT YET EFFECTIVE** (continued)

Amendments to IFRS 9 and IFRS 7 clarify the date on which a financial asset or financial liability is derecognised and introduce an accounting policy option to derecognise a financial liability that is settled through an electronic payment system before the settlement date if specified criteria are met. The amendments clarify how to assess the contractual cash flow characteristics of financial assets with environmental, social and governance and other similar contingent features. Moreover, the amendments clarify the requirements for classifying financial assets with non-recourse features and contractually linked instruments. The amendments also include additional disclosures for investments in equity instruments designated at fair value through other comprehensive income and financial instruments with contingent features. The amendments shall be applied retrospectively with an adjustment to opening retained profits (or other component of equity) at the initial application date. Prior periods are not required to be restated and can only be restated without the use of hindsight. Earlier application of either all the amendments at the same time or only the amendments related to the Classification of financial assets is permitted. The amendments are not expected to have any significant impact on the Group's financial statements.

Amendments to IFRS 10 and IAS 28 address an inconsistency between the requirements in IFRS 10 and in IAS 28 in dealing with the sale or contribution of assets between an investor and its associate or joint venture. The amendments require a full recognition of a gain or loss resulting from a downstream transaction when the sale or contribution of assets constitutes a business. For a transaction involving assets that do not constitute a business, a gain or loss resulting from the transaction is recognised in the investor's profit or loss only to the extent of the unrelated investor's interest in that associate or joint venture. The amendments are to be applied prospectively. The previous mandatory effective date of amendments to IFRS 10 and IAS 28 was removed by the IASB. However, the amendments are available for adoption now.

Amendments to IAS 21 specify how an entity shall assess whether a currency is exchangeable into another currency and how it shall estimate a spot exchange rate at a measurement date when exchangeability is lacking. The amendments require disclosures of information that enable users of financial statements to understand the impact of a currency not being exchangeable. Earlier application is permitted. When applying the amendments, an entity cannot restate comparative information. Any cumulative effect of initially applying the amendments shall be recognised as an adjustment to the opening balance of retained profits or to the cumulative amount of translation differences accumulated in a separate component of equity, where appropriate, at the date of initial application. The amendments are not expected to have any significant impact on the Group's financial statements.

Annual Improvements to IFRS Accounting Standards – Volume 11 set out amendments to IFRS 1, IFRS 7 (and the accompanying Guidance on implementing IFRS 7), IFRS 9, IFRS 10 and IAS 7. Details of the amendments that are expected to be applicable to the Group are as follows:

- IFRS 7 Financial Instruments: Disclosures: The amendments have updated certain wording in paragraph B38 of IFRS 7 and paragraphs IG1, IG14 and IG20B of the Guidance on implementing IFRS 7 for the purpose of simplification or achieving consistency with other paragraphs in the standard and/or with the concepts and terminology used in other standards. In addition, the amendments clarify that the Guidance on implementing IFRS 7 does not necessarily illustrate all the requirements in the referenced paragraphs of IFRS 7 nor does it create additional requirements. Earlier application is permitted. The amendments are not expected to have any significant impact on the Group's financial statements.
- IFRS 9 Financial Instruments: The amendments clarify that when a lessee has determined that a lease liability has been extinguished in accordance with IFRS 9, the lessee is required to apply paragraph 3.3.3 of IFRS 9 and recognise any resulting gain or loss in profit or loss. In addition, the amendments have updated certain wording in paragraph 5.1.3 of IFRS 9 and Appendix A of IFRS 9 to remove potential confusion. Earlier application is permitted. The amendments are not expected to have any significant impact on the Group's financial statements.
- IFRS 10 Consolidated Financial Statements: The amendments clarify that the relationship described in paragraph B74 of IFRS 10 is just one example of various relationships that might exist between the investor and other parties acting as de facto agents of the investor, which removes the inconsistency with the requirement in paragraph B73 of IFRS 10. Earlier application is permitted. The amendments are not expected to have any significant impact on the Group's financial statements.
- IAS 7 Statement of Cash Flows: The amendments replace the term "cost method" with "at cost" in paragraph 37 of IAS 7 following the prior deletion of the definition of "cost method". Earlier application is permitted. The amendments are not expected to have any impact on the Group's financial statements.

For the year ended December 31, 2024

# 4. MATERIAL ACCOUNTING POLICIES

# **INVESTMENTS IN ASSOCIATES AND A JOINT VENTURE**

An associate is an entity over which the Group has significant influence and that is neither a subsidiary nor an interest in a joint venture. Significant influence is the power to participate in the financial and operating policy decisions of the investee, but is not control or joint control over those policies.

A joint venture is a type of joint arrangement whereby the parties that have joint control of the arrangement have rights to the net assets of the joint venture. Joint control is the contractually agreed sharing of control of an arrangement, which exists only when decisions about the relevant activities require the unanimous consent of the parties sharing control.

The Group's investments in associates and a joint venture are stated in the consolidated statement of financial position at the Group's share of net assets under the equity method of accounting, less any impairment losses.

The Group's share of the post-acquisition results and other comprehensive income of associates and a joint venture is included in the consolidated statement of profit or loss and other comprehensive income. In addition, when there has been a change recognised directly in the equity of the associate or joint venture, the Group recognises its share of any changes, when applicable, in the consolidated statement of changes in equity. Unrealised gains and losses resulting from transactions between the Group and its associates or joint venture are eliminated to the extent of the Group's investments in the associates or a joint venture, except where unrealised losses provide evidence of an impairment of the assets transferred. Upon the acquisition of the ownership interest in an associate or a joint venture, any excess of the cost of the investment over the Group's share of the net fair value of the identifiable assets and liabilities of the investee is recognised as goodwill, which is included within the carrying amount of the investment.

Upon loss of significant influence over the associate or joint control over the joint venture, the Group measures and recognises any retained investment at its fair value. Any difference between the carrying amount of the associate or joint venture upon loss of significant influence or joint control and the fair value of the retained investment and proceeds from disposal is recognised in profit or loss.

#### FAIR VALUE MEASUREMENT

The Group measures its derivative financial instruments, monetary funds and equity investments at fair value at the end of each reporting period. Fair value is the price that would be received to sell an asset or paid to transfer a liability in an orderly transaction between market participants at the measurement date. The fair value measurement is based on the presumption that the transaction to sell the asset or transfer the liability takes place either in the principal market for the asset or liability, or in the absence of a principal market, in the most advantageous market for the asset or liability. The principal or the most advantageous market must be accessible by the Group. The fair value of an asset or a liability is measured using the assumptions that market participants would use when pricing the asset or liability, assuming that market participants act in their economic best interest.

A fair value measurement of a non-financial asset takes into account a market participant's ability to generate economic benefits by using the asset in its highest and best use or by selling it to another market participant that would use the asset in its highest and best use.

The Group uses valuation techniques that are appropriate in the circumstances and for which sufficient data are available to measure fair value, maximising the use of relevant observable inputs and minimising the use of unobservable inputs.

All assets and liabilities for which fair value is measured or disclosed in the financial statements are categorised within the fair value hierarchy, described as follows, based on the lowest level input that is significant to the fair value measurement as a whole:

- Level 1 based on quoted prices (unadjusted) in active markets for identical assets or liabilities
- Level 2 based on valuation techniques for which the lowest level input that is significant to the fair value measurement is observable, either directly or indirectly
- Level 3 based on valuation techniques for which the lowest level input that is significant to the fair value measurement is unobservable

For assets and liabilities that are recognised in the financial statements on a recurring basis, the Group determines whether transfers have occurred between levels in the hierarchy by reassessing categorisation (based on the lowest level input that is significant to the fair value measurement as a whole) at the end of each reporting period.

For the year ended December 31, 2024

# 4. MATERIAL ACCOUNTING POLICIES (continued)

### REVENUE RECOGNITION

### Revenue from contracts with customers

Revenue from contracts with customers is recognised when control of goods or services is transferred to the customers at an amount that reflects the consideration to which the Group expects to be entitled in exchange for those goods or services. When the consideration in a contract includes a variable amount, the amount of consideration is estimated to which the Group will be entitled in exchange for transferring the goods or services to the customer. The variable consideration is estimated at contract inception and constrained until it is highly probable that a significant revenue reversal in the amount of cumulative revenue recognised will not occur when the associated uncertainty with the variable consideration is subsequently resolved.

When the contract contains a financing component which provides the customer with a significant benefit of financing the transfer of goods or services to the customer for more than 1 year, revenue is measured at the present value of the amount receivable, discounted using the discount rate that would be reflected in a separate financing transaction between the Group and the customer at contract inception.

When the contract contains a financing component which provides the Group with a significant financial benefit for more than 1 year, revenue recognised under the contract includes the interest expense accreted on the contract liability under the effective interest method. For a contract where the period between the payment by the customer and the transfer of the promised goods or services is 1 year or less, the transaction price is not adjusted for the effects of a significant financing component, using the practical expedient in IFRS 15.

Revenues are recognised when, or as, the control of the goods or services is transferred to the customer. Depending on the terms of the contract and the laws applicable, control of the goods and services may be transferred over time or at a point in time. Control of the goods and services is transferred over time if the Group's performance:

- provides all of the benefits received and consumed simultaneously by the customer;
- creates and enhances an asset that the customer controls as the Group performs; or
- does not create an asset with an alternative use to the Group and the Group has an enforceable right to payment for performance completed to date.

If control of the goods and services transfers over time, revenue is recognised over the period of the contract by reference to the progress towards complete satisfaction of that performance obligation. Otherwise, revenue is recognised at a point in time when the customer obtains control of the goods and services.

Contracts with customers may include multiple performance obligations. For such arrangements, the Group allocates revenue to each performance obligation based on its relative standalone selling price. The Group generally determines standalone selling prices based on the prices charged to customers. If the stand-alone selling price is not directly observable, it is estimated using expected cost plus a margin or adjusted market assessment approach, depending on the availability of observable information. Assumptions and estimations have been made in estimating the relative selling price of each distinct performance obligation, and changes in judgements on these assumptions and estimates may impact the revenue recognition.

# Sale of goods

The Group manufactures semiconductor wafers for its customers based on the customers' designs and specifications pursuant to manufacturing agreements and/or purchase orders. The Group also sells certain semiconductor standard products to customers. Revenue from the sale of wafer is recognised at the point in time when control of the asset is transferred to the customer, generally on delivery of the wafer.

Customers have the right of return within 1 year pursuant to warranty provisions. The Group typically performs tests of its products prior to shipment to identify yield rate per wafer. Occasionally, product tests performed after shipment identify yields below the level agreed with the customer. In those circumstances, the customer arrangement may provide for a reduction to the price paid by the customer or for the costs to return products and to ship replacement products to the customer. The Group estimates the amount of sales returns and the cost of replacement products based on the historical trend of returns and warranty replacements relative to sales as well as a consideration of any current information regarding specific known product defects at customers that may exceed historical trends.

### Contract liabilities

A contract liability is recognised when a payment is received or a payment is due (whichever is earlier) from a customer before the Group transfers the related goods or services. Contract liabilities are recognised as revenue when the Group satisfies performance obligation under the contract (i.e., transfers control of the related goods or services to the customer).

# Rendering of services

Revenue from the rendering testing services is recognised over time, using an input method to measure progress towards complete satisfaction of the service, because the Group does not create an asset with an alternative use to the Group and the Group has an enforceable right to payment for performance completed to date. The input method recognises revenue based on the proportion of the actual costs incurred relative to the estimated total costs for satisfaction of the services.

For the year ended December 31, 2024

# 4. MATERIAL ACCOUNTING POLICIES (continued)

### **REVENUE RECOGNITION** (continued)

#### Revenue from other sources

Rental income is recognised on a time proportion basis over the lease terms. Variable lease payments that do not depend on an index or a rate are recognised as income in the reporting period in which they are incurred.

#### Other income

Interest income is recognised on an accrual basis using the effective interest method by applying the rate that exactly discounts the estimated future cash receipts over the expected life of the financial instrument or a shorter period, when appropriate, to the net carrying amount of the financial asset.

Dividend income is recognised when the shareholders' right to receive payment has been established, it is probable that the economic benefits associated with the dividend will flow to the Group and the amount of the dividend can be measured reliably.

### **FOREIGN CURRENCIES**

These consolidated financial statements are presented in United States dollars ("USD"), which is the Company's functional currency and the Group's presentation currency.

Foreign currency transactions recorded by the entities in the Group are initially recorded using their respective functional currency rates prevailing at the dates of the transactions. Monetary assets and liabilities denominated in foreign currencies are translated at the functional currency rates of exchange ruling at the end of the reporting period. Differences arising on settlement or translation of monetary items are recognised in profit or loss.

Non-monetary items that are measured in terms of historical cost in a foreign currency are translated using the exchange rates at the dates of the initial transactions

The functional currencies of certain subsidiaries, joint ventures and associates are currencies other than the United States dollar. As at the end of the reporting period, the assets and liabilities of these entities are translated into United States dollars at the exchange rates prevailing at the end of the reporting period and their statements of profit or loss are translated into United States dollars at the average exchange rates that for the period, unless exchange rates fluctuate significantly during that period, in which case the exchange rates that approximate to those prevailing at the dates of the transactions are used. The resulting exchange differences are recognised in other comprehensive income and accumulated in the exchange fluctuation reserve, except to the extent that the differences are attributable to non-controlling interests.

On disposal of a foreign operation, the cumulative amount in the reserve relating to that particular foreign operation is recognised in profit or loss.

### **BORROWING COSTS**

Borrowing costs directly attributable to the acquisition, construction or production of qualifying assets, which are assets that necessarily take a substantial period of time to get ready for their intended use or sale, are added to the cost of those assets, until such time as the assets are substantially ready for their intended use or sale.

All other borrowing costs are recognised in profit or loss in the period in which they are incurred. Borrowing costs consist of interest and other costs that an entity incurs in connection with the borrowing of funds.

# **EVENT AFTER THE REPORTING PERIOD**

If the Group receives information after the reporting period, but prior to the date of authorisation for issue, about conditions that existed at the end of the reporting period, it will assess whether the information affects the amounts that it recognises in its financial statements. The Group will adjust the amounts recognised in its financial statements to reflect any adjusting events after the reporting period and update the disclosures that relate to those conditions in light of the new information. For non-adjusting events after the reporting period, the Group will not change the amounts recognised in its financial statements, but will disclose the nature of the non-adjusting events and an estimate of their financial effects, or a statement that such an estimate cannot be made, if applicable.

### **GOVERNMENT FUNDING**

Government funding is recognised at their fair value where there is reasonable assurance that the funding will be received and all attaching conditions will be complied with. When the funding relates to an expense item, it is recognised as income on a systematic basis over the periods that the costs, for which it is intended to compensate, are expensed.

Where the funding relates to an asset, the fair value is credited to a deferred income account and is released to profit or loss over the expected useful life of the relevant asset by equal annual instalments or deducted from the carrying amount of the asset and released to profit or loss by way of a reduced depreciation charge.

For the year ended December 31, 2024

# 4. MATERIAL ACCOUNTING POLICIES (continued)

#### OTHER EMPLOYEE BENEFITS

### Retirement benefits

The Group's Chinese employees are entitled to a retirement benefit based on their salary and their length of service in accordance with a state-managed pension plan. The PRC government is responsible for the pension liability to these retired staff. The Group is required to make contributions to the state-managed retirement plan at a rate equal to 14.0% to 16.0% of the monthly basic salary of current employees. The Group has no further payment obligations once the contributions have been paid and there are no forfeited contributions that may be used by the Group. The costs are recognised in profit or loss or in underlying assets as they become payable.

#### SHARE-BASED PAYMENT ARRANGEMENTS

The Company operates share option schemes. Employees (including directors) of the Group receive remuneration in the form of share-based payments, whereby employees render services in exchange for equity instruments ("equity-settled transactions").

The cost of equity-settled transactions with employees is measured by reference to the fair value of the equity instruments at the grant date.

The fair value determined at the grant date of the equity-settled transactions is expensed on a graded vesting basis over the vesting period, based on the Group's estimate of equity instruments that will eventually vest, with a corresponding increase in equity. At the end of each reporting period, the Group revises its estimate of the number of equity instruments expected to vest. The impact of the revision of the original estimates, if any, is recognised in profit or loss such that the cumulative expense reflects the revised estimate, with a corresponding adjustment to the equity-settled employee benefits reserve. When share options are exercised, the amount previously recognised in the reserve will be transferred to share premium.

Service and non-market performance conditions are not taken into account when determining the grant date fair value, but the likelihood of the conditions being met is assessed as part of the Group's best estimate of the number of equity instruments that will ultimately vest. Market performance conditions are reflected within the grant date fair value. Any other conditions attached to an equity instrument, but without an associated service requirement, are considered to be non-vesting conditions. Non-vesting conditions are reflected in the fair value of an equity instrument and lead to an immediate expensing of an equity instrument unless there are other service and/or performance conditions.

For equity instruments that do not ultimately vest because non-market performance and/or service conditions have not been met, no expense is recognised. Where equity instruments include a market or non-vesting condition, the transactions are treated as vesting irrespective of whether the market or non-vesting condition is satisfied, provided that all other performance and/or service conditions are satisfied.

Where an equity-settled equity instrument is cancelled, it is treated as if it had vested on the date of cancellation, and any expense not yet recognised for the equity instrument is recognised immediately. This includes any equity instrument where non-vesting conditions within the control of either the Group or the employee are not met. However, if a new equity instrument is substituted for the cancelled equity instrument, and is designated as a replacement equity instrument on the date that it is granted, the cancelled and new equity instruments are treated as if they were a modification of the original equity instrument, as described in the previous paragraph.

The dilutive effect of outstanding options is reflected as additional share dilution in the computation of earnings per share.

#### **INCOME TAX**

Income tax comprises current and deferred tax. Income tax relating to items recognised outside profit or loss is recognised outside profit or loss, either in other comprehensive income or directly in equity.

### Current tax

Current tax assets and liabilities are measured at the amount expected to be recovered from or paid to the taxation authorities, based on tax rates (and tax laws) that have been enacted or substantively enacted by the end of the reporting period, taking into consideration interpretations and practices prevailing in the countries in which the Group operates.

#### Deferred tax

Deferred tax is provided, using the liability method, on all temporary differences at the end of the reporting period between the tax bases of assets and liabilities and their carrying amounts for financial reporting purposes.

Deferred tax liabilities are recognised for all taxable temporary differences, except:

- when the deferred tax liability arises from the initial recognition of goodwill or an asset or liability in a transaction that is not a business combination and, at the time of the transaction, affects neither the accounting profit nor taxable profit or loss and does not give rise to equal taxable and deductible temporary differences; and
- in respect of taxable temporary differences associated with investments in subsidiaries, associates and joint ventures, when the timing of the reversal of the temporary differences can be controlled and it is probable that the temporary differences will not reverse in the foreseeable future.

For the year ended December 31, 2024

# 4. MATERIAL ACCOUNTING POLICIES (continued)

### **INCOME TAX** (continued)

### **Deferred tax** (continued)

Deferred tax assets are recognised for all deductible temporary differences, and the carryforward of unused tax credits and any unused tax losses. Deferred tax assets are recognised to the extent that it is probable that taxable profit will be available against which the deductible temporary differences, and the carryforward of unused tax credits and unused tax losses can be utilised, except:

- when the deferred tax asset relating to the deductible temporary differences arises from the initial recognition of
  an asset or liability in a transaction that is not a business combination and, at the time of the transaction, affects
  neither the accounting profit nor taxable profit or loss and does not give rise to equal taxable and deductible
  temporary differences; and
- in respect of deductible temporary differences associated with investments in subsidiaries, associates and joint ventures, deferred tax assets are only recognised to the extent that it is probable that the temporary differences will reverse in the foreseeable future and taxable profit will be available against which the temporary differences can be utilised.

#### PROPERTY, PLANT AND EQUIPMENT AND DEPRECIATION

Property, plant and equipment, other than construction in progress, held for use in the production or supply of goods or services, or for administrative purposes, are stated in the consolidated statement of financial position at their costs, less accumulated depreciation and any impairment losses. Such cost comprises its purchase price and any directly attributable costs of bringing the asset to its working condition and location for its intended use.

The Group constructs certain of its plant and equipment. In addition to costs under the construction contracts, the costs that are directly related to the construction and acquisition of such plant and equipment are capitalised. Depreciation is recorded at the time assets are ready for their intended use. Such properties are classified to the appropriate categories of property, plant and equipment when completed and ready for intended use. Depreciation of these assets, on the same basis as other property assets, commences when the assets are ready for their intended use.

Expenditure incurred after items of property, plant and equipment have been put into operation, such as repairs and maintenance, is normally charged to profit or loss in the period in which it is incurred. In situations where the recognition criteria are satisfied, the expenditure for a major inspection is capitalised in the carrying amount of the asset as a replacement. Where significant parts of property, plant and equipment are required to be replaced at intervals, the Group recognises such parts as individual assets with specific useful lives and depreciates them accordingly.

Depreciation is calculated on the straight-line basis to write off the cost of each item of property, plant and equipment to its residual value over its estimated useful life. The principal annual rates used for this purpose are as follows:

Buildings 25 years 4%

Machinery and equipment 5 to 10 years 10% to 20% Office equipment 3 to 5 years 20% to 331/3%

An item at property, plant and equipment is derecognised upon disposal or when no future economic benefits are expected to arise from the continued use of the asset. Any gain or loss arising on the disposal or retirement of an item of property, plant and equipment is determined as the difference between the sales proceeds and the carrying amount of the asset and is recognised in profit or loss.

Construction in progress is stated at cost less any impairment losses, and is not depreciated. It is reclassified to the appropriate category of property, plant and equipment when completed and ready for use.

### INTANGIBLE ASSETS (OTHER THAN GOODWILL)

The Group's intangible assets consist primarily of technology, licenses and patents, which are acquired separately and measured on initial recognition at cost. Intangible assets are subsequently amortised over the useful economic life of 3 to 15 years and assessed for impairment whenever there is an indication that the intangible asset may be impaired. The amortisation period and the amortisation method for an intangible asset are reviewed at least at each financial year end.

For the year ended December 31, 2024

# 4. MATERIAL ACCOUNTING POLICIES (continued)

### **IMPAIRMENT OF NON-FINANCIAL ASSETS**

Where an indication of impairment exists, or when annual impairment testing for an asset is required (other than inventories, contract assets, deferred tax assets, financial assets and non-current assets classified as held for sale), the asset's recoverable amount is estimated. An asset's recoverable amount is the higher of the asset's or cash-generating unit's value in use and its fair value less costs of disposal, and is determined for an individual asset, unless the asset does not generate cash inflows that are largely independent of those from other assets or groups of assets, in which case the recoverable amount is determined for the cash-generating unit to which the asset belongs.

An impairment loss is recognised only if the carrying amount of an asset exceeds its recoverable amount. In assessing value in use, the estimated future cash flows are discounted to their present value using a pre-tax discount rate that reflects current market assessments of the time value of money and the risks specific to the asset. An impairment loss is charged to profit or loss in the period in which it arises in those expense categories consistent with the function of the impaired asset.

An assessment is made at the end of each reporting period as to whether there is an indication that previously recognised impairment losses may no longer exist or may have decreased. If such an indication exists, the recoverable amount is estimated. A previously recognised impairment loss of an asset other than goodwill is reversed only if there has been a change in the estimates used to determine the recoverable amount of that asset, but not to an amount higher than the carrying amount that would have been determined (net of any depreciation/amortisation) had no impairment loss been recognised for the asset in prior years. A reversal of such an impairment loss is credited to profit or loss in the period in which it arises.

#### **LEASES**

The Group assesses at contract inception whether a contract is, or contains, a lease. A contract is, or contains, a lease if the contract conveys the right to control the use of an identified asset for a period of time in exchange for consideration.

#### Group as a lessee

The Group applies a single recognition and measurement approach for all leases, except for short-term leases and leases of low-value assets. The Group recognises lease liabilities to make lease payments and right-of-use assets representing the right to use the underlying assets.

### Right-of-use assets

Right-of-use assets are recognised at the commencement date of the lease (that is the date the underlying asset is available for use). Right-of-use assets are measured at cost, less any accumulated depreciation and any impairment losses, and adjusted for any remeasurement of lease liabilities. The cost of right-of-use assets includes the amount of lease liabilities recognised, initial direct costs incurred, and lease payments made at or before the commencement date less any lease incentives received.

Right-of-use assets are depreciated on a straight-line basis over the shorter of the lease terms and the estimated useful lives of the assets as follows:

Buildings5 to 6 yearsMachinery and equipment3 to 5 yearsLand-use right50 to 70 years

If ownership of the leased asset transfers to the Group by the end of the lease term or the cost reflects the exercise of a purchase option, depreciation is calculated using the estimated useful life of the asset.

#### Lease liabilities

Lease liabilities are recognised at the commencement date of the lease at the present value of lease payments to be made over the lease term. The lease payments include fixed payments (including in-substance fixed payments) less any lease incentives receivable, variable lease payments that depend on an index or a rate, and amounts expected to be paid under residual value guarantees. The lease payments also include the exercise price of a purchase option reasonably certain to be exercised by the Group and payments of penalties for termination of a lease, if the lease term reflects the Group exercising the option to terminate the lease. The variable lease payments that do not depend on an index or a rate are recognised as an expense in the period in which the event or condition that triggers the payment occurs.

In calculating the present value of lease payments, the Group uses its incremental borrowing rate at the lease commencement date because the interest rate implicit in the lease is not readily determinable. After the commencement date, the amount of lease liabilities is increased to reflect the accretion of interest and reduced for the lease payments made. In addition, the carrying amount of lease liabilities is remeasured if there is a modification, a change in the lease term, a change in lease payments (e.g., a change to future lease payments resulting from a change in an index or rate) or a change in assessment of an option to purchase the underlying asset.

# Short-term leases and leases of low-value assets

The Group applies the short-term lease recognition exemption to its short-term leases of vehicle and computer (that is those leases that have a lease term of 12 months or less from the commencement date and do not contain a purchase option). It also applies the recognition exemption for leases of low-value assets to leases of office equipment and computers that are considered to be of low value.

Lease payments on short-term leases and leases of low-value assets are recognised as an expense on a straight-line basis over the lease term

For the year ended December 31, 2024

# 4. MATERIAL ACCOUNTING POLICIES (continued)

### **LEASES** (continued)

### Group as a lessor

Leases in which the Group does not transfer substantially all the risks and rewards incidental to ownership of an asset are classified as operating leases. When a contract contains lease and non-lease components, the Group allocates the consideration in the contract to each component on a relative stand-alone selling price basis. Rental income is accounted for on a straight-line basis over the lease terms and is included in profit or loss due to its operating nature. Initial direct costs incurred in negotiating and arranging an operating lease are added to the carrying amount of the leased asset and recognised over the lease term on the same basis as rental income. Contingent rents are recognised in profit or loss in the period in which they are earned.

# Sale and leaseback transactions

The Group applies the requirements of IFRS 15 Revenue from Contracts with Customers to assess whether sale and leaseback transaction constitutes a sale by the Group.

### The Group acts as a seller – lessee

For sale and leaseback transactions in which a transfer of the asset satisfies the requirements in IFRS 15 to be accounted for as a sale, the Group measure the right-of-use assets arising from the leaseback at the proportion of the previous carrying amount of the asset that relates to the right of use retained by the seller–lessee and accordingly recognises only the amount of the gain that relates to the rights transferred to the buyer–lessor. For a transfer that does not satisfy the requirements as a sale, the Group as a seller-lessee continues to recognise the assets and accounts for the transfer proceeds as borrowings within the scope of IFRS 9.

### **CASH AND CASH EQUIVALENTS**

Cash and cash equivalents in the statement of financial position comprise cash on hand and at banks, and short-term highly liquid deposits with a maturity of generally within three months that are readily convertible into known amounts of cash, subject to an insignificant risk of changes in value and held for the purpose of meeting short-term cash commitments.

For the purpose of the consolidated statement of cash flows, cash and cash equivalents comprise cash on hand and at banks, and short-term deposits as defined above, less bank overdrafts which are repayable on demand and form an integral part of the Group's cash management.

#### **RESTRICTED CASH**

Restricted cash consists of bank deposits pledged against foreign exchange trading, letters of guarantee, borrowings, etc. In the consolidated statement of cash flows, change of restricted cash to be only paid for property, plant and equipment is presented as an investing activity. Change of restricted cash pledged against borrowings is presented as a financing activity. Change of restricted cash pledged against letter of credit is presented as an operating activity.

### **INVENTORIES**

Inventories are stated at the lower of cost and net realisable value. Costs of inventories are determined on a weighted average basis, in the case of work in progress and finished goods, comprises direct materials, direct labour and an appropriate proportion of overheads. Net realisable value represents the estimated selling price for inventories less all estimated costs of completion and costs necessary to make the sale.

### NON-CURRENT ASSETS HELD-FOR-SALE

Non-current assets and disposal groups are classified as held-for-sale if their carrying amount will be recovered principally through a sale transaction rather than through continuing use. For this to be the case, the asset or disposal group must be available for immediate sale in its present condition subject only to terms that are usual and customary for the sale of such assets or disposal groups and its sale must be highly probable.

Non-current assets and disposal groups (other than investment properties and financial assets) classified as held-for-sale are measured at the lower of their carrying amounts and fair values less costs to sell. Property equipment and intangible assets classified as held for sale are not depreciated or amortised.

### INVESTMENTS AND OTHER FINANCIAL ASSETS

### Initial recognition and measurement

Financial assets are classified, at initial recognition, as subsequently measured at amortised cost and fair value through profit or loss.

The classification of financial assets at initial recognition depends on the financial asset's contractual cash flow characteristics and the Group's business model for managing them. With the exception of trade receivables that do not contain a significant financing component or for which the Group has applied the practical expedient of not adjusting the effect of a significant financing component, the Group initially measures a financial asset at its fair value plus in the case of a financial asset not at fair value through profit or loss, transaction costs. Trade receivables that do not contain a significant financing component or for which the Group has applied the practical expedient are measured at the transaction price determined under IFRS 15.

In order for a financial asset to be classified and measured at amortised cost or fair value through other comprehensive income, it needs to give rise to cash flows that are solely payments of principal and interest ("SPPI") on the principal amount outstanding. Financial assets with cash flows that are not SPPI are classified and measured at fair value through profit or loss, irrespective of the business model.

For the year ended December 31, 2024

# 4. MATERIAL ACCOUNTING POLICIES (continued)

### **INVESTMENTS AND OTHER FINANCIAL ASSETS** (continued)

### Initial recognition and measurement (continued)

The Group's business model for managing financial assets refers to how it manages its financial assets in order to generate cash flows. The business model determines whether cash flows will result from collecting contractual cash flows, selling the financial assets, or both. Financial assets classified and measured at amortised cost are held within a business model with the objective to hold financial assets in order to collect contractual cash flows, while financial assets classified and measured at fair value through other comprehensive income are held within a business model with the objective of both holding to collect contractual cash flows and selling. Financial assets which are not held within the aforementioned business models are classified and measured at fair value through profit or loss.

All regular way purchases and sales of financial assets are recognised on the trade date, that is, the date that the Group commits to purchase or sell the asset. Regular way purchases or sales are purchases or sales of financial assets that require delivery of assets within the period generally established by regulation or convention in the marketplace.

#### Subsequent measurement

The subsequent measurement of financial assets depends on their classification as follows:

### Financial assets at amortised cost (debt instruments)

Financial assets at amortised cost are subsequently measured using the effective interest method and are subject to impairment. Gains and losses are recognised in profit or loss when the asset is derecognised, modified or impaired.

### Financial assets at fair value through profit or loss

Financial assets at fair value through profit or loss are carried in the statement of financial position at fair value with net changes in fair value recognised in profit or loss.

This category includes derivative instruments. Dividends on the equity investments are also recognised as other gain in profit or loss when the right of payment has been established.

### Derecognition of financial assets

A financial asset (or, where applicable, a part of a financial asset or part of a group of similar financial assets) is derecognised (i.e., removed from the Group's consolidated statement of financial position) when:

- the rights to receive cash flows from the asset have expired; or
- the Group has transferred its rights to receive cash flows from the asset or has assumed an obligation to pay the received cash flows in full without material delay to a third party under a "pass-through" arrangement; and either (a) the Group has transferred substantially all the risks and rewards of the asset, or (b) the Group has neither transferred nor retained substantially all the risks and rewards of the asset, but has transferred control of the asset.

When the Group has transferred its rights to receive cash flows from an asset or has entered into a pass-through arrangement, it evaluates if, and to what extent, it has retained the risk and rewards of ownership of the asset. When it has neither transferred nor retained substantially all the risks and rewards of the asset nor transferred control of the asset, the Group continues to recognise the transferred asset to the extent of the Group's continuing involvement. In that case, the Group also recognises an associated liability. The transferred asset and the associated liability are measured on a basis that reflects the rights and obligations that the Group has retained.

Continuing involvement that takes the form of a guarantee over the transferred asset is measured at the lower of the original carrying amount of the asset and the maximum amount of consideration that the Group could be required to repay.

### Impairment of financial assets

The Group recognises an allowance for expected credit losses ("ECLs") for all debt instruments not held at fair value through profit or loss. ECLs are based on the difference between the contractual cash flows due in accordance with the contract and all the cash flows that the Group expects to receive, discounted at an approximation of the original effective interest rate. The expected cash flows will include cash flows from the sale of collateral held or other credit enhancements that are integral to the contractual terms.

### General approach

ECLs are recognised in two stages. For credit exposures for which there has not been a significant increase in credit risk since initial recognition, ECLs are provided for credit losses that result from default events that are possible within the next 12 months (a 12-month ECL). For those credit exposures for which there has been a significant increase in credit risk since initial recognition, a loss allowance is required for credit losses expected over the remaining life of the exposure, irrespective of the timing of the default (a lifetime ECL).

At each reporting date, the Group assesses whether the credit risk on a financial instrument has increased significantly since initial recognition. When making the assessment, the Group compares the risk of a default occurring on the financial instrument as of the reporting date with the risk of a default occurring on the financial instrument as of the date of initial recognition and considers reasonable and supportable information that is available without undue cost or effort, including historical and forward-looking information. The Group considers that there has been a significant increase in credit risk when contractual payments are more than 30 days past due.

For the year ended December 31, 2024

# 4. MATERIAL ACCOUNTING POLICIES (continued)

### **INVESTMENTS AND OTHER FINANCIAL ASSETS** (continued)

# General approach (continued)

The Group considers a financial asset in default when contractual payments are 90 days past due. However, in certain cases, the Group may also consider a financial asset to be in default when internal or external information indicates that the Group is unlikely to receive the outstanding contractual amounts in full before taking into account any credit enhancements held by the Group. A financial asset is written off when there is no reasonable expectation of recovering the contractual cash flows.

Debt investments at financial assets at amortised cost are subject to impairment under the general approach and they are classified within the following stages for measurement of ECLs except for trade receivables and contract assets which apply the simplified approach as detailed below.

- Stage 1 Financial instruments for which credit risk has not increased significantly since initial recognition and for which the loss allowance is measured at an amount equal to 12-month ECLs
- Stage 2 Financial instruments for which credit risk has increased significantly since initial recognition but that are not credit-impaired financial assets and for which the loss allowance is measured at an amount equal to lifetime ECLs
- Stage 3 Financial assets that are credit-impaired at the reporting date (but that are not purchased or originated credit-impaired) and for which the loss allowance is measured at an amount equal to lifetime ECLs

### Simplified approach

For trade receivables and contract assets that do not contain a significant financing component or when the Group applies the practical expedient of not adjusting the effect of a significant financing component, the Group applies the simplified approach in calculating ECLs. Under the simplified approach, the Group does not track changes in credit risk, but instead recognises a loss allowance based on lifetime ECLs at each reporting date. The Group has established a provision matrix that is based on its historical credit loss experience, adjusted for forward-looking factors specific to the debtors and the economic environment.

### FINANCIAL LIABILITIES

### Initial recognition and measurement

Financial liabilities are classified, at initial recognition, as financial liabilities at fair value through profit or loss, loans and borrowings, lease liabilities, payables, or as derivatives designated as hedging instruments in an effective hedge, as appropriate.

All financial liabilities are recognised initially at fair value and, in the case of loans and borrowings and payables, net of directly attributable transaction costs.

The Group's financial liabilities include trade and other payables, lease liabilities, derivative financial instruments, bonds payable and borrowings.

### Subsequent measurement

The subsequent measurement of financial liabilities depends on their classification as follows:

# Financial liabilities at amortised costs

After initial recognition, trade and other payables, borrowings, lease liabilities, and bonds payable are subsequently measured at amortised cost, using the effective interest rate method unless the effect of discounting would be immaterial, in which case they are stated at cost. Gains and losses are recognised in profit or loss when the liabilities are derecognised as well as through the effective interest rate amortisation process.

Amortised cost is calculated by taking into account any discount or premium on acquisition and fees or costs that are an integral part of the effective interest rate. The effective interest rate amortisation is included in finance costs in profit or loss.

### Derecognition of financial liabilities

The Group derecognises financial liabilities when, and only when, the Group's obligations are discharged, cancelled or they expire. The difference between the carrying amount of the financial liability derecognised and the consideration paid and payable is recognised in profit or loss.

For the year ended December 31, 2024

# 4. MATERIAL ACCOUNTING POLICIES (continued)

### DERIVATIVE FINANCIAL INSTRUMENTS AND HEDGE ACCOUNTING

The Group enters into a variety of derivative financial instruments to manage its exposure to interest rate and foreign exchange rate risks, including foreign exchange forward contracts, cross currency swap contracts and interest rate swap contracts. Further details of derivative financial instruments are disclosed in Note 21 and Note 36, respectively.

Derivatives are initially recognised at fair value at the date the derivative contracts are entered into and are subsequently remeasured at fair value at the end of each reporting period. The resulting gain or loss is recognised in profit or loss immediately unless the derivative is designated and effective as a hedging instrument, in which event the timing of the recognition in profit or loss depends on the nature of the hedge relationship.

For the purpose of hedge accounting, hedges are classified as:

- fair value hedges when hedging the exposure to changes in the fair value of a recognised asset or liability or an unrecognised firm commitment; or
- cash flow hedges when hedging the exposure to variability in cash flows that is either attributable to a particular risk associated with a recognised asset or liability or a highly probable forecast transaction, or a foreign currency risk in an unrecognised firm commitment; or
- hedges of a net investment in a foreign operation.

At the inception of a hedge relationship, the Group formally designates and documents the hedge relationship to which the Group wishes to apply hedge accounting, the risk management objective and its strategy for undertaking the hedge.

The documentation includes identification of the hedging instrument, the hedged item, the nature of the risk being hedged and how the Group will assess whether the hedging relationship meets the hedge effectiveness requirements (including the analysis of sources of hedge ineffectiveness and how the hedge ratio is determined). A hedging relationship qualifies for hedge accounting if it meets all of the following effectiveness requirements:

- There is "an economic relationship" between the hedged item and the hedging instrument.
- The effect of credit risk does not "dominate the value changes" that result from that economic relationship.
- The hedge ratio of the hedging relationship is the same as that resulting from the quantity of the hedged item that the Group actually hedges and the quantity of the hedging instrument that the Group actually uses to hedge that quantity of hedged item.

### Cash flow hedges

The effective portion of the gain or loss on the hedging instrument is recognised directly in other comprehensive income in the cash flow hedge reserve, while any ineffective portion is recognised immediately in profit or loss. The cash flow hedge reserve is adjusted to the lower of the cumulative gain or loss on the hedging instrument and the cumulative change in fair value of the hedged item.

The amount accumulated in other comprehensive income is reclassified to profit or loss as a reclassification adjustment in the same period or periods during which the hedged cash flows affect profit or loss.

If cash flow hedge accounting is discontinued, the amount that has been accumulated in other comprehensive income must remain in accumulated other comprehensive income if the hedged future cash flows are still expected to occur. Otherwise, the amount will be immediately reclassified to profit or loss as a reclassification adjustment. After discontinuation, once the hedged cash flow occurs, any amount remaining in accumulated other comprehensive income must be accounted for as described above.

### **REPURCHASE OF SHARES**

Own equity instruments which are reacquired and held by the Company or the Group (treasury shares) are recognised directly in equity at cost. No gain or loss is recognised in profit or loss on the purchase, sale, issue or cancellation of the Group's own equity instruments.

#### **PROVISIONS**

Provisions are recognised when the Group has a present obligation (legal or constructive) as a result of a past event, it is probable that the Group will be required to settle the obligation, and a reliable estimate can be made of the amount of the obligation.

The amount recognised as a provision is the best estimate of the consideration required to settle the present obligation at the end of the reporting period, taking into account the risks and uncertainties surrounding the obligation. When a provision is measured using the cash flows estimated to settle the present obligation, its carrying amount is the present value of those cash flows (when the effect of the time value of money is material).

For the year ended December 31, 2024

# 5. CRITICAL ACCOUNTING JUDGEMENTS AND ESTIMATES

The preparation of the Group's financial statements requires management to make judgements, estimates and assumptions that affect the reported amounts of revenues, expenses, assets and liabilities, and their accompanying disclosures, and the disclosure of contingent liabilities. Uncertainty about these assumptions and estimates could result in outcomes that could require a material adjustment to the carrying amounts of the assets or liabilities affected in the future.

#### **JUDGEMENTS**

#### Deferred tax assets

Deferred tax assets are recognised for unused tax losses to the extent that it is probable that taxable profit will be available against which the losses can be utilised. Significant management judgement is required to determine the amount of deferred tax assets that can be recognised, based upon the likely timing and the level of future taxable profits, together with future tax planning strategies.

As disclosed in Note 10 to the financial statements, the Group has tax losses carried forward. These losses related to subsidiaries that have a history of losses, have not expired, and may not be used to offset taxable income elsewhere in the Group. The subsidiaries have neither any taxable temporary difference nor any tax planning opportunities available that could partly support the recognition of these losses as deferred tax assets. On this basis, the Group has determined that it cannot recognise deferred tax assets on the tax losses carried forward.

If the Group had been able to recognise all unrecognised deferred tax assets, the profit and equity would have increased by US\$651.1 million. Further details on deferred taxes are disclosed in Note 10 to the financial statements.

### **ESTIMATION UNCERTAINTY**

The following are the key assumptions concerning the future, and other key sources of estimation uncertainty at the end of the reporting period, that have a significant risk of causing a material adjustment to the carrying amounts of assets and liabilities within the next financial year.

### Fair value of financial instruments

Some of the Group's assets and liabilities are measured at fair value for financial reporting purposes. In estimating the fair value of an asset or a liability, the Group uses market-observable data to the extent it is available. Where Level 1 inputs are not available, The Group uses valuation techniques that include inputs that are not based on observable market data to estimate the fair value of certain types of financial instruments. Note 37 provide detailed information about the valuation techniques, inputs and key assumptions used in the determination of the fair value of various assets and liabilities.

### Fair value measurement of associates and a joint venture's portfolio investments

The Group has invested in a number of portfolio investments through several investment funds, which were accounted for as investments in associates or a joint venture using equity method. The investment funds measured their equity investments in portfolio investments at fair value. The valuation of such portfolio investments is primarily based on a combination of adoption of applicable valuation methodology and the application of appropriate assumptions in the valuation. The unlisted equity investments in portfolio investments have been valued based on a market-based valuation technique as detailed in Note 20 to the financial statements. The valuation requires the Group to determine the comparable public companies (peers) and select the price multiple. In addition, the Group makes estimates about the discount for illiquidity. The Group classifies the fair value of these investments as Level 3.

#### Impairment of inventories

The Group periodically assesses the net realizable value of its inventories and provides for inventory impairment based on the difference between the cost of the inventory and the net realizable value. When estimating the net realizable value of inventories, management considers the purpose for which the inventories are held, as well as future use or sales as the basis for estimation. Where the expectation is different from the original estimate, such difference will impact on the carrying value of the inventories and write-down of inventories in the period in which such estimates have been changed.

### Impairment of non-financial assets (other than goodwill)

The Group assesses whether there are any indicators of impairment for all non-financial assets (including the right-of-use assets) at the end of each reporting period. Other non-financial assets are tested for impairment when there are indicators that the carrying amounts may not be recoverable. An impairment exists when the carrying value of an asset or a cash-generating unit exceeds its recoverable amount, which is the higher of its fair value less costs of disposal and its value in use. The calculation of the fair value less costs of disposal is based on available data from binding sales transactions in an arm's length transaction of similar assets or observable market prices less incremental costs for disposing of the asset. When value in use calculations are undertaken, management must estimate the expected future cash flows from the asset or cash-generating unit and choose a suitable discount rate in order to calculate the present value of those cash flows.

For the year ended December 31, 2024

### 6. SEGMENT INFORMATION AND REVENUE

### **DESCRIPTION OF SEGMENTS**

For management purposes, the Group operates in one segment, engaging principally in the manufacture and sale of integrated circuits. Management makes high-level strategic decisions and reviews the consolidated results of the Group.

### **DISAGGREGATION OF REVENUE FROM CONTRACTS WITH CUSTOMERS**

The Group's operating revenue from customers is detailed as below:

#### Revenue from external customers

	2024 USD'000	2023 USD'000
By region		
China	6,797,714	5,062,085
America	992,527	1,034,382
Eurasia	239,680	225,093
	8,029,921	6,321,560
By type of goods or services		
Wafers	7,486,934	5,794,477
Masks, testing and others	542,987	527,083
	8,029,921	6,321,560
By timing of revenue recognition		
Goods transferred at a point in time	7,945,327	6,273,851
Services transferred over time	84,594	47,709
	8,029,921	6,321,560

# LIABILITIES RELATED TO CONTRACTS WITH CUSTOMERS

The Group has recognised the liabilities related to contracts with customers as contract liabilities of US\$1,185.9 million as of December 31, 2024 (December 31, 2023: US\$2,053.2 million). The contract liabilities comprise of the prepayments received from customers, to whom the wafers have not been transferred. Revenue recognised that was included in the contract liabilities as at the beginning of the year was US\$2,053.2 million (2023: US\$1,977.1 million). Amount of US\$1,185.9 million is expected to be recognised as revenue within 1 year as all related contracts have a duration of 1 year or less.

### PERFORMANCE OBLIGATIONS

Information about the Group's performance obligations is summarised below:

#### Sale of goods

The performance obligation is satisfied upon delivery of the goods and payment is generally made within a certain period of time after advance payment or invoicing. Some contracts provide customers with a right of return and exchange goods.

### Rendering of services

The performance obligation is satisfied over time as services are rendered and settle regularly according to the service progress.

### **SEGMENT ASSETS**

The Group will continue to incur capital expenditures and depreciation expenses as it equips and ramps-up additional fabs and expand its capacity at the existing fabs. The non-current assets were mainly located in Chinese Mainland.

#### SIGNIFICANT CUSTOMERS

During the year ended December 31, 2024, there was no single customer or its subsidiaries whose sales revenue accounted for 10% or more of the total revenue.

For the year ended December 31, 2024

# 7. OTHER OPERATING INCOME

	2024 USD'000	2023 USD'000
Government funding	401,602	363,589
Others	9,604	858
	411,206	364,447

# 8. FINANCE COSTS

	2024 USD'000	2023 USD'000
Interest on:		
Bank and other borrowings	279,053	190,109
Leases (Note 17)	1,143	2,422
Corporate bonds (Note 31)	16,915	16,893
	297,111	209,424

# 9. OTHER GAINS, NET

	2024 USD'000	2023 USD'000
Fair value gains, net and dividend income from financial assets:		
Structural deposits and monetary funds	9,627	14,545
Equity securities	(7,537)	36,720
	2,090	51,265
Gain on disposal of associates <sup>(1)</sup>	95,668	216,967
Others	(921)	(5,641)
	96,837	262,591

The gain was mainly arising from the sale of an associate and the passive dilution of the Group's equity interests in associates caused by the new issuance of shares by the associates.

For the year ended December 31, 2024

# 10. INCOME TAX EXPENSE

# INCOME TAX EXPENSE

	2024 USD'000	2023 USD'000
Current tax		
– Land appreciation tax	1,036	_
– Enterprise income tax	111,257	56,909
Deferred tax	17,272	5,605
	129,565	62,514

The income tax expense for the year can be reconciled to the accounting profit as follows:

	2024 USD'000	2023 USD'000
Profit before tax	859,558	1,187,449
Income tax expense calculated at 25%	214,890	296,863
Effect of different tax rate in other jurisdictions	(2,984)	5,389
Share of loss/(profit) of associates and a joint venture	3,909	10,003
Expenses not deductible for tax	3,603	6,511
Effect of tax holiday and tax concession	(143,281)	(128,821)
Additional deduction	(130,677)	(94,183)
Temporary differences and tax losses not recognised	190,629	21,562
Income not subjected to tax	(7,560)	(54,810)
Land appreciation tax	1,036	-
	129,565	62,514

For the year ended December 31, 2024

# 10. INCOME TAX EXPENSE (continued)

### **DEFERRED TAX BALANCES**

The movements in deferred tax assets and liabilities during the year are as follows:

Deferred tax assets	Property, plant and equipment USD'000	Accrued liabilities USD'000	Intangible assets USD'000	Impairment USD'000	Loss available for offsetting against future taxable profits USD'000	<b>Total</b> USD'000
As at January 1, 2023 Recognise in profit or loss	22,419 (1,502)	4,358 369	1,063 (188)	1,278 4,832	16,225 (16,225)	45,343 (12,714)
As at December 31, 2023 and January 1, 2024 Recognise in profit or loss	20,917 (1,553)	4,727 11,194	875 (188)	6,110 7,668	-	32,629 17,121
As at December 31, 2024	19,364	15,921	687	13,778	_	49,750

Deferred tax liabilities	Fair value adjustments of investments USD'000	Cash flow hedges USD'000	Property, plant and equipment USD'000	<b>Total</b> USD'000
As at January 1, 2023	27,762	_	38,317	66,079
Recognise in profit or loss	(2,264)	_	(4,845)	(7,109)
Exchange differences	(622)	-	-	(622)
As at December 31, 2023				
and January 1, 2024	24,876	_	33,472	58,348
Recognise in profit or loss	41,484	_	(7,091)	34,393
Recognise in other reserves	-	2,173	_	2,173
Exchange differences	(749)	_	-	(749)
As at December 31, 2024	65,611	2,173	26,381	94,165

For presentation purposes, certain deferred tax assets and liabilities have been offset in the statement of financial position. The following is the net deferred tax balances of the Group for financial reporting purposes:

	2024 USD'000	2023 USD'000
Net deferred tax assets	29,212	13,194
Net deferred tax liabilities	73,627	38,913

Deferred tax assets have not been recognised in respect of the following items:

	2024 USD'000	2023 USD'000
Tax Losses	4,340,839	3,668,513
Deductible temporary differences	352,768	176,521
	4,693,607	3,845,034

At the end of the reporting period, no deferred tax asset was recognised in respect of tax losses of US\$4,340.8 million (December 31, 2023: US\$3,668.5 million) due to the unpredictability of future taxable profit, of which US\$49.4 million, US\$655.2 million, US\$162.0 million and US\$3,471.8 million will expire in 2025, 2026, 2027, 2028, 2029 and thereon, respectively.

Pursuant to the PRC Corporate Income Tax Law and relevant regulations, a 10% withholding tax is levied on dividends declared to foreign investors from the foreign investment enterprises established in Chinese Mainland, however, profits distributed by overseas investors from resident enterprises within China for direct investment within the applicable scope are temporarily exempt from withholding income tax. No deferred tax liability for withholding tax has been recognised as the Company is able to control the timing and method of distributions from subsidiaries and the subsidiary in Chinese Mainland is not expected to distribute these profits in the foreseeable future other than domestic direct investment that meets the applicable scope.

For the year ended December 31, 2024

# 10. INCOME TAX EXPENSE (continued)

### **INCOME TAX RATE**

The Company is incorporated in the Cayman Islands, where it is not currently subject to taxation. The detailed status of the Group's principal entities located in Chinese Mainland with income tax holidays are elaborated as follows:

According to CaiShui [2012] No.27, Guofa [2020] No.8 and relevant tax regulations, SMIC Beijing is qualified as an integrated circuit enterprise and entitled to enjoy a 10-year tax holiday (income tax full exemption from 2015 to 2024) beginning from 2015 after utilizing all prior years' tax losses. Meanwhile, SMIC Beijing has obtained the certificate of high-tech enterprise issued on December 19, 2024. SMIC Beijing enjoyed the preferential treatment of full exemption from income tax in 2024 and will submit documents in accordance with the relevant regulations as required.

According to Enterprise Income Tax Law of the People's Republic of China, some subsidiaries of the Company were qualified as high-tech enterprises. The certification period for SMIC Shanghai and SMIC Shenzhen is from 2023 to 2025, and the certification period for SMIC Tianjin and SMNC is from 2022 to 2024 and were entitled to enjoy the preferential corporate income tax rate of 15% in 2024.

All the other entities located in Chinese Mainland are subject to income tax rate of 25%.

### Pillar Two income taxes

The Group is within the scope of the Pillar Two model rules. The Group has applied the mandatory exception to recognising and disclosing information about deferred tax assets and liabilities arising from Pillar Two income taxes, and will account for the Pillar Two income taxes as current tax when incurred. Pillar Two legislation has been enacted or substantively enacted in certain jurisdictions in which some subsidiaries of Group operate.

The Group has performed an assessment of its potential exposure to Pillar Two income taxes based on the 2024 financial information for the constituent entities in the Group. As such, it may not be entirely representative of future circumstances. Based on the assessment, the Group should benefit from the transitional safe harbour for the jurisdictions where Pillar Two legislation has been enacted for 2024 which the Group operates.

The Group continues to follow Pillar Two legislative developments, as more countries enact the Pillar Two model rules, to evaluate the potential future impact on its financial statements.

# 11. PROFIT FOR THE YEAR

Profit for the year has been arrived at after charging/(crediting):

	2024 USD'000	2023 USD'000
Cost of sales		
Cost of wafers sold	6,091,087	4,610,796
Impairment losses recognised on inventories	74,162	189,538
Cost of others sold	416,704	303,482
	6,581,953	5,103,816
Impairment losses on financial assets, net		
Addition/(reversal) in allowance on doubtful trade receivables (Note 36)	363	(802)
Reversal in allowance on doubtful other receivables (Note 36)	(256)	(453)
	107	(1,255)
Depreciation and amortisation		
Depreciation of property, plant and equipment (Note 16)	3,167,628	2,594,871
Depreciation of right-of-use assets (Note 17)	41,169	58,029
Amortisation of intangible assets (Note 18)	14,266	14,391
	3,223,063	2,667,291
Employee benefits expense		
Wages and salaries	698,343	663,205
State-managed pension	90,214	86,506
Bonus	216,491	141,540
Non-monetary benefits	54,653	42,353
Equity-settled share-based payments expense (Note 35)	50,506	86,885
	1,110,207	1,020,489
Other expense/(gain)		
Royalties expense	25,227	24,137
Foreign exchange gain	(11,261)	(11,155)
Auditors' remuneration		
Audit services – annual report related	1,431	1,444
Audit services – others	79	79
Non-audit services <sup>(1)</sup>	66	65
	1,576	1,588

For the year ended December 31, 2024

# 12. DIRECTORS' AND CHIEF EXECUTIVES' EMOLUMENTS

	2024 USD'000	2023 USD'000
Salaries, bonus and benefits	4,322	5,343
State-managed pension	20	22
Equity-settled share-based payment expense	1,925	2,639
	6,267	8,004

The Group has no contributions to pension schemes for directors or past directors, except for the state-managed pension for the executive directors.

### **DIRECTORS' AND CHIEF EXECUTIVES' REMUNERATION**

2024	Salaries, bonus and benefits USD'000	State-managed pension USD'000	Total remuneration USD'000
Executive directors:			
Liu Xunfeng	1,114	10	1,124
Non-executive directors:			
Lu Guoqing	-	_	-
Chen Shanzhi	-	-	-
Yang Lumin	-	-	-
Huang Dengshan	-	_	_
	-	-	_
Independent non-executive directors:			
Lau Lawrence Juen-Yee <sup>(1)</sup>	36	_	36
Fan Ren Da Anthony	102	-	102
Liu Ming	67	-	67
Wu Hanming	63	-	63
Chen Xinyuan	19	-	19
	287	-	287
Co-CEOs:			
Liang Mong Song	1,472	_	1,472
Zhao Haijun	1,449	10	1,459
	2,921	10	2,931
	4,322	20	4,342

<sup>(1)</sup> On June 28, 2024, Professor Lau Lawrence Juen-Yee retired as an independent non-executive Director of the Company.

Academician Liu Ming and Academician Wu Hanming had agreed to waive his/her cash compensation commencing from October 25, 2024 in respect of being an independent non-executive Director of the Company.

In 2024, no emoluments were paid by the Group to any of the directors of the Company as an inducement to join or upon joining the Group or as compensation for loss of office (2023: nil).

For the year ended December 31, 2024

# 12. DIRECTORS' AND CHIEF EXECUTIVES' EMOLUMENTS (continued)

# **EQUITY-SETTLED SHARE-BASED PAYMENT EXPENSE**

The equity-settled share-based payments granted to directors include stock options, RSUs and restricted shares.

The directors and chief executives during the year held stock options and RSUs. The related expense for the year ended December 31, 2024 was as follows:

	2024 USD′000
Liu Xunfeng	341
Fan Ren Da Anthony	191
Liu Ming	171
Wu Hanming	129
Liang Mong Song	482
Zhao Haijun	523
Lau Lawrence Juen-Yee (retired)	88
	1,925

# 13. FIVE HIGHEST PAID EMPLOYEES

The five highest paid individuals during the year included one (2023: one) executive director and two (2023: two) Co-CEOs, details of whose emoluments are set out in Note 12 above. Details of the emoluments of the remaining two (2023: two) highest paid individuals (except directors and Co-CEOs) for the year are as follows:

	2024 USD'000
Salaries and benefits	667
Bonus	749
State-managed pension	20
Equity-settled share-based payment expense	654
	2,090

The bonus is determined on the basis of the basic salary and the performance of the Group and the individual.

In 2024, no emoluments were paid by the Group to any of the five highest paid individuals as an inducement to join or upon joining the Group or as compensation for loss of office (2023: nil).

The emoluments of the remaining two highest paid individuals (except Directors and Co-CEOs) fell within the following band is as below:

	2024
Approximately US\$960,001 to US\$1,024,000	1
Approximately US\$1,024,001 to US\$1,088,000	1
	2

For the year ended December 31, 2024

# 14. EARNINGS PER SHARE

### **BASIC EARNINGS PER SHARE**

The earnings and weighted average number of ordinary shares used in the calculation of basic earnings per share are as follows:

# (In USD'000, except share and per share data)

	2024	2023
Earnings used in the calculation of basic earnings per share Weighted average number of ordinary shares for the purposes of basic	492,748	902,526
earnings per share	7,958,902,288	7,928,909,712
Basic earnings per share	\$0.06	\$0.11

### **DILUTED EARNINGS PER SHARE**

The earnings used in the calculation of diluted earnings per share are as follows:

# (In USD'000, except share and per share data)

	2024	2023
Earnings used in the calculation of diluted earnings per share	492,748	902,526
Weighted average number of ordinary shares used in the calculation of		
basic earnings per share	7,958,902,288	7,928,909,712
Adjustments for share incentive plans	25,040,758	35,105,032
Weighted average number of ordinary shares used in the calculation of		
diluted earnings per share	7,983,943,046	7,964,014,744
Diluted earnings per share	\$0.06	\$0.11

During the year ended December 31, 2024, the Group had 6,822,292 (2023: 9,460,349) weighted average outstanding employee stock options excluded from the computation of diluted earnings per share because the exercise price was higher than the average market price of the ordinary shares. For the year ended December 31, 2024, the Group had no unexercised restricted shares excluded from the calculation of diluted earnings per share, as the performance conditions had been met (2023: 6,570).

# 15. DIVIDEND

The board of director did not recommend the payment of any dividend for the year ended December 31, 2024 (December 31, 2023: nil).

For the year ended December 31, 2024

# 16. PROPERTY, PLANT AND EQUIPMENT

	<b>Buildings</b> USD'000	Machinery and equipment USD'000	Office equipment USD'000	Construction in progress USD'000	<b>Total</b> USD'000
Cost					
As at January 1, 2023	1,483,051	25,447,463	405,191	6,582,695	33,918,400
Additions	_	229,066	_	7,460,755	7,689,821
Transfers	27,466	3,025,227	100,899	(3,153,592)	_
Disposals	(378)	(63,300)	(905)	(126)	(64,709)
As at December 31, 2023					
and January 1, 2024	1,510,139	28,638,456	505,185	10,889,732	41,543,512
Additions	-	_	_	7,321,089	7,321,089
Transfers	501,074	5,318,480	98,060	(5,917,614)	-
Disposals	(1,800)	(118,003)	(3,988)	-	(123,791)
As at December 31, 2024	2,009,413	33,838,933	599,257	12,293,207	48,740,810
Accumulated depreciation and impairment					
As at January 1, 2023	400,767	14,354,647	299,649	7,805	15,062,868
Depreciation	59,673	2,468,142	67,056	_	2,594,871
Disposals	(241)	(57,631)	(900)	-	(58,772)
Impairment loss written off	_	(290)	_	(126)	(416)
As at December 31, 2023					
and January 1, 2024	460,199	16,764,868	365,805	7,679	17,598,551
Depreciation	75,621	3,005,291	86,716	_	3,167,628
Disposals	(168)	(106,245)	(3,890)	_	(110,303)
Impairment loss written off	_	(7,103)	_	_	(7,103)
As at December 31, 2024	535,652	19,656,811	448,631	7,679	20,648,773
Net carrying amount					
As at December 31, 2023	1,049,940	11,873,588	139,380	10,882,053	23,944,961
As at December 31, 2024	1,473,761	14,182,122	150,626	12,285,528	28,092,037

# **CONSTRUCTION IN PROGRESS**

Included in construction in progress as of December 31, 2024, US\$9,237.2 million, US\$2,077.3 million, US\$527.6 million and US\$443.4 million were related to the construction of facilities and payment for acquisition of machinery and equipment of the fabs in Shanghai, Beijing, Shenzhen and Tianjin, respectively.

For the year ended December 31, 2024

# 17. LEASES

### THE GROUP AS A LESSEE

The Group has lease contracts for various items of buildings, machinery and equipment, and other equipment used in its operations. Lump sum payments were made to acquire the land-use right with lease periods of 50 to 70 years and no ongoing payments will be made. Leases of buildings generally have lease terms between 5 and 6 years, and leases of machinery and equipment generally have lease terms between 3 and 5 years. Other equipment generally has lease terms of 12 months or less and/or is individually of low value.

# Right-of-use assets

The carrying amounts of the Group's right-of-use assets and the movements during the year are as follows:

		Machinery and		
	Buildings	equipment	land-use right	Total
	USD'000	USD'000	USD'000	USD'000
As at January 1, 2023	1,630	103,729	424,436	529,795
Additions	1,226	_	805	2,031
Depreciation	(520)	(48,275)	(9,234)	(58,029)
As at December 31, 2023 and				
January 1, 2024	2,336	55,454	416,007	473,797
Additions	-	-	84	84
Depreciation	(621)	(31,296)	(9,252)	(41,169)
Transfer out	-	-	(564)	(564)
As at December 31, 2024	1,715	24,158	406,275	432,148

### Land-use right pledged as security

As of December 31, 2024, there was no land-use right (December 31, 2023: nil) that has been secured to borrowings (Note 30) of the Group.

### Lease liabilities

The carrying amount of lease liabilities and the movements during the year are as follows:

	2024 USD'000	2023 USD'000
As at January 1,	58,620	109,531
New leases	_	1,226
Interest charged	1,143	2,422
Repayment	(33,488)	(54,403)
Foreign exchange gain/(loss)	5	(156)
As at December 31,	26,280	58,620
Current portion	18,529	32,340
Non-current portion	7,751	26,280
	26,280	58,620

The maturity analysis of lease liabilities is disclosed in Note 36 to the financial statements.

For the year ended December 31, 2024

# 17. LEASES (continued)

### THE GROUP AS A LESSEE (continued)

### Profit or loss in relation to leases

The amounts recognised in profit or loss in relation to leases are as follows:

	2024 USD'000	2023 USD'000
Interest expense	1,143	2,422
Depreciation of right-of-use assets	41,169	58,029
Expense relating to short-term and low value leases	14,895	7,390

### Cash outflow in relation to leases

The total cash outflow for leases is disclosed in Note 38 to the consolidated financial statements.

### THE GROUP AS A LESSOR

The Group leases parts of its buildings under operating lease arrangements. The terms of the leases generally require the tenants to pay security deposits. Rental income recognised by the Group during the year was US\$25.7 million (2023: US\$25.0 million).

As of December 31, 2024, the undiscounted lease payments receivable by the Group in future periods under non-cancellable operating leases with its tenants are as follows:

	2024 USD'000	2023 USD'000
Within 1 year	4,024	4,723
1-2 years	2,084	3,907
Over 2 years	690	2,605
	6,798	11,235

# 18. INTANGIBLE ASSETS

	<b>IP license</b> USD'000
Cost	
As at January 1, 2023	467,885
Additions	2,722
As at December 31, 2023 and January 1, 2024	470,607
Additions	4,872
As at December 31, 2024	475,479
Accumulated amortisation and impairment	
As at January 1, 2023	422,554
Amortisation	14,391
As at December 31, 2023 and January 1, 2024	436,945
Amortisation	14,266
As at December 31, 2024	451,211
Net carrying amount	
As at December 31, 2023	33,662
As at December 31, 2024	24,268

For the year ended December 31, 2024

# 19. SUBSIDIARIES

The subsidiaries of the Company at the end of the reporting period are as follows:

Name of entity	Place of establishment/ incorporation and operation	Kind of legal entity	Issued share capital/registered capital		quity attributable Company	Principal activities
SMIC Shanghai #	PRC	Limited corporation	USD2,440,000,000	Indirectly	100.00%	Manufacturing and selling of
						semiconductor products
SMIC Beijing #	PRC	Limited corporation	USD1,000,000,000	Indirectly	100.00%	Manufacturing and selling of
CARC T'". *	DDC	Patrick and a second as	LICD 1 200 000 000	La Paradi	400.000/	semiconductor products
SMIC Tianjin #	PRC	Limited corporation	USD1,290,000,000	Indirectly	100.00%	Manufacturing and selling of semiconductor products
SMIC Shenzhen #	PRC	Limited corporation	USD2,415,000,000	Indirectly	55.05%	Manufacturing and selling of
SWITE STICIFETT	THE	Limited corporation	0302,413,000,000	munccuy	33.03 /0	semiconductor products
SMNC #	PRC	Limited corporation	USD4,800,000,000	Indirectly	51.00%	Manufacturing and selling of
		·		,		semiconductor products
SMSC #	PRC	Limited corporation	USD6,500,000,000	Indirectly	38.52%	Manufacturing and selling of
						semiconductor products
SMBC #	PRC	Limited corporation	USD5,000,000,000	Indirectly	54.04%	Manufacturing and selling of
						semiconductor products
SMOC #	PRC	Limited corporation	USD5,500,000,000	Indirectly	67.03%	Manufacturing and selling of
CMTC #	DD.C	Limited corporation	HCDE 000 000 000	Indicactly	100.000/	semiconductor products
SMTC #	PRC	Limited corporation	USD5,000,000,000	Indirectly	100.00%	Manufacturing and selling of semiconductor products
SMIC New Technology #	PRC	Limited corporation	USD400,000,000	Indirectly	100.00%	Research and development
Switchew reciliology	THC	Lillinea corporation	030400,000,000	iliuliectiy	100.00 /0	activities
Better Way Enterprises Limited	Samoa	Limited corporation	USD1,000,000	Directly	100.00%	Provision of marketing relate
, ,		'		,		activities
SMIC, Americas	United States of America	Limited corporation	USD500,000	Directly	100.00%	Provision of marketing relate
						activities
SMIC Japan Corporation	Japan	Limited corporation	JPY10,000,000	Directly	100.00%	Provision of marketing relate
						activities
SMIC Europe S.R.L	Italy	Limited corporation	EUR100,000	Directly	100.00%	Provision of marketing relate
Consideration Manufacturing International (DVII)	Duitiek Wissia Jalaada	United consenting	LICD10	Discostly.	100.000/	activities
Semiconductor Manufacturing International (BVI)  Corporation	British Virgin Islands	Limited corporation	USD10	Directly	100.00%	Provision of marketing relate activities
SMIC Investment (Shanghai) Corporation #	PRC	Limited corporation	USD465,800,000	Directly	100.00%	Investment holding
SMIC Tianjin (Cayman) Corporation	Cayman Islands	Limited corporation	USD50,000	Directly	100.00%	Investment holding
SilTech Semiconductor Corporation	Cayman Islands	Limited corporation	USD10,000	Directly	100.00%	Investment holding
SilTech Semiconductor (Hong Kong) Corporation Limited	Hong Kong, China	Limited corporation	HKD1,000	Indirectly	100.00%	Investment holding
SilTech Semiconductor (Shanghai) Corporation Limited #	PRC	Limited corporation	USD12,000,000	Indirectly	100.00%	Investment holding
SMIC Holdings Corporation #	PRC	Limited corporation	USD4,450,000,000	Directly	100.00%	investment holding
Magnificent Tower Limited	British Virgin Islands	Limited corporation	USD50,000	Indirectly	100.00%	investment holding
China IC Capital Co., Ltd #	PRC	Limited corporation	RMB3,458,000,000	Indirectly	100.00%	Investment holding
China IC Capital (Ningbo) Co., Ltd #	PRC	Limited corporation	RMB4,000,000,000	Indirectly	100.00%	Investment holding
Shanghai Hexin Investment Management Limited Partnership #	PRC	Limited partnership	RMB50,000,000	Indirectly	99.00%	Investment holding
Qingdao Juyuan Jintai Capital Fund, LLP #	PRC	Limited partnership	RMB155,000,000	Indirectly	78.55%	Investment holding
Shanghai SMIC Private School #	PRC	Non-profit private school	RMB4,000,000	Indirectly	100.00%	Private education
Beijing SMIC Private School #	PRC	Non-profit private school	RMB5,000,000	Indirectly	100.00%	Private education

<sup>#</sup> For identification purposes only.

For the year ended December 31, 2024

# 19. SUBSIDIARIES (continued)

### MATERIAL NON-CONTROLLING INTERESTS

The non-wholly owned subsidiaries of the Company that have material non-controlling interests are SMNC and SMBC. The combined summary of financial information is set out below. The summarised financial information below represents amounts before intragroup eliminations.

	2024 USD'000	2023 USD'000
Current assets	4,307,362	3,323,234
Non-current assets	7,924,810	7,297,608
Current liabilities	(1,456,435)	(1,115,001)
Non-current liabilities	(660,622)	(338,199)
Net assets	10,115,115	9,167,642
Equity attributable to owners of the Company	5,293,854	4,675,497
Non-controlling interests	4,821,261	4,492,145
Net assets	10,115,115	9,167,642

	2024 USD'000	2023 USD'000
Revenue	2,162,158	1,654,369
Expense	(2,132,610)	(1,621,252)
Other income	44,495	31,455
Profit for the year	74,043	64,572
Profit attributable to owners of the Company	37,762	32,932
Profit attributable to the non-controlling interests	36,281	31,640
Profit for the year	74,043	64,572
Total comprehensive income attributable to owners of the Company	32,832	32,932
Total comprehensive income attributable to the non-controlling interests	41,211	31,640
Total comprehensive income for the year	74,043	64,572
Dividends paid to non-controlling interests	_	-
Net cash inflow from operating activities	1,615,077	1,146,884
Net cash outflow from investing activities	(2,884,247)	(2,025,828)
Net cash inflow from financing activities	1,162,031	844,255
Net cash outflow	(107,139)	(34,689)

# 20. INVESTMENTS IN ASSOCIATES AND A JOINT VENTURE

The details of the Group's material associates at the end of the reporting period are as follows:

Name of entity	Place of establishment and operation	d Class of share held	Statutory percentage of ownership interest attributable to the Group		
			2024	2023	
Sino IC Leasing	Shanghai, PRC	Ordinary	8.17%	8.17%	
NSI	Zhejiang, PRC	Ordinary	14.83%	14.83%	
UNTC	Zhejiang, PRC	Ordinary	14.08%	14.10%	

Among the above enterprises, NSI is a non-listed company. UNTC is listed on the Shanghai Stock Exchange. Sino IC Leasing issued bonds on the Shanghai Stock Exchange. The share transfer registration procedures for the transfer of JCET shares from the Company's subsidiary of SilTech Shanghai to PanShi Run Qi were completed on November 12, 2024, and SilTech Shanghai no longer holds any shares of JCET. Therefore, the Group's material associates no longer include JCET.

In accordance with the Articles of Association of the investees, the Group has significant influence through the right the Group owned to appoint director(s) to the board of directors of the above companies.

For the year ended December 31, 2024

# 20. INVESTMENTS IN ASSOCIATES AND A JOINT VENTURE (continued)

All of these associates are accounted for using the equity method in these consolidated financial statements. Summarised financial information in respect of the Group's material associates, which include Sino IC Leasing, NSI and UNTC is below:

	2024 USD'000	2023 USD'000
Current assets Non-current assets Current liabilities Non-current liabilities	3,405,860 11,384,131 (1,654,221) (7,693,627)	2,860,176 11,643,659 (1,863,912) (7,620,466)
Net assets Less: non-controlling interests	5,442,143 (1,129,082)	5,019,457 (552,606)
Equity attributable to owners of the associates  Share of equity of associates Goodwill	4,313,061 469,572 1,452	4,466,851 492,353 1,452
Less: unrealised profit  Carrying amount of the Group's interest	(8,892) 462,132	(11,661) 482,144

	2024 USD'000	2023 USD'000
Total revenue	1,351,152	1,169,722
Profit attributable to owners	(242,657)	(372,267)
Total comprehensive income attributable to owners	(300,684)	(442,261)
Dividends received from the associates	-	2,167

The following table illustrates the financial information of the Group's remaining associates and a joint venture:

	Investments	in associates	Investment in joint venture	
	<b>2024</b> 2023 <b>USD'000</b> USD'000		2024 USD'000	2023 USD'000
Share of profit for the year	45,448	75,666	(2,238)	1,288
Share of total comprehensive income for the year	33,564	61,250	(2,255)	1,219
Aggregate carrying amount of the Group's investments	790,375	784,860	13	2,295

The associates and the joint venture included several investment funds, which measured their equity investments in portfolio investments at fair value. As of December 31, 2024, the carrying amount of those investment funds was US\$682.3 million (December 31, 2023: US\$705.0 million). The valuation of such portfolio investments is primarily based on a combination of adoption of applicable valuation methodology and the application of appropriate assumptions in the valuation. The unlisted equity investments in portfolio investments have been valued using recent transaction price or market approach, the listed equity investments in portfolio investments have been valued using quoted market prices adjusted for marketability and liquidity.

For the year ended December 31, 2024

# 21. FINANCIAL ASSETS AND FINANCIAL LIABILITIES

The Group holds the following financial instruments:

Financial assets	2024 USD'000	2023 USD'000
Non-current portion		
Financial assets at fair value through profit or loss		
Listed equity securities	6,019	_
Restricted listed equity securities	_	30,009
Unlisted equity securities	132,067	167,821
Structural deposits	289,287	284,139
Financial assets at amortised cost		
Bank deposits maturing more than 1 year	3,747,134	6,891,233
Other financial assets at amortised cost		
Restricted cash (Note 23)	372,514	256,071
Derivative financial instruments		
Cross currency swap contracts — cash flow hedges	_	1,306
Interest rate swap contracts — cash flow hedges	-	10,781
Current portion		
Financial assets at fair value through profit or loss		
Structural deposits	186,893	108,926
Monetary funds	85,364	105,703
Financial assets at amortised cost		
Bank deposits maturing more than 3 months and within 1 year	4,206,926	2,948,991
Other financial assets at amortised cost		
Cash and cash equivalents	6,364,189	6,215,058
Restricted cash (Note 23)	_	179,536
Financial assets included in trade and other receivables <sup>(1)</sup> (Note 25)	490,045	605,236
Derivative financial instruments		
Cross currency swap contracts — cash flow hedges	61,240	38,897
Interest rate swap contracts — cash flow hedges	4,814	3,939
	15,946,492	17,847,646

<sup>(1)</sup> Financial assets included in trade and other receivables excluded the value-added tax to be deducted and tax recoverables.

Financial liabilities	2024 USD'000	2023 USD'000
Non-current portion		
Financial liabilities at amortised cost		
Borrowings (Note 30)	8,038,148	8,334,648
Lease liabilities (Note 17)	7,751	26,280
Bonds payable (Note 31)	_	599,115
Derivative financial instruments		
Cross currency swap contracts — cash flow hedges	37,576	34,547
Current portion		
Financial liabilities at amortised cost		
Financial liabilities included in trade and other payables and accrued		
liabilities	3,195,306	3,550,863
Borrowings (Note 30)	2,926,311	1,216,283
Lease liabilities (Note 17)	18,529	32,340
Bonds payable (Note 31)	605,258	_
Derivative financial instruments		
Cross currency swap contracts — cash flow hedges	86,218	90,180
Forward exchange contracts — cash flow hedges	11,647	_
	14,926,744	13,884,256

The Group's exposure to various risks associated with the financial instruments is discussed in Note 36.

For the year ended December 31, 2024

# 22. DERIVATIVE FINANCIAL INSTRUMENTS

The Group's derivative financial instruments included cross currency swap contracts, interest rate swap contracts and forward exchange contracts, the carrying amounts of those derivative financial instruments were presented in Note 21.

#### CROSS CURRENCY SWAP CONTRACTS - CASH FLOW HEDGE

Cross currency swap contracts are designated as hedging instruments in cash flow hedges of outstanding bank deposits and debts denominated in foreign currency. It is the policy of the Group to enter into cross currency swap contracts to mitigate the impact of volatility of future cash flows caused by the changes in exchange rates associated with the balance of bank deposits and debts denominated in foreign currency.

The following table details the notional amounts and remaining terms of the cross currency swap contracts outstanding at the end of the reporting period:

	Average ex	change rate		Notional value		
	2024	2023	2024 RMB/JPY'000	2023 RMB/JPY'000	2024 USD'000	2023 USD'000
Buy RMB						
Within 1 year	7.1890	6.9259	37,511,422	20,769,845	5,217,915	2,932,476
1-5 years	6.7728	6.7624	3,615,000	7,455,000	533,753	1,052,565
Sell RMB						
Within 1 year	6.9749	7.0802	3,714,145	19,314,757	532,500	2,727,033
Sell JPY						
Within 1 year	152.1810	_	156,746,400	_	1,030,000	_

The impacts of the cross currency swap contracts on the statement of financial position are as follows:

	Notional amount RMB/JPY'000	Carrying Assets USD'000	amount Liabilities USD'000	Line item in the statement of financial position	Change in fair value used for measuring hedge ineffectiveness for the year USD'000
Buy RMB	41,126,422	15,659	(123,794)	Derivative financial instrument	(232,906)
Sell RMB	3,714,145	14,486	-	Derivative financial instrument	119,584
Sell JPY	156,746,400	31,095	_	Derivative financial instrument	56,992

The effects of the cross currency swap contracts on the statement of profit or loss and other comprehensive income are as follows:

	Total hedging gain/ (loss) recognised in other comprehensive income USD'000	Hedge ineffectiveness recognised in profit or loss USD'000	Line item in the statement of profit or loss and other comprehensive income	Amount reclassified from other comprehensive income to profit or loss	Line item in the statement of profit or loss and other comprehensive income
Buy RMB	(232,906)	-	N/A	140,305	Foreign exchange gain, Finance costs
Sell RMB	119,584	-	N/A	(93,198)	Foreign exchange gain, Finance costs
Sell JPY	56,992	-	N/A	(65,304)	Foreign exchange gain, Finance costs

The Group does not enter into any cross currency swap contract for speculative purposes.

For the year ended December 31, 2024

# 22. DERIVATIVE FINANCIAL INSTRUMENTS (continued)

# **INTEREST RATE SWAP CONTRACTS - CASH FLOW HEDGE**

Interest rate swap contracts are designated as hedging instruments in cash flow hedges of debts with variable interest rates. Under interest rate swap contracts, the Company agrees to exchange the difference between fixed and floating rate interest amounts calculated on agreed notional principal amounts. Such contracts enable the Group to mitigate the risk of changing interest rates on the fair value of issued fixed rate debt and on the cash flow exposures of the issued variable rate debt.

The following table details the notional amounts and remaining terms of interest rate swap contracts outstanding at the end of the reporting period.

	Average interest rate		Notiona	al value
	2024	2023	2024 USD'000	2023 USD'000
Receive floating pay fixed rates				
Within 1 year	1.51%	2.60%	142,000	152,000
1-5 years	_	1.51%	_	159,000

The impacts of the interest rate swap contracts on the statement of financial position are as follows:

	Notional	Carrying	amount	Line item in the statement of	Change in fair value used for measuring hedge ineffectiveness
	amount	Assets	Liabilities	financial position	for the year
	USD'000	USD'000	USD'000		USD'000
Receive floating pay fixed rates	142,000	4,814	-	Derivative financial instrument	14,677

The effects of the interest rate swap contracts on the statement of profit or loss and other comprehensive income are as follows:

	Total hedging gain recognised in other comprehensive income USD'000	Hedge ineffectiveness recognised in profit or loss USD'000	Line item in the statement of profit or loss and other comprehensive income	Amount reclassified from other comprehensive income to profit or loss	Line item in the statement of profit or loss and other comprehensive income
Receive floating pay fixed rates	14,677	_	N/A	(24,566)	Finance costs

The interest rate swaps are settled on a quarterly basis. The floating rate on the interest rate swaps is based on Secured Overnight Financing Rate. The difference between the fixed and floating interest rates will be settled on a net basis.

For the year ended December 31, 2024

# 22. DERIVATIVE FINANCIAL INSTRUMENTS (continued)

# FORWARD EXCHANGE CONTRACTS - CASH FLOW HEDGE

Forward exchange contracts are designated as hedging instruments in cash flow hedges of outstanding bank deposits and debs denominated in foreign currency. It is the policy of the Group to enter into forward exchange contracts to mitigate the impact of volatility of future cash flows caused by the changes in exchange rates associated with the balance of bank deposits and debs denominated in foreign currency.

The following table details the notional amounts and remaining terms of the forward exchange contracts outstanding at the end of the reporting period:

	Average exchange rate			Notional value		
	2024	2023	2024 RMB'000	2023 RMB'000	2024 USD'000	2023 USD'000
Buy RMB						
Within 1 year	7.0670	_	2,561,805	_	362,500	-

The impacts of the forward exchange contracts on the statement of financial position are as follows:

	Notional amount RMB'000	Carrying Assets USD'000	amount Liabilities USD'000	Line item in the statement of financial position	Change in fair value used for measuring hedge ineffectiveness for the year USD'000
Buy RMB	2,561,805	-	(11,647)	Derivative financial instrument	(23,115)

The effects of the forward exchange contracts on the statement of profit or loss and other comprehensive income are as follows:

	Total hedging gain/ (loss) recognised in other comprehensive income USD'000	Hedge ineffectiveness recognised in profit or loss USD'000	Line item in the statement of profit or loss and other comprehensive income	Amount reclassified from other comprehensive income to profit or loss USD'000	Line item in the statement of profit or loss and other comprehensive income
Buy RMB	(23,115)	-	N/A	17,135	Foreign exchange gain

# 23. RESTRICTED CASH

	2024 USD'000	2023 USD'000
Non-current portion	372,514	256,071
Current portion	-	179,536
	372,514	435,607

As of December 31, 2024, the restricted cash consisted of bank time deposits pledged against secured borrowings of US\$372.5 million (December 31, 2023: US\$411.4 million).

# 24. INVENTORIES

	2024 USD'000	2023 USD'000
Raw materials	1,520,167	1,265,914
Work in progress	1,105,683	1,068,664
Finished goods	332,500	401,343
	2,958,350	2,735,921

For the year ended December 31, 2024

# 25. TRADE AND OTHER RECEIVABLES

	2024 USD'000	2023 USD'000
Trade receivables	407,588	495,102
Allowance on doubtful trade receivables (Note 36)	(1,034)	(758)
	406,554	494,344
Other receivables	9,175	10,427
Allowance on doubtful other receivables (Note 36)	(157)	(413)
	9,018	10,014
Notes receivables	50,783	62,470
Value-added tax to be deducted	332,297	558,807
Tax recoverables	17,811	5,965
Investment receivables	17,533	3,884
Dividend and interest receivables	-	25,820
Refundable deposits and surety	6,157	8,704
	840,153	1,170,008

The following is an aging analysis of trade receivables presented based on the invoice date at the end of the reporting period.

Age of trade receivables	2024 USD'000	2023 USD'000
Within 1 year	407,267	495,003
1-2 years	245	6
Over 3 years	76	93
	407,588	495,102

Trade receivables are amounts due from customers for goods sold or services rendered in the ordinary course of business, which are generally due for settlement within 30-90 days. Trade receivables are recognised initially at the amount of consideration that is unconditional unless they contain significant financing components, when they are recognised at fair value. The Group holds the trade receivables with the objective to collect the contractual cash flows and therefore measures them subsequently at amortised cost using the effective interest method. The Group does not hold any collateral or other credit enhancements over its trade receivable balances. Details about the Group's impairment policies and the calculation of the loss allowance are provided in Note 36.

The following is an aging analysis of other receivables at the end of the reporting period.

Age of other receivables	2024 USD'000	2023 USD'000
Within 1 year	8,972	8,920
1-2 years	64	1,297
2-3 years	33	29
Over 3 years	106	181
	9,175	10,427

Due to the short-term nature of the current receivables, the carrying amounts of trade and other receivables are considered to be the same as their fair value.

# 26. ASSETS CLASSIFIED AS HELD-FOR-SALE

As of December 31, 2024, the assets related to employee's living quarters recognised as assets classified as held-forsales was US\$19.4 million (December 31, 2023: US\$22.0 million). The expected disposal expense was US\$4.2 million (December 31, 2023: US\$5.0 million).

For the year ended December 31, 2024

### 27. SHARES AND ISSUED CAPITAL

#### **ISSUED AND FULLY PAID ORDINARY SHARES**

	Number of shares	Ordinary shares USD'000	<b>Share premium</b> USD'000
As at January 1, 2023	7,912,664,696	31,651	13,963,465
Issue of shares under share incentive plans (Note 35)	33,891,064	135	153,607
As at December 31, 2023 and January 1, 2024	7,946,555,760	31,786	14,117,072
Issue of shares under share incentive plans (Note 35)	29,594,206	119	149,287
As at December 31, 2024	7,976,149,966	31,905	14,266,359

### 28. OTHER RESERVES

### **EQUITY-SETTLED EMPLOYEE BENEFIT RESERVE**

The equity-settled employee benefit reserve related to share options, RSUs and restricted shares granted by the Company to the Group's employees under stock incentive plans. Items included in equity-settled employee benefit reserve will not be reclassified subsequently to profit or loss.

### FOREIGN CURRENCY TRANSLATION RESERVE

Exchange differences relating to the translation of the results and net assets of the Group's foreign operations from their functional currencies to the Group's presentation currency (i.e. United States dollars) are recognised directly in other comprehensive income and accumulated in the foreign currency translation reserve. Exchange differences previously accumulated in the foreign currency translation reserve (in respect of translating the net assets of foreign operations) will be reclassified to profit or loss upon the disposal or deconsolidation of the foreign operation.

#### **CASH FLOW HEDGES**

To mitigate the impact of volatility of future cash flows caused by the changes in exchange rates and interest rate associated with outstanding debts, the Group entered into several cross currency swap contracts, interest rate swap contracts and forward exchange contracts, which were designated as hedging instruments. Any gains or losses arising from changes in fair value of these hedging instruments are taken directly to profit or loss, except for the effective portion of cash flow hedges, which is recognised in other comprehensive income/(loss) and later reclassified to profit or loss when the hedged item affects profit or loss.

The hedging reserve is used to record gains or losses on derivatives designated and qualified as cash flow hedges that are recognised in other comprehensive income. Amounts will be reclassified to profit or loss when the associated hedged transaction affects profit or loss.

	2024 USD'000	2023 USD'000
Other comprehensive income on cash flow hedges recognised		
Fair value (loss)/gain	(64,768)	16,967
Offset foreign exchange loss	(18,548)	(1,858)
Deducted finance cost	(7,080)	(95,742)
Deferred tax liabilities	(2,173)	_
	(92,569)	(80,633)
As at January 1,	14,300	94,933
As at December 31,	(78,269)	14,300

For the year ended December 31, 2024

# 29. RETAINED EARNINGS

As stipulated by the relevant laws and regulations applicable to China's foreign investment enterprise, the Company's PRC subsidiaries are required or allowed to make appropriations to non-distributable reserves. The general reserve fund requires annual appropriation of 10% of after tax profit (as determined under accounting principles generally accepted in the PRC at each year-end), after offsetting accumulated losses from prior years, until the accumulative amount of such reserve fund reaches 50% of the registered capital of the relevant subsidiaries. The general reserve fund can only be used to increase the registered capital and eliminate future losses of the relevant subsidiaries under the PRC regulations.

# 30. BORROWINGS

At amortised cost	2024 USD'000	2023 USD'000
Short-term bank borrowings – unsecured	148,901	479,337
Long-term bank borrowings – secured		
– Guaranteed loans	2,823,130	2,827,484
– Pledged loans	200,738	276,200
Long-term bank borrowings – unsecured	7,791,690	5,967,910
	10,964,459	9,550,931
Current portion		
Short-term bank borrowings	148,901	479,337
Current maturities of long-term bank borrowings	2,777,410	736,946
	2,926,311	1,216,283
Non-current portion		
Non-current maturities of long-term bank borrowings	8,038,148	8,334,648
	10,964,459	9,550,931
Borrowing by repayment schedule		
Within 1 year	2,926,311	1,216,283
1-2 years	2,542,005	2,802,153
2-5 years	2,396,414	2,707,835
Over 5 years	3,099,729	2,824,660
	10,964,459	9,550,931

As of December 31, 2024, the pledged loans of US\$200.7 million (December 31,2023: US\$276.2 million) were secured by the pledge of bank deposits (Note 23).

The carrying amounts of the Group's borrowings are denominated in the following currencies:

	2024 USD'000	2023 USD'000
RMB	10,421,541	8,614,664
USD	542,918	936,267
	10,964,459	9,550,931

The weighted average effective interest rates of borrowings are set out as follows:

	2024 USD'000	2023 USD'000
RMB	1.68%	2.10%
USD	3.26%	3.54%

Interest rates above do not include effect by hedging Instruments.

For the year ended December 31, 2024

# 31. BONDS PAYABLE

On February 27, 2020, the Company issued 5-year unsecured corporate bonds for a total amount of U\$\$600.0 million on the Singapore Exchange. The corporate bonds carry a coupon interest rate of 2.693% with bond interest payable semi-annually on February 27 and August 27. As of the issue date, the net book value of the liabilities amounted to US\$596.4 million after deducting transaction cost in connection with the offering of the bonds.

	USD'000
Principal amount	600,000
Discount of bonds payable	(3,232)
Transaction cost	(368)
	596,400

The movement of the corporate bonds is set out below:

	USD'000
As at January 1, 2023	598,379
Interest charged	16,893
Interest payable recognised	(16,157)
As at December 31, 2023 and January 1, 2024	599,115
Interest charged (Note 8)	16,915
Interest payable recognised	(10,772)
As at December 31, 2024	605,258

# 32. DEFERRED INCOME

Government funding is recorded as deferred income upon receipt and recognised as other operating income over the useful life of equipment or until the milestones specified in the terms of the funding have been reached. In 2024, the Group receives government funding of US\$261.8 million (2023: US\$96.0 million) and recognised US\$168.0 million (2023: US\$166.1 million) as other operating income.

# 33. TRADE AND OTHER PAYABLES

	2024 USD'000	2023 USD'000
Payables for property, plant and equipment	1,818,770	2,123,363
Trade payables	789,525	700,642
Deposits received	468,376	544,564
Others	203,694	359,353
	3,280,365	3,727,922

Trade and other payables are non-interest-bearing and are normally settled on terms of 30 to 60 days.

For the year ended December 31, 2024

# 33. TRADE AND OTHER PAYABLES (continued)

The following is an aging analysis of trade payables and payables for property, plant and equipment presented based on the invoice date at the end of the reporting period:

Age of payables	2024 USD'000	2023 USD'000
Within 30 days	2,431,182	2,717,453
31-60 days	126,139	79,238
Over 60 days	50,974	27,314
	2,608,295	2,824,005

The carrying amounts of trade and other payables are considered to be the same as their fair values, due to their short-term nature.

### 34. ACCRUED LIABILITIES

The amounts of accrued liabilities as of December 31, 2024 and 2023 were US\$362.0 million and US\$298.0 million, within which the amounts of accrued bonus were US\$278.7 million and US\$201.4 million, respectively.

### 35. SHARE-BASED PAYMENT

#### SHARE INCENTIVE PLANS

The below share incentive plans allow the Company to offer the below incentive awards to employees of the Group.

The expense arising from equity-settled share-based payments for the year ended December 31, 2024 was US\$50.5million (2023: US\$86.9 million).

### 2014 Stock option plan

As the 2024 Equity Incentive Plan has been approved at the annual general meeting held on June 28, 2023 and the Board has resolved to terminate the 2014 Stock Option Plan, the 2014 Stock Option Plan shall become expired on the effective date of the 2024 Equity Incentive Plan. Upon termination of the 2014 Stock Option Plan, no further options may be offered, but the options granted before the termination shall be retained and continue to vest in accordance with, and subject to the terms of the 2014 Stock Option Plan.

The options are granted at the fair market value of the Company's ordinary shares and expire 10 years from the date of grant and vest over a requisite service period of 4 years. Options to purchase Ordinary Shares granted before January 1, 2018 and issued to new employees and then-existing employees generally vest at a rate pursuant to which 25% of the shares shall vest on the first anniversary of the vesting commencement date, an additional 1/36 of the remaining shares shall vest monthly upon the second, third, and fourth anniversary of the vesting commencement date, respectively. Options to purchase Ordinary Shares granted after January 1, 2018 and issued to new employees and existing employees generally vest at a rate of 25% upon the first, second, third, and fourth anniversary of the vesting commencement date, respectively

For the year ended December 31, 2024

# 35. SHARE-BASED PAYMENT (continued)

### **SHARE INCENTIVE PLANS** (continued)

# 2014 Equity Incentive Plan

As the 2024 Equity Incentive Plan has been approved at the annual general meeting held on June 28, 2023 and the Board has resolved to terminate the 2014 Equity Incentive Plan, the 2014 Equity Incentive Plan shall become expired on the effective date of the 2024 Equity Incentive Plan. Upon termination of the 2014 Equity Incentive Plan, no further RSUs may be offered, but RSUs granted before the termination shall be retained and continue to vest in accordance with, and subject to the terms of the 2014 Equity Incentive Plan.

Awards granted under the 2014 Equity Incentive Plan vest over a four-year or three-year period. Awards may vest based on time or achievement of performance conditions. The RSUs issued before April 1, 2023 to new employees and existing employees generally vest at a rate of 25% upon the first, second, third, and fourth anniversary of the vesting commencement date, respectively. The RSUs issued after April 1, 2023 (included) to existing employees generally vest at a rate of 50%,30%,20% on the vesting commencement date and on the subsequent first and second anniversary, respectively.

### 2024 Equity Incentive Plan

Part of employees of the Group participate in the Company's 2024 Equity Incentive Plan. The RSUs issued to participants by the Group generally vest at a rate of 50%, 30%, 20% on the vesting commencement date and on the subsequent first and second anniversary, respectively.

### 2021 STAR Market Restricted Share Incentive Scheme

The restricted shares granted under the scheme may be vested in tranches as per the agreed proportions 30%, 25%, 25%, 20% upon the awardees satisfying the corresponding vesting conditions. A vest date must be a trading day within the validity period of the scheme, and shall not fall within the lock-up periods.

The validity period of the scheme will commence from the grant date of the first grant, until the date on which all restricted shares granted to awardees have been vested or lapsed, such period shall not exceed 72 months.

### **MOVEMENTS DURING THE YEAR**

### 2014 Stock Option Plan

The following table illustrates the number and weighted average exercise prices ("WAEP") of, and movements in, stock options during the year:

	2024 Number	2024 WAEP	2023 Number	2023 WAEP
Outstanding at January 1	21,124,955	HKD17.75	31,802,132	HKD15.54
Lapsed during this year	(880,841)	HKD20.76	(1,384,857)	HKD20.32
Exercised during this year	(4,940,425)	HKD16.84	(9,292,320)	HKD9.80
Outstanding at December 31	15,303,689	HKD17.88	21,124,955	HKD17.75
Exercisable at December 31	10,592,453	HKD18.53	13,187,828	HKD17.26

The weighted average closing price of the Company's shares immediately before the dates while the stock options were exercised was HKD26.63 (2023: HKD20.11).

The range of exercise prices for options outstanding at the end of the year was from HKD6.42 to HKD24.50 (2023: from HKD6.40 to HKD24.50).

No stock options were granted in 2024.

For the year ended December 31, 2024

# 35. SHARE-BASED PAYMENT (continued)

### **MOVEMENTS DURING THE YEAR** (continued)

# 2014 Equity Incentive Plan

The following table illustrates the number and purchase price of, and movements in, 2014 RSUs during the year:

	2024 Number	2024 Purchase price	2023 Number	2023 Purchase price
Unvested at January 1	9,982,902	HKD0.031	12,016,129	HKD0.031
Granted during this year	_	HKD0.031	6,486,093	HKD0.031
Lapsed during this year	(293,738)	HKD0.031	(1,097,849)	HKD0.031
Vested during this year	(4,888,123)	HKD0.031	(7,421,471)	HKD0.031
Unvested at December 31	4,801,041	HKD0.031	9,982,902	HKD0.031

The weighted average closing price of the Company's shares immediately before the dates on which the 2014 RSUs were vested was HKD16.47 (2023: HKD17.60).

No 2014 RSUs were granted in 2024.

### 2024 Equity Incentive Plan

The following table illustrates the number and purchase price of, and movements in, 2024 RSUs during the year:

	2024 Number	2024 Purchase price
Granted during this year	8,784,806	HKD0.031
Lapsed during this year	(232,248)	HKD0.031
Vested during this year	(4,372,532)	HKD0.031
Unvested at December 31	4,180,026	HKD0.031

The weighted average closing price of the Company's shares immediately before the dates on which the 2024 RSUs were vested was HKD15.20.

2024 RSUs was granted on April 1 and July 1, 2024 with the fair value of HKD15.13, HKD17.09, respectively.

The valuation of the 2024 RSUs is based on ordinary stock price on grant date.

### 2021 STAR Market Restricted Share Incentive Scheme

The following table illustrates the number and grant price of, and movements in, restricted shares during the year:

	2024	2024	2023	2023
	Number	Grant price	Number	Grant price
Unvested at January 1	29,640,860	RMB20	49,923,896	RMB20
Lapsed during this year	(1,737,183)	RMB20	(4,076,584)	RMB20
Vested during this year	(14,749,957)	RMB20	(16,206,452)	RMB20
Unvested at December 31	13,153,720	RMB20	29,640,860	RMB20

No restricted shares were granted in 2024.

For the year ended December 31, 2024

# 36. RISK MANAGEMENT

#### **CAPITAL MANAGEMENT**

The Group manages its capital to ensure that entities in the Group will be able to continue as going concerns while maximising the return to stakeholders through the optimisation of the capital structure.

The Group balances its overall capital structure through new share issues, share buy-backs, the issue of new debt or the repayment of existing debt, and reviews the capital structure on an interim basis.

This section sets out an analysis of net debt as below:

Net Debt	2024 USD'000	2023 USD'000
Borrowings	10,964,459	9,550,931
Lease liabilities	26,280	58,620
Bonds payable	605,258	599,115
Subtotal	11,595,997	10,208,666
Less:		
Cash and cash equivalents	6,364,189	6,215,058
Restricted cash	372,514	435,607
Financial assets at fair value through profit or loss – current portion	272,257	214,629
Financial assets at amortised cost	7,954,060	9,840,224
	(3,367,023)	(6,496,852)

The gearing ratio at end of the reporting period was as follows:

	2024 USD'000	2023 USD'000
Net debt	(3,367,023)	(6,496,852)
Equity	31,869,658	30,845,616
Net debt to equity ratio	-10.6%	-21.1%

# FINANCIAL RISK MANAGEMENT

The Group's principal financial instruments, other than derivatives, comprise borrowings, lease liabilities, bonds payables, restricted cash, cash and cash equivalents, and bank deposits maturing more than 3 months. The main purpose of these financial instruments is to raise finance for the Group's operations. The Group has various other financial assets and liabilities such as trade receivables and trade payables, which arise directly from its operations.

The Group also enters into derivative transactions, including principally cross currency swaps and interest rate swaps. The purpose is to manage the interest rate and currency risks arising from the Group's operations and its sources of finance.

The main risks arising from the Group's financial instruments are interest rate risk, foreign currency risk, credit risk and liquidity risk. The board of directors reviews and agrees policies for managing each of these risks and they are summarised below.

For the year ended December 31, 2024

# 36. RISK MANAGEMENT (continued)

#### **MARKET RISK**

The Group's activities expose it primarily to the financial risks of changes in foreign currency exchange rates and interest rates. The Group enters into a variety of derivative financial instruments to manage its exposure to foreign currency risk and interest rate risk, including:

- cross currency swap contracts and forward exchange contracts to mitigate the impact of volatility of future cash
  flows caused by the fluctuation in exchange rates associated with outstanding long-term debts and financial asset
  at amortised cost denominated in a currency other than the USD; and
- interest rate swaps to mitigate the risk of rising interest rates.

Market risk exposures are measured using the sensitivity analysis and the analysis in the following sections relate to the position as of December 31, 2024.

There has been no change in the Group's exposure to market risks or the manner in which these risks are managed and measured.

#### **FOREIGN CURRENCY RISK**

The Group undertakes transactions denominated in foreign currencies, consequently, exposures to exchange rate fluctuations arise. Exchange rate exposures are managed within approved policy parameters utilising forward exchange contracts.

The carrying amounts of the Group's foreign currency denominated monetary assets and monetary liabilities, considering the effects of derivative financial instruments, at the end of the reporting period are as follows:

	Liabi	Liabilities		Assets	
	2024	2023	2024	2023	
	USD'000	USD'000	USD'000	USD'000	
EUR	107,303	281,233	108,179	269,997	
JPY	116,986	186,501	1,110,336	179,454	
RMB	6,501,194	6,580,281	8,069,219	8,196,808	
Others	141,734	122,799	16,209	6,023	

### Foreign currency sensitivity analysis

The Group is mainly exposed to the currency of RMB.

The following table details the Group's sensitivity to a 5% increase in the USD against RMB, which represents management's assessment of the reasonably possible change in foreign exchange rates. The sensitivity analysis includes only outstanding foreign currency denominated monetary items and adjusts their translation at the period end for a 5% change in foreign currency rates. For a 5% decrease of the USD against RMB, there would be an equal and opposite impact on the profit or loss after tax below predicted.

	2024 USD'000	2023 USD'000
Profit after tax	(74,606)	(83,825)

### INTEREST RATE RISK

The Group is exposed to interest rate risk relates primarily to the Group's long-term borrowing obligations, which the Group generally assumes to fund capital expenditures and working capital requirements. The risk is managed by the Group by maintaining an appropriate mix between fixed and floating rate borrowings, and by the use of interest rate swap contracts.

For the year ended December 31, 2024

## 36. RISK MANAGEMENT (continued)

#### **INTEREST RATE RISK** (continued)

## Interest rate sensitivity analysis

The Group's exposure to the risk of changes in market interest rates relates primarily to the Group's long-term debt obligations with a floating interest rate.

The Group's policy is to manage its interest cost using a mix of fixed and variable rate debts. To manage this mix in a cost-effective manner, the Group enters into interest rate swaps, in which the Group agrees to exchange, at specified intervals, the difference between fixed and variable rate interest amounts calculated by reference to an agreed-upon notional principal amount. At December 31, 2024, after taking into account the effect of the interest rate swaps, approximately 79% (2023: 58%) of the Group's interest-bearing borrowings bore interest at fixed rates.

The following table demonstrates the sensitivity to a 50bps increase in interest rates, with all other variables held constant, of the Group's profit after tax (through the impact on floating rate borrowings) and the Group's equity. For a 50bps decrease of interest rates, there would be an equal and opposite impact on the profit or loss after tax below predicted.

	2024 USD'000	2023 USD'000
Profit after tax	(13,916)	(18,149)

#### **PRICE RISK**

The Group's exposure to equity securities price risk arises from investments held by the Group and classified in the consolidated statement of financial position as at fair value through profit or loss (Note 21).

On December 31, 2024, 5% increase/(decrease) in equity securities price would result in increase/(decrease) in profit by US\$5.18 million (December 31, 2023: US\$7.42 million).

#### CREDIT RISK

Credit risk refers to the risk that counterparty will default on its contractual obligations resulting in financial loss to the Group. The Group is mainly exposed to credit risk from trade receivables, other receivables, other financial assets at amortised cost, including bank deposits, interest receivables, notes receivables, restricted cash, investment receivables, refundable deposits and surety, and the financial assets at fair value through profit or loss, including structural deposits, monetary funds and derivative financial instruments.

Customer credit risk is managed subject to the Group's established policy. It is the Group's policy that all customers who wish to trade on credit terms are subject to credit verification procedures and is offered credit terms only with the approval from Finance and Sales Division. Credit quality of a customer is assessed using publicly available financial information and its own trading records to rate its major customers. The Group's exposure and credit ratings of its counterparties are continuously monitored. In addition, receivable balances are monitored on an ongoing basis with the result that the Group's exposure to bad debts is not significant.

At the end of the reporting period, the Group had certain concentrations of credit risk as 20.3% (2023: 38.1%) and 50.4% (2023: 61.5%) of the Group's trade receivables were due from the Group's largest customer and five largest customers, respectively.

The Group applies the IFRS 9 simplified approach to measure expected credit losses which uses a lifetime expected loss allowance for all trade receivables. To measure the expected credit losses, trade receivables and other receivables have been grouped based on shared credit risk characteristics and aging.

The loss allowance as of December 31, 2024 for trade receivables was determined using simplified approach as follows:

2024	Balance	Expected loss rate	Allowance on doubtful receivables
Within 1 year	407,267	0.23%	918
1-2 years	245	16.26%	40
Over 3 years	76	100%	76
	407,588		1,034

For the year ended December 31, 2024

## 36. RISK MANAGEMENT (continued)

**CREDIT RISK** (continued)

2023	Balance	Expected loss rate	Allowance on doubtful receivables
Within 1 year	495,003	0.13%	664
1-2 years	6	23.08%	1
Over 3 years	93	100%	93
	495,102		758

For other receivables, the Group recognises lifetime ECL when there has been a significant increase in credit risk since initial recognition. However, if the credit risk on other receivables has not increased significantly since initial recognition, the Group measures the loss allowance at an amount equal to 12-month ECL. Based on the assessment, the impairment loss reversed during the year for other receivables was US\$0.3 million.

The closing allowance on doubtful trade receivables and other receivables as of December 31, 2024 reconcile to the opening balance as follows:

	2024 USD'000	2023 USD'000
As at January 1,	1,171	2,426
Addition/(reversal) in allowance on doubtful trade receivables	363	(802)
Reversal in allowance on doubtful other receivables	(256)	(453)
Write off in allowance on doubtful trade receivables	(87)	_
As at December 31,	1,191	1,171

The main credit risk on bank deposits, interest receivables, notes receivables, restricted cash, structural deposits, monetary funds and derivative financial instruments is limited because the counterparties are banks and financing institutions with high credit-ratings.

The above-mentioned financial assets are considered to have low credit risk as there is no significant increase in credit risk since the initial recognition. The maximum exposure at the end of the year is the carrying amount. The credit exposure of the above-mentioned other financial assets at amortised cost are classified as stage 1, for which the loss allowance is measured at an amount equal to 12-month ECLs.

For the year ended December 31, 2024

# 36. RISK MANAGEMENT (continued)

#### LIQUIDITY RISK

The Group monitors its risk to a shortage of funds considering the maturity of both its financial instruments and financial assets (e.g., trade receivables) and projected cash flows from operations. The Group's objective is to maintain a balance between continuity of funding and flexibility through the use of interest-bearing bank and other borrowings, lease liabilities and bonds.

The following tables detail the Group's remaining contractual maturity for its non-derivative financial liabilities with agreed repayment periods. The tables have been drawn up based on the undiscounted cash flows of financial liabilities based on the earliest date on which the Group can be required to pay. The tables include both interest and principal cash flows. To the extent that interest flows are floating rate, the undiscounted amount is derived from interest rate curves at the end of the reporting period. The contractual maturity is based on the earliest date on which the Group may be required to pay.

2024		Weighted average effective interest rate	Less than 3 months USD'000	3 months to 1 year USD'000	1-5 years USD'000	Over 5 years USD'000	Total USD'000
Interest-bearing bank and							
other borrowings	Fixed	1.62%	235,155	691,067	4,164,281	2,425,973	7,516,476
	Floating	2.01%	21,205	2,153,231	1,593,777	425,700	4,193,913
Lease liabilities		3.70%-5.00%	8,259	10,614	7,753	-	26,626
Bonds payable		2.69%	608,079	_	-	-	608,079
Financial liabilities included	d in						
trade and other payable	?S						
and accrual liabilities			2,892,724	296,337	-	-	3,189,061
			3,765,422	3,151,249	5,765,811	2,851,673	15,534,155

2023		Weighted average effective interest rate	Less than 3 months USD'000	3 months to 1 year USD'000	1-5 years USD'000	Over 5 years USD'000	Total USD'000
Interest-bearing bank and							
other borrowings	Fixed	2.10%	111,760	620,182	4,267,383	2,231,647	7,230,972
	Floating	2.54%	405,588	276,964	2,051,940	556,247	3,290,739
Lease liabilities		3.70%-5.00%	8,430	25,054	26,718	-	60,202
Bonds payable		2.69%	8,079	8,079	608,079	-	624,237
Financial liabilities included trade and other payable							
and accrual liabilities			3,232,116	306,727	-	-	3,538,843
			3,765,973	1,237,006	6,954,120	2,787,894	14,744,993

The amounts included above for variable interest rate instruments for non-derivative financial liabilities are subject to change if changes in variable interest rates differ to those estimates of interest rates determined at the end of the reporting period.

Interest rates above do not include effect by hedging instruments.

For the year ended December 31, 2024

# 36. RISK MANAGEMENT (continued)

# **LIQUIDITY RISK** (continued)

The following table details the Group's liquidity analysis for the cross currency swap contracts and interest rate swap contract. The table has been drawn up based on the undiscounted inflows and outflows on those derivatives.

2024	Less than 3 months USD'000	3 months to 1 year USD'000	1 year to 5 years USD'000	Over 5 years USD'000	Total USD'000
Cross currency swap contracts					
— cash flow hedges					
Gross settled:					
– inflows	2,637,322	4,166,832	513,217	-	7,317,371
– outflows	(2,580,658)	(4,190,041)	(552,433)	-	(7,323,132)
Interest rate swap contracts — cash flow hedges Gross settled:					
- inflows	2,323	5,914	_	_	8,237
– outflows	(524)	(1,334)	_	_	(1,858)
Forward exchange contracts  — cash flow hedges					
Gross settled:					
– inflows	188,928	167,428	_	_	356,356
– outflows	(193,000)	(169,500)			(362,500)
	54,391	(20,701)	(39,216)	-	(5,526)
	Less than	3 months	1 voor	Over	
	3 months	to 1 year	1 year to 5 years	5 years	Total
2023	USD'000	USD'000	USD'000	USD'000	USD'000
Cross currency swap contracts — cash flow hedges Gross settled:					
– inflows	2,066,035	3,685,054	1,090,536	-	6,841,625
– outflows	(2,077,153)	(3,673,272)	(1,158,686)	_	(6,909,111)
Interest rate swap contracts — cash flow hedges Gross settled:					
- inflows	5,214	10,321	8,236	_	23,771
– outflows	(1,566)	(2,723)	(1,859)	_	(6,148)
	(7,470)	19,380	(61,773)		(49,863)

For the year ended December 31, 2024

# 37. FAIR VALUE AND FAIR VALUE HIERARCHY OF FINANCIAL INSTRUMENTS

#### FAIR VALUE OF FINANCIAL INSTRUMENTS

Management has assessed that the fair values of cash and cash equivalents, restricted cash, financial assets at amortised cost, financial assets included in trade and other receivables, lease liabilities, financial liabilities included in trade and other payables and accrued liabilities, borrowings and bonds payable approximate to their carrying amounts.

#### **VALUATION PROCESSES**

The finance department performs the valuations of financial assets required for financial reporting purposes and reports directly to the Person-in-charge of Finance. Discussions of valuation processes, results and change analyses are held by the Person-in-charge of Finance and the financial team annually, in line with the Group's yearly reporting periods. The valuation is reviewed by the audit committee.

# VALUATION TECHNIQUES AND ASSUMPTIONS APPLIED FOR THE PURPOSES OF MEASURING FAIR VALUE

The fair values of financial instruments are based on quoted market prices in active markets and valuation techniques that use observable market-based inputs or unobservable inputs that are corroborated by market data. Pricing information that the Group obtains from third parties is internally validated for reasonableness prior to use in the consolidated financial statements. When observable market prices are not readily available, the Group generally estimates the fair value using valuation techniques that rely on alternate market data or inputs that are generally less readily observable from objective sources and are estimated based on pertinent information available at the time of the applicable reporting periods. In certain cases, fair values are not subject to precise quantification or verification and may fluctuate as economic and market factors vary and the Group's evaluation of those factors changes.

# FAIR VALUE MEASUREMENTS RECOGNISED IN THE CONSOLIDATED STATEMENT OF FINANCIAL POSITION

The following tables provide an analysis of financial instruments that are measured at fair value on a recurring basis subsequent to initial recognition, grouped into Levels 1 to 3 based on the degree to which the fair value is observable. There is no transfer within different levels of the fair value hierarchy in the year ended December 31, 2024:

- Level 1 fair value measurements are those derived from quoted prices (unadjusted) in active market for identical
  assets or liabilities:
- Level 2 fair value measurements are those derived from inputs other than quoted prices included within Level 1
  that are observable for the asset or liability, either directly (i.e. as prices) or indirectly (i.e. derived from prices);
  and
- Level 3 fair value measurements are those derived from valuation techniques that include inputs for the asset or liability that are not based on observable market data (unobservable inputs).

For the year ended December 31, 2024

# 37. FAIR VALUE AND FAIR VALUE HIERARCHY OF FINANCIAL INSTRUMENTS (continued)

FAIR VALUE MEASUREMENTS RECOGNISED IN THE CONSOLIDATED STATEMENT OF FINANCIAL POSITION (continued)

2024	Valuation techniques	Level 1 USD'000	Level 2 USD'000	Level 3 USD'000	Total USD'000
Financial assets					
Listed equity securities	Quoted market prices	6,019	-	-	6,019
Unlisted equity securities	Valuation multiples or the latest				
	price method of financing	_	-	132,067	132,067
Structural deposits	Monte Carlo simulation	_	-	476,180	476,180
Monetary funds	Observable prices	85,364	-	-	85,364
Cross currency swap contracts	The present value of the estimated				
– cash flow hedges	future cash flows based on				
	observable yield curves	-	61,240	-	61,240
Interest rate swap contracts	The present value of the estimated				
– cash flow hedges	future cash flows based on				
	observable yield curves	-	4,814	-	4,814
		91,383	66,054	608,247	765,684
Financial liabilities					
Cross currency swap contracts	The present value of the estimated				
– cash flow hedges	future cash flows based on				
	observable yield curves	-	123,794	-	123,794
Forward exchange contracts	The present value of the estimated				
– cash flow hedges	future cash flows based on				
	observable yield curves	-	11,647	-	11,647
		-	135,441	-	135,441

		Level 1	Level 2	Level 3	Total
2023	Valuation techniques	USD'000	USD'000	USD'000	USD'000
Financial assets					
Restricted listed equity securities	Asian option pricing model	-	-	30,009	30,009
Unlisted equity securities	Valuation multiples or the latest				
	price method of financing	-	-	167,821	167,821
Structural deposits	Monte Carlo simulation	-	-	393,065	393,065
Monetary funds	Observable prices	105,703	-	-	105,703
Cross currency swap contracts	The present value of the estimated				
– cash flow hedges	future cash flows based on				
	observable yield curves	_	40,203	-	40,203
Interest rate swap contracts	The present value of the estimated				
– cash flow hedges	future cash flows based on				
	observable yield curves	-	14,720	-	14,720
		105,703	54,923	590,895	751,521
Financial liabilities					
Cross currency swap contracts	The present value of the estimated				
– cash flow hedges	future cash flows based on				
	observable yield curves	-	124,727	-	124,727

For the year ended December 31, 2024

# 37. FAIR VALUE AND FAIR VALUE HIERARCHY OF FINANCIAL INSTRUMENTS (continued)

#### FAIR VALUE MEASUREMENTS USING SIGNIFICANT UNOBSERVABLE INPUTS (LEVEL 3)

The following table presents the changes in level 3 instruments for the year ended:

	Restricted listed equity securities USD'000	Unlisted equity securities USD'000	Structural deposits USD'000	<b>Total</b> USD'000
As at January 1, 2023	37,172	170,486	290,523	498,181
Additions	-	9,786	1,069,641	1,079,427
Disposals	(16,990)	(34,450)	(956,876)	(1,008,316)
Gain recognised	10,747	25,275	12,448	48,470
Foreign exchange loss	(920)	(3,276)	(22,671)	(26,867)
As at December 31, 2023 and January 1, 2024	30,009	167,821	393,065	590,895
Additions	_	9,056	740,648	749,704
Disposals	_	(33,809)	(661,111)	(694,920)
Transfer out	(30,457)	-	_	(30,457)
Gain recognised	448	(8,874)	7,161	(1,265)
Foreign exchange loss	_	(2,127)	(3,583)	(5,710)
As at December 31, 2024	_	132,067	476,180	608,247

During the year, as the lock-up period of the restricted listed equity securities held by the Group expired, these securities became quoted in an active market. Consequently, their fair value was reclassified from Level 3 to Level 1 of the fair value hierarchy, with a transfer amount of US\$30.5 million. Moreover, throughout the year, there were no other material transfers between different levels of the fair value hierarchy for the Group's financial instruments.

#### **VALUATION INPUTS AND RELATIONSHIPS TO FAIR VALUE**

The following table summarises the quantitative information about the significant unobservable inputs used in level 3 fair value measurements:

2024	Fair value (USD'000)	Valuation techniques	Unobservable input
Unlisted equity securities	132,067	Valuation multiples or the latest price	Average PE, PS, EVS multiple of peers
		method of financing	and the latest price of financing
Structural deposits	476,180	Monte Carlo simulation	Brownian motion process

2023	Fair value (USD'000)	Valuation techniques	Unobservable input
Unlisted equity securities	167,821	Valuation multiples or the latest price method of financing	Average PE, PS, EVS multiple of peers and the latest price of financing
Restricted listed equity securities	30,009	Asian option pricing model	Liquidity discounts
Structural deposits	393,065	Monte Carlo simulation	Brownian motion process

The sensitivity analysis of unobservable inputs as of December 31, 2024 is summarised as below:

The higher the average PE, PS, EVS multiple of peers, the higher the fair value.

The higher the latest price of financing, the higher the fair value.

The higher the liquidity discounts, the lower the fair value.

For the year ended December 31, 2024

# 38. CASH FLOW INFORMATION

## CHANGES IN LIABILITIES ARISING FROM FINANCING ACTIVITIES

Liabilities from financing activities	Borrowings USD'000	Lease liabilities USD'000	<b>Bonds</b> <b>payable</b> USD'000	<b>Total</b> USD'000
As at January 1, 2023	7,986,522	109,531	598,379	8,694,432
Net cash flows in/(out)	1,738,468	(51,981)	-	1,686,487
Acquisition – leases	-	1,226	-	1,226
Interest charged	190,109	2,422	16,893	209,424
Interest payable recognised	(190,109)	(2,422)	(16,157)	(208,688)
Foreign exchange loss	(174,059)	(156)	-	(174,215)
As at December 31, 2023 and January 1, 2024	9,550,931	58,620	599,115	10,208,666
Net cash flows in/(out)	1,538,799	(32,345)	-	1,506,454
Interest charged	279,053	1,143	16,915	297,111
Interest payable recognised	(277,977)	(1,143)	(10,772)	(289,892)
Foreign exchange (loss)/gain	(126,347)	5	-	(126,342)
As at December 31, 2024	10,964,459	26,280	605,258	11,595,997

## NON-CASH INVESTING AND FINANCING ACTIVITIES

	2024 USD'000	2023 USD'000
Increase of right-of-use assets (excluded land-use right)	_	1,226

## **TOTAL CASH OUTFLOW OF LEASES**

The total cash outflow for leases included in the statement of cash flows is as follows:

	2024 USD'000	2023 USD'000
Within operating activities	16,038	9,812
Within financing activities	32,345	72,424
	48,383	82,236

For the year ended December 31, 2024

# 38. CASH FLOW INFORMATION (continued)

# **CURRENCIES IN WHICH CASH AND CASH EQUIVALENTS ARE HELD**

	2024 USD'000	2023 USD'000
RMB	4,960,735	5,365,279
JPY	1,110,304	179,422
USD	170,550	394,086
EUR	108,179	269,998
HKD	13,455	6,273
TWD	966	_
	6,364,189	6,215,058

## 39. RELATED PARTY TRANSACTIONS

The names of the related parties which had transactions with the Group for the year ended December 31, 2024 and the relationships with the Group are disclosed below:

Related party name	Relationship
Subsidiaries of Datang Holdings ("Datang")	Datang Holdings through Datang HK indirectly holding
	more than 5% shares of the Company
Toppan	An associate of the Group
Brite and its subsidiaries	An associate of the Group
China Fortune-Tech	An associate of the Group
Sino IC Leasing and its subsidiaries	An associate of the Group
UNTC	An associate of the Group
NSI	An associate of the Group
SGS	An associate of the Group
Semiconductor Technology Innovation Center (Beijing)	An associate of the Group
Co., Ltd. ("Beijing Innovation Center")	
JCET and its subsidiaries	An associate of the Group in the past 12 months
Key Management Personnel who have transactions with the Group	Directors and senior management personnel

For the year ended December 31, 2024

# 39. RELATED PARTY TRANSACTIONS (continued)

#### TRADING TRANSACTIONS

During the year, the Group's transactions with related parties that are not members of the Group are as below:

		2024 USD'000	2023 USD'000
Sale of goods and services			
Beijing Innovation Center	Sale of goods and services	114,456	60,047
Brite and its subsidiaries	Sale of goods and services	74,247	100,998
NSI	Sale of goods	22,277	12,866
Datang <sup>(1)</sup>	Sale of goods and services	12,498	16,634
Purchase of goods and services			
Toppan	Purchase of goods	9,580	4,260
Beijing Innovation Center	Purchase of services	7,131	3,127
China Fortune-Tech	Purchase of services	487	745
SGS	Purchase of goods	468	134
JCET and its subsidiaries	Purchase of services	443	729
Transfer of assets			
SGS	Purchase of equipment	2,904	18,368
Sino IC Leasing and its subsidiaries	Purchase of equipment	-	229,066
Group as a lessor			
Toppan	Rent income	5,437	4,751
China Fortune-Tech	Rent income	930	860
SGS	Rent income	591	713
Beijing Innovation Center	Rent income	79	411
UNTC	Rent income	_	103
NSI	Rent income	3	23
Group as a lessee			
Sino IC Leasing and its subsidiaries	Payment of lease liabilities	32,717	53,754

The related party transactions above constituted non-exempt continuing connected transactions as defined in Chapter 14A of the Hong Kong Listing Rules. Details are disclosed in "IV.(I) Non-exempt Continuing Connected Transactions Disclosed under the Hong Kong Listing Rules" in "Section 8 Significant Events" in the annual report. The other party transactions did not constitute non-exempt continuing connected transaction under Chapter 14A of the Hong Kong Listing Rules.

The pricing of trading transactions with related parties that are not members of the Group refers to the pricing standards of third parties for comparable product or services at the same time and in the same region.

For the year ended December 31, 2024

# 39. RELATED PARTY TRANSACTIONS (continued)

#### TRADING TRANSACTIONS (continued)

The following balances were outstanding at the end of the reporting period:

	related parties			parties
	2024 USD'000	2023 USD'000	2024 USD'000	2023 USD'000
Brite and its subsidiaries	6,769	8,216	347	5,916
SGS	18	3,700	1,462	2,281
Toppan	1,016	1,002	375	689
Beijing Innovation Center	15,960	38,923	10,530	19,172
China Fortune-Tech	15	223	71	55
Sino IC Leasing and its				
subsidiaries	_	-	24,403	56,097
Datang	13	-	1,196	2,414
NSI	4,924	4,415	1,933	5,625
JCET and its subsidiaries	_	_	_	51

The balances are unsecured and interest-free and repayable on demand.

#### **EMOLUMENTS OF KEY MANAGEMENT PERSONNEL**

Directors and senior management personnel are those persons having authority and responsibility for planning, directing and controlling the activities of the Group, directly or indirectly.

The emoluments of directors and senior management personnel during the year are as follows:

	2024 USD'000	2023 USD'000
Salaries, bonus and benefits	5,633	6,519
State-managed pension	41	41
Equity-settled share-based payment expense	2,312	2,814
	7,986	9,374

The emoluments of directors and senior management personnel is determined by the Compensation Committee in regard to the Group's profitability, business achievement, individual performance and market trends.

The numbers of senior management whose remuneration including salaries, bonus, benefits and state-managed pension fell within the following bands for the years ended December 31, 2024 are as follows:

	2024
Approximately US\$512,001 to US\$576,000	1
Approximately US\$768,001 to US\$832,000	1
Approximately US\$1,088,001 to US\$1,152,000	1
Approximately US\$1,408,001 to US\$1,472,000	2
	5

For the year ended December 31, 2024

# 40. FINANCIAL INFORMATION OF THE COMPANY

# STATEMENT OF FINANCIAL POSITION

	2024 USD'000	2023 USD'000
Assets		332 300
Non-current assets		
Property, plant and equipment	4,623	16,483
Investments in subsidiaries	11,596,709	10,956,682
Investments in associates	221,383	218,208
Other assets	295,502	302,442
Total non-current assets	12,118,217	11,493,815
Current assets		
Prepayment and prepaid operating expenses	917	941
Trade and other receivables	24,371	22,756
Due from subsidiaries	8,748,799	10,718,913
Financial assets at amortised cost	37,589	_
Derivative financial instruments	51,568	7,550
Cash and cash equivalents	1,573,683	337,570
Total current assets	10,436,927	11,087,730
Total assets	22,555,144	22,581,545
Equity and liabilities		
Capital and reserves		
Ordinary shares	31,905	31,786
Share premium	14,266,359	14,117,072
Other reserves	142,470	286,917
Retained earnings	6,173,075	5,680,327
Total equity	20,613,809	20,116,102
Non-current liabilities		
Borrowings	413,137	757,230
Bonds payable	-	599,115
Derivative financial instruments	37,576	34,547
Total non-current liabilities	450,713	1,390,892
Current liabilities		
Trade and other payables	45,195	43,364
Due to subsidiaries	401,866	817,505
Borrowings	336,536	149,533
Bonds payable	605,258	_
Accrued liabilities	3,902	10,206
Derivative financial instruments	97,865	53,943
Total current liabilities	1,490,622	1,074,551
Total liabilities	1,941,335	2,465,443
Total equity and liabilities	22,555,144	22,581,545

For the year ended December 31, 2024

# 40. FINANCIAL INFORMATION OF THE COMPANY (continued)

# STATEMENT OF CHANGES IN EQUITY

	Ordinary shares USD'000	Share premium USD'000	Other reserves USD'000	Retained earnings USD'000	Total equity USD'000
As at January 1, 2023	31,651	13,963,465	377,059	4,777,801	19,149,976
Profit for the year	_	-	-	902,526	902,526
Other comprehensive income for the year	_	_	(115,633)	_	(115,633)
Total comprehensive income for the year	-	-	(115,633)	902,526	786,893
Issue of shares under share incentive plans	135	153,607	(96,965)	-	56,777
Share-based compensation	_	-	75,192	-	75,192
Share of other capital reserve of associates	_	-	6,204	-	6,204
Dilution of interests in subsidiaries	_	_	41,060	_	41,060
Subtotal	135	153,607	25,491	-	179,233
As at December 31, 2023 and					
January 1, 2024	31,786	14,117,072	286,917	5,680,327	20,116,102
Profit for the year	_	_	_	492,748	492,748
Other comprehensive income for the year	_	-	(101,044)	-	(101,044)
Total comprehensive income for the year	-	-	(101,044)	492,748	391,704
Issue of shares under share incentive plans	119	149,287	(97,209)	-	52,197
Share-based compensation	_	-	44,846	-	44,846
Share of other capital reserve of associates	_	-	17,481	-	17,481
Dilution of interests in subsidiaries	_	_	(8,521)	_	(8,521)
Subtotal	119	149,287	(43,403)	-	106,003
As at December 31, 2024	31,905	14,266,359	142,470	6,173,075	20,613,809

# 41. COMMITMENTS

The Group had the following contractual commitments at the end of the reporting period:

	2024 USD'000	2023 USD'000
Commitments for building and facility construction	258,061	503,805
Commitments for acquisition of machinery and equipment	6,652,728	10,701,636
Commitments for acquisition of intangible assets	13,118	20,071
Commitments for capital contributions	121,307	171,384
	7,045,214	11,396,896

For the year ended December 31, 2024

## 42. CONTINGENCY EVENTS

#### ARBITRATION OF CONTRACT DISPUTED WITH PDF

On May 7, 2020, SMIC New Technology, a subsidiary of the Company, received an arbitration notice issued by the Hong Kong International Arbitration Center, whereby PDF filed an arbitration request with the Hong Kong International Arbitration Center. PDF disputed the rights and obligations of both parties under a series of agreements it entered into with SMIC New Technology. PDF required SMIC New Technology to pay the relevant fees under the agreements. SMIC New Technology has formally responded to the Hong Kong International Arbitration Center and opined that the fees it owed to PDF had already been fully paid in accordance with the contractual obligations and no additional fee is required. The arbitration is still ongoing.

Management of the Group is of the view that the aforementioned contract dispute is still in the arbitration stage and the result of arbitration is uncertain and cannot be reasonably ascertainable. As of December 31, 2024, the Group did not make provision for the contingent liabilities from the contract dispute.

#### 43. SUBSEQUENT EVENTS

There is no material subsequent event undertaken by the Group after December 31, 2024.

#### 44. APPROVAL OF FINANCIAL STATEMENTS

The financial statements were approved and authorised for issue by the board of directors of the Company on March 27, 2025.

